

LYNX°PRODUCT SPEC BOOK 2024

VELLAL	E CRECIEI	CATIONS
~		

- 6 Shredder RE
- **7** Shredder DS
- 8 Shredder
- 9 Xterrain Brutal
- 10 Xterrain RE 850 E-TEC
- 11 Xterrain RE 900 ACE Turbo R
- 12 Xterrain 600R E-TEC
- 13 Xterrain 600 EFI
- 14 Rave RE
- 15 Rave Enduro
- **16** Rave 120
- 17 Rave 200
- 18 Adventure SC
- **19** Adventure
- 20 Adventure LX
- 21 Commander RE
- 22 Commander Grand Tourer
- 23 Commander Limited
- **24** Commander
- 25 49 Ranger PRO
- 26 49 Ranger ST
- **27** 49 Ranger
- 28 59 Ranger 600 ACE
- **29** 59 Ranger 600 EFI
- **30** 59 Ranger Alpine
- **31** 69 Ranger Alpine
- 32 69 Ranger Limited
- 33 69 Ranger Snow Cruiser
- **34** 69 Ranger
- **35** Models and platforms
- **36** Comparison table

ACCESSORIES

- 41 LinQ accessories
- **42** Accessory bundles
- 44 Storage
- 53 Seats & Accessories
- Wind protectionMirrors
- **61** Bumpers
- **63** Towing
- **65** Skid plates, Protectors & Reinforcement
- **68** Ergonomics
- **70** Rave 120 & 200 Accessories
- **71** 59 Ranger & 69 Ranger Alpine Accessories
- **73** Suspension
- **74** Covers
- **76** Trailing & Covers
- **78** Skis
- **79** Universal
- **81** Cooling
- 82 Electrical
- **86** Parts & Performance
- **87** XPS Lubricants and Care Products
- 88 Tracks and Drive Belts

APPAREL

- **92** Shell layer comparison chart
- **94** Stamina
- 99 Technology guide: Exo Float Assist
- **100** Technology guide: Sympatex
- **101** Technology guide: Primaloft
- **102** Apparel technologies
- Technology guide:Deep Snow apparel comparison
- **104** Quantum
- 108 Squadron
- 112 How to layer right
- 114 Tec Layer
- 117 Lynx x Svala
- 120 Racing
- **122** Active Wear
- **124** Helmets
- 133 M-Forge and Fidlock technologies
- **134** Goggles
- **136** Handwear
- **138** Headwear
- **140** Footwear
- **141** Bags
- **142** Sportswear: Premium Collection
- **143** Sportswear: Signature Collection
- **146** How to measure

For advertising purposes, some scenes depicted in this brochure include professional riders and racers executing maneuvers or performances under ideal and/or controlled conditions. Do not attempt any of these or any other risky maneuvers if they're beyond your level of riding ability, as well as your understanding and respect for the performance of your snowmobile. Always rider responsibly and safely. Always observe applicable local laws and regulations. Always wear the appropriate protective clothing, including a helmet. And remember, if you're going to drink, please don't ride. Because of its one change specifications, prices, designs, features, models or equipment without incurring any obligation. Some models depicted herein may include optional equipment. Prices are based on Manufacturers Association), National Snowmobile Foundation and Tread Lightly! Inc. By being a member of these important snowmobiling associations, we recognize and support their efforts in sharing the responsibility in promoting the growth of our sport. Isofili is a registered trademark of Tames and Threads For Textile. mcFIT is a registered trademark of MOTECH Corporation. PrimaLoft Gold, PrimaLoft Black are registered trademarks of Albany International Corp. Sympatex is a registered trademark of Faytex Corp. Vespel, Teflon HT and Kevlar are trademarks of EL. DuPont de Nemours & Co. Thermolite and Cordura are registered trademarks of INVISTA for durable fabrics. Thermocool is a registered trademark of Faytex Corp. Vespel, Teflon HT and Kevlar are trademarks of EL. DuPont de Nemours & Co. Thermolite and Cordura are registered trademarks of INVISTA for durable fabrics. Thermocool is a registered trademark of Faytex Corp. Vespel, Teflon HT and Kevlar are trademarks of Elevation International Corp. Vespel, Teflon HT and Kevlar are trademarks of Elevation International Corp. Vespel, Teflon HT and Kevlar are trademark of Elevation International Corp. Vespel, Teflon HT and Kevlar are trademarks of Elevation International Corp. Vespel, Teflon

ROTAX® ENGINES

ROTAX 2-STROKE ENGINES

Heart-thumping power, lightweight design, proven reliability – E-TEC direct-injection engine technology delivers the most sought-after attributes in the snowmobile industry.

Our lineup of 2-stroke engines now includes the brand-new 600 EFI (Electronic Fuel Injection) engine. Reliable, affordable and easy to use, it's an entry-level engine that far exceeds what you thought an entry-level engine had to be.

With E-TEC engine lineup you also get:

- Industry-leading fuel economy²
- Excellent oil economy
- · Virtually no smoke or smell
- · Light, linear throttle pull
- Automatic summerization process

850 E-TEC TURBO R

- 180 hp up to 2400 meters1
- World's first factory-built 2-stroke turbo

850 E-TEC

- 165 horsepower¹
- Down to 12.3 L/100 km²

600R E-TEC

- 125 horsepower¹
- Down to 11.3 L/100 km²

600 EFI

- · 85 horsepower1
- Down to 13.3 L/100 km²

E-TEC engines are the best-selling 2-stroke engines in snowmobiling.⁴

ROTAX ACE™ 4-STROKE ENGINES

With the Advanced Combustion Efficiency (ACE) family of engines, BRP engineers optimized the combustion system, reduced mechanical friction, and freed intake and exhaust breathing. The result is the most efficient engines in snowmobiling. Not only are they efficient, they're a pleasure to operate and own. Very little maintenance is required; they run smoothly and produce a nice, solid – yet quiet – sound.

900 ACE TURBO R

- Rotax-designed turbocharger
- 180 horsepower¹
- Cable-activated throttle with reconfigured iTC

900 ACE TURBO - 130 WITH ITC

- 130 horsepower¹
- Down to 12.1 L/100 km³

900 ACE WITH ITC

- 3 cylinders
- 95 horsepower¹
- Down to 10.8 L/100 km³

600 ACE WITH ITC

- 2 cylinders
- 62 horsepower¹
- Down to 8 L/100 km the most fuelefficient in the entire industry³

ACE engines are the best-selling 4-stroke engines in snowmobiling.⁴

INTELLIGENT THROTTLE CONTROL

Standard on the ACE engines, the iTC™ system delivers a whole different snowmobiling experience.

- Driving Modes: A button on the console enables you to select one of three driving modes. Standard mode ensures a smooth start and linear acceleration; Sport enables full performance and quicker acceleration; ECO* limits top speed and acceleration rates for a more relaxed, fuel-conserving ride.
- Finger Throttle (only on 600 ACE and 900 ACE engines without Turbo): The throttle block can be rotate forward for use as a finger throttle, if preferred. Great for changing hand positions on a long ride and for more control through bumps.

⁴ Based on retail sale results as of December 31, 2019.



 $^{1\,0}bserved\ metric\ horsepower\ based\ on\ internal\ dyno\ test\ performed\ in\ optimal\ conditions.$

² Data based on internal engineering trail testing.

³ Data based on internal engineering trail testing in ECO mode.

ENHANCE THE RIDE

A FULLY CONNECTED EXPERIENCE ON EVERY RIDE.

SEAMLESS

PREMIUM INTELLIGENT INTEGRATION

The 10.25" display is the largest in the industry and offers crystal clear viewing from any angle in any light. And does it all in a seamlessly integrated package that fits flawlessly with the sled.

CONNECTED

RAISING THE BAR FOR CONNECTIVITY

Bluetooth pairing with mobile apps such as BRP GO! for navigation has never been faster or easier. WiFi connectivity allows for OTA updates from home rather than taking your sled into the dealer.



BRP GO!

BOOST YOUR RIDING EXPERIENCE


- · Plan your itineraries
- · Ride with turn-by-turn navigation
- · Save your rides and redo past rides
- Monitor your ride statistics

EXPLORE THOUSANDS OF TRAILS AND POINTS OF INTEREST

- · Find and ride to official points of interest
- · Create custom points of interest
- Download your itineraries for offline GPS navigation

SHARE AND RIDE IN GROUPS

- · Invite friends to ride
- Save and share itineraries
- · Locate your friends on the map









ROTAX® ENGINE	600R E-TEC	850 E-TEC	850 E-TEC Turbo R
Engine details	Liquid-cooled, two-stroke, 3-D R.A.V.E.™	Liquid-cooled, two-stroke, 3-D R.A.V.E.™	Liquid-cooled, two-stroke, turbocharged, 3-D R.A.V.E.™
Cylinders	2		
Displacement	599.4 cc	849 cc	
Bore	72.3 mm	82 mm	
Stroke	73 mm	80.4 mm	
Maximum engine speed	8100 RPM	1 7900 RPM	
Carburation	Electronic Electronic Direct Injection wit additional booster injectors		•
Recommended fuel type	Unleaded		
Minimum octane	95		
Fuel tank	37 liters		
Oil tank capacity (2-stroke)	3.4 liters		

COLOUR	Black (spring only)	
DIMENSIONS		
Vehicle overall length*	3060 mm (3700) 3190 mm (3900)	
Vehicle overall width	1120 mm	
Vehicle overall height	1280 mm	
Ski stance	921 mm	
Track nominal width	381 mm	
Track nominal length	3705 mm 3923 mm (64mm) 3912 mm (76mm)	
Track profile height	64 mm PowderMax 76 mm PowderMax X-Ligh (spring only 3900)	

Bright White / Evo Red

POWERTRAIN

Drive clutch type	pDrive with clickers	
Driven clutch type	QRS	
Brake system	Hydraulic brake with braided steel brake line, adjustable brake lever, aluminium master cylinder	

DRY WEIGHT

SUSPENSION

Front suspension	LFS	
Front shock	KYB PRO 36 EA-3 R Kashima	
Rear suspension	PPS²-DS+	
Center shock	KYB 46 Plus Kashima	
Rear shock	KYB PRO 46 HLCR Kashima	

Frame	Radien²	
Skis	Blade DS+	
Seating	Shredder DS, 1-up	
Handlebar	U-type aluminium with hooks, low grab handle	
Riser block height	145 mm	
Starter	Manual with SHOT Electric (spring only on 3700)	

Reverse	RER	
Heated throttle lever	Standard	
Heated grips	Standard	
Gauge	4.5-in. digital display / 10.25-in Color Display (spring only)	
USB power outlet	Yes, in front compartment	
LinQ attachment	2 pairs	

^{*} Vehicle overall length without snowflap.

Evo Red

SHREDDER DS

Steep and deep
+ Mountain / Deep Snow



ROTAX® ENGINE	850 E-TEC	850 E-TEC Turbo R
Engine details	Liquid-cooled, two- stroke, 3-D R.A.V.E.™	Liquid-cooled, two-stroke, turbocharged, 3-D R.A.V.E.™
Cylinders	2	
Displacement	849 cc	
Bore	82 mm	
Stroke	80.4 mm	
Maximum engine speed	7900 RPM	
Carburation	Electronic Direct Injection with additional booster injectors	
Recommended fuel type	Unleaded	
Minimum octane	95	
Fuel tank	37 liters	
Oil tank capacity (2-stroke)	3.4 liters	

Black (spring only)	
3190 mm (3900) 3335 mm (4100)	
1055 mm	
1280 mm	
863 mm	
381 mm	
3912 mm 4178 mm	
76 mm PowderMax X-Light	

POWERTRAIN

Hydraulic brake with braided steel brake line, adjustable brake lever, aluminium master cylinder	

DRY WEIGHT

Dry weight	3900: 207 kg	3900: 216 kg 4100: 218 kg
------------	--------------	------------------------------

SUSPENSION

Front suspension	LFS
Front shock	KYB 36 Plus Kashima
Rear suspension	PPS ² -DS+ (4100 spring only)
Center shock	KYB 36 Plus Kashima
Rear shock	KYB 36 Plus Kashima

Frame	Radien²
Skis	Blade DS+
Seating	Shredder DS, 1-up
Handlebar	U-type aluminium with hooks, low grab handle
Riser block height	120 mm
Starter	Manual with SHOT Electric (spring only on 3900)

Reverse	RER
Heated throttle lever	Standard
Heated grips	Standard
Gauge	4.5-in. digital display / 10.25-in Color Display (spring only)
USB power outlet	Yes, in front compartment
LinQ attachment	2 pairs

^{*} Vehicle overall length without snowflap.

SHREDDER





ROTAX® ENGINE	600R E-TEC	
Engine details	Liquid-cooled, two-stroke, 3-D R.A.V.E.™	
Cylinders	2	
Displacement	599.4 cc	
Bore	72.3 mm	
Stroke	73 mm	
Maximum engine speed	8100 RPM	
Carburation	Electronic Direct Injection	
Recommended fuel type	Unleaded	
Minimum octane	95	
Fuel tank	37 liters	
Oil tank capacity (2-stroke)	3.4 liters	

COLOUR	Evo Red / Black
DIMENSIONS	
Vehicle overall length*	3190 mm
Vehicle overall width	1120 mm
Vehicle overall height	1280 mm
Ski stance	921 mm
Track nominal width	381 mm
Track nominal length	3923 mm
Track profile height	64 mm PowderMax

POWERTRAIN

Drive clutch type	pDrive with clickers	
Driven clutch type	QRS	
Brake system	Hydraulic brake with braided steel brake line, plastic master cylinder	

Dry weight	198 kg	

SUSPENSION

LFS
KYB 36
PPS ² -DS+
KYB 36
KYB 36

Frame	Radien²
Skis	Blade DS+
Seating	Shredder DS, 1-up
Handlebar	U-type aluminium with hooks, low grab handle
Riser block height	145 mm
Starter	Manual Electric (spring only)

Reverse	RER
Heated throttle lever	Standard
Heated grips	Standard
Gauge	4.5-in. digital display
USB power outlet	Yes, in front compartment
LinQ attachment	2 pairs

XTERRAIN BRUTAL



Steep and Deep

- + Mountain / Deep Snow
- + On & Off trail



ROTAX® ENGINE 850 E-TEC **Engine details** Liquid-cooled, two-stroke, 3-D R.A.V.E.™ Cylinders 2 Displacement 849 cc Bore 82 mm Stroke 80.4 mm Maximum engine speed 7900 RPM Carburation Electronic Direct Injection with additional booster injectors Recommended fuel type Unleaded 95 Minimum octane 42 liters Fuel tank Oil tank capacity (2-stroke) 3.4 liters

Platinum Silver Satin /
Evo Red
Black (spring only)

DIMENSIONS

Vehicle overall length*	3230 mm
Vehicle overall width	1200 mm
Vehicle overall height	1230 mm
Ski stance	996 mm
Track nominal width	500 mm
Track nominal length	3923 mm
Track profile height	60 mm PowderMax

POWERTRAIN

pDrive with clickers
QRS
Hydraulic brake with braided steel brake line, plastic master cylinder

DRY WEIGHT

SUSPENSION

Front suspension	LFS+
Front shock	KYB PRO 36 EA-3 R Kashima
Rear suspension	EasyRide +
Center shock	KYB 46 Plus Kashima
Rear shock	KYB 46 Plus Kashima

Frame	Radien-X
Skis	Blade DS+
Seating	Brutal, 1-up
Handlebar	U-type aluminium with hooks, low grab handle
Riser block height	120 mm
Starter	Electric and manual
Reverse	RER
Heated throttle lever	Standard

Heated grips	Standard
Gauge	7.2-in. wide digital display / 7.8-in panorama display (spring only)
Windshield	Low
Visor Plug front / rear	Front
USB power outlet	Yes, in front compartment
Air radiator with fan	Yes
LinQ attachment	Multi-LinQ plate

XTERRAIN RE 850 E-TEC





ROTAX® ENGINE	850 E-TEC
Engine details	Liquid-cooled, two-stroke, 3-D R.A.V.E.™
Cylinders	2
Displacement	849 cc
Bore	82 mm
Stroke	80.4 mm
Maximum engine speed	7900 RPM
Carburation	Electronic Direct Injection with additional booster injectors
Recommended fuel type	Unleaded
Minimum octane	95
Fuel tank	37 liters
Oil tank capacity (2-stroke)	3.4 liters

COLOUR	Evo Red
DIMENSIONS	
Vehicle overall length*	3160 mm
Vehicle overall width	1270 mm
Vehicle overall height	1280 mm
Ski stance	1097 mm
Track nominal width	406 mm 381 mm (spring only)
Track nominal length	3705 mm
Track profile height	51 mm PowderMax 41 mm Ice Cobra studded (spring only)

POWERTRAIN	
Drive clutch type	pDrive with clickers
Driven clutch type	QRS
Brake system	Hydraulic brake with braided steel brake line, plastic master cylinder
DRY WEIGHT	
Dry weight	244 kg

SUSPENSION	
Front suspension	LFS+
Front shock	KYB PRO 46 HLCR Kashima
Rear suspension	PPS ³
Center shock	KYB PRO 46 HLCR Kashima
Rear shock	KYB PRO 46 HLCR Kashima

Frame	Radien²
Skis	Blade XC+
Seating	Sport, 1-up
Handlebar	U-type aluminium with hooks, low grab handle
Riser block height	120 mm
Starter	Electric and manual
Reverse	RER

Heated throttle lever	Standard
Heated grips	Standard
Gauge	7.2-in. wide digital display / 10.25-in Color Display (spring only)
Windshield	Low
Visor Plug front / rear	Front
USB power outlet	Yes, in front compartment
LinQ attachment	2 pairs

Platinum Silver Satin /

XTERRAIN RE 900 ACE TURBO R



+ On & Off Trail

+ Family Fun



ROTAX® ENGINE	900 ACE Turbo R
Engine details	Liquid-cooled, four-stroke D.O.H.C., turbocharged
Cylinders	3
Displacement	899.0 cc
Bore	74 mm
Stroke	69.7 mm
Maximum engine speed	7900 RPM
Carburation	EFI
Recommended fuel type	Unleaded
Minimum octane	95
Fuel tank	37 liters

COLOUR	Evo Red
DIMENSIONS	
Vehicle overall length*	3120 mm
Vehicle overall width	1270 mm
Vehicle overall height	1260 mm
Ski stance	1097 mm
Track nominal width	406 mm 381 mm (spring only)
Track nominal length	3705 mm
Track profile height	51 mm PowderMax 41 mm Ice Cobra studded (spring only)

POWERTRAIN

Drive clutch type	pDrive
Driven clutch type	QRS
Brake system	Hydraulic brake with braided steel brake line, plastic master cylinder
DDY WEIGHT	

260 kg

SUSPENSION	
Front suspension	LFS+
Front shock	KYB PRO 46 HLCR Kashima
Rear suspension	PPS ³
Center shock	KYB PRO 46 HLCR Kashima
Rear shock	KYB PRO 46 HLCR Kashima

FEATURES

Dry weight

Frame	Radien-X
Skis	Blade XC+
Seating	Sport, 1-up
Handlebar	U-type aluminium with hooks, low grab handle
Riser block height	120 mm
Starter	Electric
Reverse	Electromechanical

Heated throttle lever	Standard
Heated grips	Standard
Gauge	7.2-in. wide digital display / 7.8-in panorama display (spring only)
Windshield	Low
Visor Plug front / rear	Front
USB power outlet	Yes, in front compartment
LinQ attachment	2 pairs

 $^{^{\}ast}$ Vehicle overall length without snowflap.

XTERRAIN 600R E-TEC



On & Off Trail

- + Mountain / Deep Snow
- + Family Fun



ROTAX® ENGINE	600R E-TEC
Engine details	Liquid-cooled, two-stroke, 3-D R.A.V.E.™
Cylinders	2
Displacement	599.4 cc
Bore	72.3 mm
Stroke	73 mm
Maximum engine speed	8100 RPM
Carburation	Electronic Direct Injection
Recommended fuel type	Unleaded
Minimum octane	95
Fuel tank	37 liters
Oil tank capacity (2-stroke)	3.4 liters

COLOUR	Evo Red / Black
DIMENSIONS	
Vehicle overall length*	3160 mm
Vehicle overall width	1200 mm
Vehicle overall height	1280 mm
Ski stance	996 mm
Track nominal width	406 mm
Track nominal length	3705 mm
Track profile height	51 mm PowderMax

POWERTRAIN

Drive clutch type	pDrive with clickers
Driven clutch type	QRS
Brake system	Hydraulic brake with braided steel brake line, plastic master cylinder

DRY WEIGHT	
Dry weight	220 kg

SUSPENSION

Front suspension	LFS+
Front shock	KYB 36
Rear suspension	PPS ² -DS+
Center shock	KYB 36
Rear shock	KYB 36

Frame	Radien²
Skis	Blade DS+
Seating	Sport, 1-up
Handlebar	U-type aluminium with hooks, low grab handle
Riser block height	145 mm
Starter	Electric and manual
Reverse	RER

Heated throttle lever	Standard
Heated grips	Standard
Gauge	4.5-in. digital display
Windshield	Low
Visor Plug front / rear	Front
USB power outlet	Yes, in front compartment
LinQ attachment	2 pairs

XTERRAIN 600 EFI



+ Mountain / Deep Snow

+ Family Fun



ROTAX® ENGINE	600 EFI	
Engine details	Liquid-cooled, two-stroke	
Cylinders	2	
Displacement	599.4 cc	
Bore	72.3 mm	
Stroke	73 mm	
Maximum engine speed	7500 RPM	
Carburation	EFI	
Recommended fuel type	Unleaded	
Minimum octane	95	
Fuel tank	37 liters	
Oil tank capacity (2-stroke)	3.4 liters	

COLOUR	Race Orange / Black	
DIMENSIONS		
Vehicle overall length*	3160 mm	
Vehicle overall width	1200 mm	
Vehicle overall height	1250 mm	
Ski stance	996 mm	
Track nominal width	406 mm	
Track nominal length	3705 mm	
Track profile height	51 mm PowderMax	

POWERTRAIN

Drive clutch type	pDrive (600 EFI)	
Driven clutch type	QRS	
Brake system	Hydraulic brake with braided steel brake line, plastic master cylinder	

SUSPENSION
Eront suspension

Front suspension	LFS	
Front shock KYB 36		
Rear suspension	PPS ² -DS+	
Center shock	KYB 36	
Rear shock KYB 36		

DRY WEIGHT

Radien	
Blade DS+	
Sport, 1-up	
U-type aluminium with hooks, low grab handle	
145 mm	
Electric and manual	
RER	

Heated throttle lever	Standard	
Heated grips	Standard	
Gauge	Compact digital display	
Windshield	Low	
Visor Plug front / rear	Front	
USB power outlet	Yes, in front compartment	
LinQ attachment	2 pairs	

 $^{^{\}ast}$ Vehicle overall length without snowflap.

RAVE RE





ROTAX® ENGINE	600R E-TEC	850 E-TEC	
Engine details	Liquid-cooled, two-stroke, 3-D R.A.V.E.™		
Cylinders		2	
Displacement	599.4 cc	849 cc	
Bore	72.3 mm	82 mm	
Stroke	73 mm	80.4 mm	
Maximum engine speed	8100 RPM	7900 RPM	
Carburation	Electronic Direct Injection	Electronic Direct Injection with additional booster injectors	
Recommended fuel type	Unleaded		
Minimum octane	95		
Fuel tank	37 liters		
Oil tank capacity (2-stroke)	3.4 liters		

COLOUR	Platinum Silver Satin / Evo Red
DIMENSIONS	
Vehicle overall length*	3040 mm
Vehicle overall width	1270 mm
Vehicle overall height	1140 mm
Ski stance	1097 mm
Track nominal width	381 mm
Track nominal length	3487 mm
Track profile height	41 mm Cobra 32 mm Ice Ripper XT studded (spring only)

POWERTRAIN

Drive clutch type	pDrive with clickers	
Driven clutch type	QRS	
Brake system	RS brake with 4 piston caliber, adjustable brake lever, aluminium master cylinder	
DRY WEIGHT		

220 kg

228 kg

Front suspension	LFS+	
Front shock	KYB PRO 46 HLCR Kashima	
Rear suspension	PPS ³	
Center shock	KYB PRO 46 HLCR	

Kashima

KYB PRO 46 HLCR Rear shock Kashima

FEATURES

Dry weight

Frame	Radien²
Skis	Blade XC+
Seating	Sport, 1-up
Handlebar	U-type aluminium with hooks
Riser block height	90 mm
Starter	Manual Electric (spring only)
Reverse	RER

Heated throttle lever	Standard
Heated grips	Standard
Gauge	7.2-in. wide digital display / 10.25-in Color Display (spring only)
Windshield	Extra low
USB power outlet	Yes, in front compartment
LinQ attachment	2 pairs

SUSPENSION

RAVE ENDURO





ROTAX® ENGINE	600R E-TEC
Engine details	Liquid-cooled, two-stroke, 3-D R.A.V.E.™
Cylinders	2
Displacement	599.4 cc
Bore	72.3 mm
Stroke	73 mm
Maximum engine speed	8100 RPM
Carburation	Electronic Direct Injection
Recommended fuel type	Unleaded
Minimum octane	95
Fuel tank	37 liters
Oil tank capacity (2-stroke)	3.4 liters

COLOUR	Bright White / Evo Red
DIMENSIONS	
Vehicle overall length*	2920 mm
Vehicle overall width	1270 mm
Vehicle overall height	1140 mm
Ski stance	1097 mm
Track nominal width	381 mm
Track nominal length	3269 mm
Track profile height	41 mm Cobra

POWERTRAIN

Drive clutch type	pDrive with clickers
Driven clutch type	QRS
Brake system	RS brake with 4 piston caliber, adjustable brake lever, aluminium master cylinder
DRY WEIGHT	

219 kg

Front suspension	LFS+
Front shock	KYB PRO 46 HLCR Kashima
Poar suspension	DDC3

SUSPENSION

Rear suspensionPPS³Center shockKYB PRO 46 HLCR KashimaRear shockKYB PRO 46 HLCR Kashima

FEATURES

Dry weight

Frame	Radien²
Skis	Blade XC+
Seating	Sport, 1-up
Handlebar	U-type aluminium with hooks
Riser block height	90 mm
Starter	Manual
Reverse	RER

Heated throttle lever	Standard
Heated grips	Standard
Gauge	7.2-in. wide digital display
Windshield	Extra low
USB power outlet	Yes, in front compartment
LinQ attachment	1 pair

 $^{^{\}ast}$ Vehicle overall length without snowflap.

RAVE 120





ROTAX® ENGINE	120
Engine details	Air-cooled, four-stroke
Cylinders	1
Displacement	123 cc
Bore	56 mm
Stroke	50 mm
Carburation	Carburetor
Recommended fuel type	Unleaded
Minimum octane	95
Fuel tank	1,9 liters
Oil tank capacity (2-stroke)	0.55 liters

Viper Red
1854 mm
914 mm
864 mm
775 mm adjustable
254 mm
1700 mm
19 mm Cobra

POWERTRAIN

Drive clutch type	CVT system
Driven clutch type	Centrifugal
Brake system	Adjustable band

Front suspension	A-Arm	
Front shock	Hydraulic twin-tube	
Rear suspension	Slide rail, adjustable torsion spring	
Rear shock	Hydraulic twin-tube	

DRY WEIGHT

Frame	Youth	
Starter	Manual	
Heated throttle lever	Standard	
Heated grips	Standard	
Windshield	Low	

^{*} Vehicle overall length without snowflap.

RAVE 200





ROTAX® ENGINE	200	
Engine details	Air-cooled, four-stroke	
Cylinders	1	
Displacement	192 cc	
Bore	70 mm	
Stroke	50 mm	
Carburation	Carburetor	
Recommended fuel type	Unleaded	
Minimum octane	95	
Fuel tank	8,3 liters	
Oil tank capacity (2-stroke)	0.55 liters	

COLOUR	Viper Red
DIMENSIONS	
Vehicle overall length*	2134 mm
Vehicle overall width	914 mm
Vehicle overall height	864 mm
Ski stance	775 mm adjustable
Track nominal width	254 mm
Track nominal length	2360 mm
Track profile height	25 mm Cobra

POWERTRAIN

Drive clutch type	CVT system	
Driven clutch type	Centrifugal	
Brake system	Hydraulic	

	SU	ISP	EN	SI	ON
--	----	-----	----	----	----

Front suspension	A-Arm	
Front shock	Hydraulic twin-tube	
Rear suspension	Slide rail, adjustable torsion spring	
Rear shock	Hydraulic twin-tube	

DRY WEIGHT

Dry weight	98 ka
z., weight	SS NS

Youth	
Electric	
Standard	
Standard	
Low	

^{*} Vehicle overall length without snowflap.

ADVENTURE SC





ROTAX® ENGINE	900 ACE	900 ACE Turbo
Engine details	Liquid-cooled, four- stroke D.O.H.C.	Liquid-cooled, four- stroke D.O.H.C., turbocharged
Cylinders	3	
Displacement	899.0 cc	
Bore	74 mm	
Stroke	69.7 mm	
Maximum engine speed	7250 RPM 7750 RPM	
Carburation	EFI	
Recommended fuel type	Unleaded	
Minimum octane	95	
Fuel tank	37 liters	

Viper Red / Black	
3250 mm	
1280 mm	
1280 mm	
1097 mm	
381 mm	
3705 mm	
41 mm Cobra	

POWERTRAIN

pDrive
QRS
Hydraulic brake with braided steel brake line, plastic master cylinder

SUSPENSION Front suspension

Front suspension	LFS+
Front shock	KYB 36 Plus
Rear suspension	PPS ³
Center shock	KYB 36 Plus
Rear shock	KYB 46 Plus Kashima

DRY WEIGHT

Dry weight	245 kg	250 kg
Dry Weight	243 kg	230 kg

Frame	Radien-X
Skis	Blade DS+
Seating	Sport, 1-up
Handlebar	Straight steel with hooks
Riser block height	120 mm
Starter	Electric
Reverse	Mechanical
Heated throttle lever	Standard
Heated grips	Standard

Gauge	7.2-in. wide digital display / 7.8-in panorama display (spring only on Turbo)
Mirrors	
Windshield	Medium with side deflectors
Hitch	Standard
Visor Plug front / rear	Front
USB power outlet	Yes, in front compartment
Air radiator with fan	Yes
LinQ attachment	2 pairs

 $^{^{\}ast}$ Vehicle overall length without snowflap.

ADVENTURE





ROTAX® ENGINE	600 ACE
Engine details	Liquid-cooled, four-stroke D.O.H.C.
Cylinders	2
Displacement	600 cc
Bore	74 mm
Stroke	69.7 mm
Maximum engine speed	7250 RPM
Carburation	EFI
Recommended fuel type	Unleaded
Minimum octane	95
Fuel tank	37 liters

Viper Red / Black
3160 mm
1280 mm
1280 mm
1097 mm
381 mm
3705 mm
41 mm Cobra

POWERTRAIN

Drive clutch type	eDrive II
Driven clutch type	QRS
Brake system	Hydraulic brake with braided steel brake line, plastic master cylinder

Front suspension	LFS+
Front shock	KYB 36
Rear suspension	PPS ³
Center shock	KYB 36
Rear shock	KYB 36

DRY WEIGHT

Dry weight	227 kg
Dry weight	227 kg

FEATURES

Frame	Radien-X
Skis	Blade DS+
Seating	Sport, 1-up
Handlebar	Straight steel with hooks
Riser block height	120 mm
Starter	Electric
Reverse	Mechanical

Heated throttle lever	Standard
Heated grips	Standard
Gauge	4.5-in. digital display
Windshield	Medium with side deflectors
Visor Plug front / rear	Front
USB power outlet	Yes, in front compartment
LinQ attachment	2 pairs

SUSPENSION

ADVENTURE LX





ROTAX® ENGINE	600 ACE
Engine details	Liquid-cooled, four-stroke D.O.H.C.
Cylinders	2
Displacement	600 cc
Bore	74 mm
Stroke	69.7 mm
Maximum engine speed	7250 RPM
Carburation	EFI
Recommended fuel type	Unleaded
Minimum octane	95
Fuel tank	37 liters

COLOUR	Viper Red / Black
DIMENSIONS	
Vehicle overall length*	3060 mm
Vehicle overall width	1280 mm
Vehicle overall height	1470 mm
Ski stance	1097 mm
Track nominal width	381 mm
Track nominal length	3487 mm
Track profile height	32 mm Ripsaw

POWERTRAIN	
Drive clutch type	eDrive II
Driven clutch type	QRS
Brake system	Hydraulic brake with braided steel brake line, plastic master cylinder
DRY WEIGHT	
Dry weight	240 kg

SUSPENSION	
Front suspension	LFS+
Front shock	KYB 36
Rear suspension	PPS ³
Center shock	KYB 36
Rear shock	KYB 36

Frame	Radien-X
Skis	Blade DS+
Seating	2-up
Handlebar	Steel with hooks
Riser block height	120 mm
Starter	Electric
Reverse	Mechanical
Heated throttle lever	Standard

Heated grips	Standard
Gauge	4.5-in. digital display
Windshield	Extra high with side deflectors
Visor Plug front / rear	Front
USB power outlet	Yes, in front compartment
Air radiator with fan	Yes
LinQ attachment	1 pair

COMMANDER RE



On & Off Trail

- + Mountain / Deep Snow
- + Utility
- + Family Fun



ROTAX® ENGINE	900 ACE Turbo R
Engine details	Liquid-cooled, four-stroke D.O.H.C., turbocharged
Cylinders	3
Displacement	899.0 cc
Bore	74 mm
Stroke	69.7 mm
Maximum engine speed	7900 RPM
Carburation	EFI
Recommended fuel type	Unleaded
Minimum octane	95
Fuel tank	42 liters

COLOUR	Scandie Blue/Black
DIMENSIONS	
Vehicle overall length*	3230 mm
Vehicle overall width	1200 mm
Vehicle overall height	1250 mm
Ski stance	996 mm
Track nominal width	500 mm
Track nominal length	3923 mm
Track profile height	44 mm PowderMax
	0020

POWERTRAIN	
Gearbox	2F/N/R with push-button reverse
Drive clutch type	pDrive
Driven clutch type	QRS
Brake system	Hydraulic brake with braided steel brake line plastic master cylinder
DRY WEIGHT	
Dry weight	295 kg

SUSPENSION	
Front suspension	LFS+ with bended lower A-Arms
Front shock	KYB PRO 36 EA-3 R Kashima
Rear suspension	EasyRide +
Center shock	KYB 46 Plus Kashima
Rear shock	KYB PRO 46 EA-3 R Kashima

Frame	Radien-X
Skis	Blade DS+
Seating	Modular, 1-up heated
Handlebar	U-type steel with hooks, low grab handle
Riser block height	145 mm
Starter	Electric
Reverse	Electromechanical
Heated throttle lever	Standard

Heated grips	Standard
Gauge	7.2-in. wide digital display
Hitch	Low
Visor Plug front / rear	Standard
USB power outlet	Front
Air radiator with fan	Front
LinQ attachment	Yes

 $^{^{}st}$ Vehicle overall length without snowflap.

COMMANDER GRAND TOURER



Family Fun

- + On & Off Trail
- + Utility
- + Mountain / Deep Snow



ROTAX® ENGINE	900 ACE Turbo	900 ACE Turbo R
Engine details	Liquid-cooled, four-strol	ke D.O.H.C., turbocharged
Cylinders	3	
Displacement	899.0 cc	
Bore	74 mm	
Stroke	69.7 mm	
Maximum engine speed	7750 RPM	7900 RPM
Carburation	EFI	
Recommended fuel type	Unleaded	
Minimum octane	95	
Fuel tank	42 liters	

COLOUR	Noble Bronze / Black	
DIMENSIONS		
Vehicle overall length*	3230 mm	
Vehicle overall width	1280 mm	
Vehicle overall height	1470 mm	
Ski stance	1080 mm	
Track nominal width	500 mm	
Track nominal length	3923 mm	
Track profile height	44 mm PowderMax	

POWERTRAIN

Gearbox	2F/N/R with push-button reverse
Drive clutch type	pDrive
Driven clutch type	QRS
Brake system	Hydraulic brake with braided steel brake line, plastic master cylinder
••	Hydraulic brake with braided steel brake line

SUSPENSION

Front suspension	LFS+	
Front shock	KYB 36 Plus R	
Rear suspension	EasyRide with adjustment	
Center shock	KYB 46 Plus Kashima	
Rear shock	KYB 46 Plus Kashima	

DRY WEIGHT

Dry weight	304 kg	306 kg

Frame	Radien-X	
Skis	Blade DS+	
Seating	Luxury Modular 1+1 with heating	
Handlebar	Steel with hooks	
Riser block height	Adjustable 125-165 mm	
Starter	Electric	
Reverse	Electromechanical	
Heated throttle lever	Standard	
Heated grips	Standard	

Gauge	7.2-in. wide digital display / 7.8-in panorama display (spring only)	
Mirrors	Standard	
Windshield	Extra high with side deflectors	
Hitch	Standard	
Visor Plug front / rear	Front/Rear	
USB power outlet	Front	
Air radiator with fan	Yes	
LinQ attachment	Multi-LinQ plate	

 $^{^{\}ast}$ Vehicle overall length without snowflap.

COMMANDER LIMITED



+ Utility

+ Mountain / Deep Snow

+ Family Fun



ROTAX® ENGINE	900 ACE	900 ACE Turbo
Engine details	Liquid-cooled, four- stroke D.O.H.C.	Liquid-cooled, four-stroke D.O.H.C., turbocharged
Cylinders	3	
Displacement	899.0 cc	
Bore	74 mm	
Stroke	69.7 mm	
Maximum engine speed	7250 RPM	7750 RPM
Carburation	EFI	
Recommended fuel type	Unleaded	
Minimum octane	95	
Fuel tank	42 liters	

Scandie Blue/Black	
ax	
1	

POWERTRAIN		
Gearbox	2F/N/R with push-button reverse	
Drive clutch type	pDrive with slider shoes (900 ACE) pDrive (900 ACE Turbo)	
Driven clutch type	QRS	
Brake system	Hydraulic brake with braided steel brake line plastic master cylinder	
DRY WEIGHT		
Dry weight	297 kg	308 kg

SUSPENSION		
Front suspension	LFS+ with bended lower A-Arms	
Front shock	KYB 36	
Rear suspension	EasyRide with adjustment	
Center shock	KYB 36	
Rear shock	KYB 36	

Frame	Radien-X	
Skis	Blade DS+	
Seating	Modular, 1+1	
Handlebar	U-type steel with hooks, low grab handle	
Riser block height	145 mm	
Starter	Electric	
Reverse	Electromechanical	

Heated throttle lever	Standard	
Heated grips	Standard	
Gauge	7.2-in. wide digital display	
Windshield	Extra high with side deflectors	
Hitch	Standard	
Visor Plug front / rear	Front	
USB power outlet	Front	
Air radiator with fan	Yes	
LinQ attachment	Multi-LinQ plate	

COMMANDER



On & Off Trai

- + Utility
- + Mountain / Deep Snow
- + Family Fun



Dry weight

600R E-TEC	900 ACE	Turbo
Liquid-cooled, two-stroke, 3-D R.A.V.E.™	Liquid-cooled, four-stroke D.O.H.C.	Liquid-cooled, four-stroke D.O.H.C., turbo- charged
2		3
599.4 cc	899	.0 сс
72.3 mm	74	mm
73 mm	69.7	7 mm
8100 RPM	7250 RPM	7750 RPM
Electronic Direct Injection	E	FI
Unleaded	Unle	aded
95	9	95
42 liters	42	iters
3.4 liters		
	Liquid-cooled, two-stroke, 3-D R.A.V.E.™ 2 599.4 cc 72.3 mm 73 mm 8100 RPM Electronic Direct Injection Unleaded 95 42 liters	Liquid-cooled, two-stroke, 3-D R.A.V.E.™ four-stroke D.O.H.C. 2 599.4 cc 899 72.3 mm 74 73 mm 69.7 8100 RPM 7250 RPM Electronic Direct Injection Unleaded Unleaded 95 42 liters 42 liters

COLOUR	Scandie Blue/Black	
DIMENSIONS		
Vehicle overall length*	3240 mm	
Vehicle overall width	1200 mm	
Vehicle overall height	1500 mm	
Ski stance	996 mm	
Track nominal width	500 mm	
Track nominal length	3923 mm	
Track profile height	44 mm PowderMax	

265 kg (600R E-TEC) 277 kg (900 ACE)

289 kg (900 ACE Turbo)

POWERTRAIN	
Gearbox	2F/N/R with push-button reverse
Drive clutch type	pDrive with clickers (600R E-TEC) pDrive with slider shoes (900 ACE) pDrive (900 ACE Turbo)
Driven clutch type	QRS
Brake system	Hydraulic brake with braided steel brake line, plastic master cylinder

SUSPENSION		
Front suspension	LFS+ with bended lower A-Arms	
Front shock	KYB 36	
Rear suspension	EasyRide with adjustment	
Center shock	KYB 36	
Rear shock	KYB 36	

Frame	Radien-X
Skis	Blade DS+
Seating	Modular, 1-up
Handlebar	U-type steel with hooks, low grab handle
Riser block height	145 mm
Starter	Electric
Reverse	RER (600R E-TEC) Electromechanical (ACE)

Heated throttle lever	Standard	
Heated grips	Standard	
Gauge	4.5-in. digital display	
Windshield	Extra high with side deflectors	
Hitch	Standard	
Visor Plug front / rear	Front	
USB power outlet	Front	
Air radiator with fan	Yes	
LinQ attachment	Multi-LinQ plate	

49 RANGER PRO



Mountain / Deep Snow

- + Steep and deep
- + On & Off Trail
- + Utility



ROTAX® ENGINE	600R E-TEC	850 E-TEC	
Engine details	Liquid-cooled, two-stroke, 3-D R.A.V.E.™	Liquid-cooled, two-stroke, 3-D R.A.V.E.™	
Cylinders		2	
Displacement	599.4 cc	849 cc	
Bore	72.3 mm	82 mm	
Stroke	73 mm	80.4 mm	
Maximum engine speed	8100 RPM	7900 RPM	
Carburation	Electronic Direct Injection	Electronic Direct Injection with additional booster injectors	
Recommended fuel type	Unleaded		
Minimum octane	95		
Fuel tank	37 liters		
Oil tank capacity (2-stroke)	3.4	liters	

COLOUR	Orange/Full Moon Silver/Black	
DIMENSIONS		
Vehicle overall length*	3385 mm	
Vehicle overall width	1120 mm	
Vehicle overall height	1320 mm	
Ski stance	921 mm	
Track nominal width	406 mm	
Track nominal length	3923 mm	
Track profile height	64 mm PowderMax	

POWERTRAIN		
Drive clutch type	pDrive wi	th clickers
Driven clutch type	Q	RS
Brake system	-	raided steel brake line, ter cylinder
DRY WEIGHT		
Dry weight	240 kg	249 kg

SUSPENSION		
Front suspension	LFS with bended lower A-Arms	
Front shock	KYB 36	
Rear suspension	PPS ² -DS+	
Center shock	KYB 36	
Rear shock	KYB 36	

Frame	Radien²	
Skis	Blade DS+	
Seating	Sport, 1-up	
Handlebar	U-type steel with hooks, low grab handle	
Riser block height	145 mm	
Starter	Electric and manual	
Reverse	RER	
Heated throttle lever	Standard	

Heated grips	Standard	
Gauge	7.2-in. wide digital display	
Windshield	Medium with side deflectors	
Hitch	Standard	
Visor Plug front / rear	Front	
USB power outlet	Yes, in front compartment	
Air radiator with fan	Yes	
LinQ attachment	Multi-LinQ plate	

 $^{^{\}ast}$ Vehicle overall length without snowflap.

49 RANGER ST



Mountain / Deep Snow

- + On & Off Trail
- + Utility
- + Family Fun
- + Trail



ROTAX® ENGINE	900 ACE	900 ACE Turbo
Engine details	Liquid-cooled, four-stroke D.O.H.C.	Liquid-cooled, four-stroke D.O.H.C., turbocharged
Cylinders	3	
Displacement	899.0 cc	
Bore	74 mm	
Stroke	69.7 mm	
Maximum engine speed	7250 RPM	7750 RPM
Carburation	EFI	
Recommended fuel type	Unleaded	
Minimum octane	95	
Fuel tank	37 liters	

Noble Bronze / Black	
3290 mm	
1280 mm	
1470 mm	
1097 mm	
406 mm	
3923 mm	
51 mm PowderMax	

POWERTRAIN

pDrive with slider shoes (900 ACE) pDrive (900 ACE Turbo)
QRS
Hydraulic brake with braided steel brake line, plastic master cylinder

DRY WEIGHT

Dry weight	262 kg	274 kg
,	_0_ Ng	_,

SUSPENSION

Front suspension	LFS+	
Front shock	KYB 36	
Rear suspension	EasyRide with adjustment	
Center shock	KYB 36	
Rear shock	KYB 36	

Frame	Radien-X	
Skis	Blade DS+	
Seating	2-up	
Handlebar	U-type steel with hooks, low grab handle	
Riser block height	145 mm	
Starter	Electric	
Reverse	Mechanical	
Heated throttle lever	Standard	

Heated grips	Standard	
Gauge	7.2-in. wide digital display	
Mirrors	Standard	
Windshield	Extra high with side deflectors	
Hitch	Standard	
Visor Plug front / rear	Front	
USB power outlet	Yes, in front compartment	
Air radiator with fan	Yes	
LinQ attachment	Multi-LinQ plate	

49 RANGER



Mountain / Deep Snow

- + On & Off Trail
- + Utility



600 ACE
Liquid-cooled, four-stroke D.O.H.C.
2
600 cc
74 mm
69.7 mm
7250 RPM
EFI
Unleaded
95
37 liters

COLOUR	Silver/Black	
DIMENSIONS		
Vehicle overall length*	3290 mm	
Vehicle overall width	1200 mm	
Vehicle overall height	1540 mm	
Ski stance	996 mm	
Track nominal width	406 mm	
Track nominal length	3923 mm	
Track profile height	38 mm DSG	

POWERTRAIN Drive clutch type

Drive clutch type	eDrive II
Driven clutch type	QRS
Brake system	Hydraulic brake with braided steel brake line, plastic master cylinder

DRY WEIGHT

Dry weight	246 kg
------------	--------

SUSPENSION

LFS+ with bended lower A-Arms
KYB 36
EasyRide
KYB 36
KYB 36

Frame	Radien-X
Skis	Blade DS+
Seating	2-up light
Handlebar	U-type steel with hooks, low grab handle
Riser block height	145 mm
Starter	Electric
Reverse	Mechanical
Heated throttle lever	Standard

Heated grips	Standard
Gauge	4.5-in. digital display
Windshield	Extra high with side deflectors
Hitch	Standard
Visor Plug front / rear	Front
USB power outlet	Yes, in front compartment
Air radiator with fan	Yes
LinQ attachment	Multi-LinQ plate

 $^{^{\}ast}$ Vehicle overall length without snowflap.

59 RANGER 600 ACE



On & Off Trail

- + Mountain / Deep Snow
- + Recreation Utility
- + Family Fun



ROTAX® ENGINE	600 ACE
Engine details	Liquid-cooled, four-stroke D.O.H.C.
Cylinders	2
Displacement	600 cc
Bore	74 mm
Stroke	69.7 mm
Maximum engine speed	7250 RPM
Carburation	EFI
Recommended fuel type	Unleaded
Minimum octane	95
Fuel tank	42 liters

COLOUR	Viper Red / Black
DIMENSIONS	
Vehicle overall length*	3240 mm
Vehicle overall width	1200 mm
Vehicle overall height	1500 mm
Ski stance	996 mm
Track nominal width	500 mm
Track nominal length	3923 mm
Track profile height	44 mm

POWERTRAIN

Gearbox	2F/N/R with push-button reverse
Drive clutch type	eDrive II
Driven clutch type	QRS
Brake system	Hydraulic brake with braided steel brake line, plastic master cylinder

Front suspension	LFS+
Front shock	KYB 36
Rear suspension	EasyRide with adjustment
Center shock	KYB 36
Rear shock	KYB 36

SUSPENSION

DRY WEIGHT

Dry weight	263 kg

Frame	Radien-X
Skis	Blade DS+
Seating	Modular, 1-up
Handlebar	U-type steel with hooks, low grab handle
Riser block height	145 mm
Starter	Electric
Reverse	Electromechanical
Heated throttle lever	Standard

Heated grips	Standard
Gauge	4.5-in. digital display
Windshield	Extra high with side deflectors
Hitch	Standard
Visor Plug front / rear	Front
USB power outlet	Front
Air radiator with fan	Yes
LinQ attachment	Multi-LinQ plate

^{*} Vehicle overall length without snowflap.

59 RANGER 600 EFI



On & Off Trai

- + Mountain / Deep Snow
- + Utility
- + Family Fun



ROTAX® ENGINE	600 EFI
Engine details	Liquid-cooled, two-stroke
Cylinders	2
Displacement	599.4 cc
Bore	72.3 mm
Stroke	73 mm
Maximum engine speed	7500 RPM
Carburation	EFI
Recommended fuel type	Unleaded
Minimum octane	95
Fuel tank	42 liters
Oil tank capacity (2-stroke)	3.4 liters

COLOUR	Viper Red / Black
DIMENSIONS	
Vehicle overall length*	3240 mm
Vehicle overall width	1200 mm
Vehicle overall height	1500 mm
Ski stance	996 mm
Track nominal width	500 mm
Track nominal length	3923 mm
Track profile height	38 mm

POWERTRAIN

Drive clutch type	pDrive
Driven clutch type	QRS
Brake system	Hydraulic brake with braided steel brake line, plastic master cylinder

Front suspension	LFS+
Front shock	Motion Control
Rear suspension	EasyRide
Center shock	KYB 36
Rear shock	KYB 36

DRY WEIGHT

Dry weight	241 kg
	•

FEATURES

Frame	Radien-X
Skis	Blade DS+
Seating	Modular, 1-up
Handlebar	U-type steel with hooks
Riser block height	145 mm
Starter	Electric and manual

Reverse	RER
Heated throttle lever	Standard
Heated grips	Standard
Gauge	Compact digital display
Windshield	Extra high with side deflectors
Air radiator with fan	Yes
LinQ attachment	Multi-LinQ plate

SUSPENSION

 $^{^{\}ast}$ Vehicle overall length without snowflap.

59 RANGER ALPINE



Heavy Duty Work

- + Utility
- + On & Off Trail
- + Mountain / Deep Snow



ROTAX® ENGINE	900 ACE
Engine details	Liquid-cooled, four-stroke D.O.H.C.
Cylinders	3
Displacement	899.0 cc
Bore	74 mm
Stroke	69.7 mm
Maximum engine speed	7250 RPM
Carburation	EFI
Recommended fuel type	Unleaded
Minimum octane	95
Fuel tank	42 liters

COLOUR	White/Orange/Black
DIMENSIONS	
Vehicle overall length*	3240 mm
Vehicle overall width	1280 mm
Vehicle overall height	1470 mm
Ski stance	1080 mm
Track nominal width	500 mm
Track nominal length	3923 mm
Track profile height	38 mm Cobra (studded)

POWERTRAIN

Gearbox	2F/N/R with push-button reverse
Drive clutch type	pDrive with slider shoes
Driven clutch type	QRS
Brake system	Hydraulic brake with braided steel brake line, plastic master cylinder

SUSPENSION

Front suspension	LFS
Front shock	KYB 36
Rear suspension	EasyRide with adjustment & extension lock
Center shock	KYB 36
Rear shock	KYB 36

DRY WEIGHT

Dry weight 291 kg

Frame	Radien-X
Skis	Blade DS+
Seating	Modular, 1-up heated
Handlebar	U-type steel with hooks, low grab handle
Riser block height	145 mm
Starter	Electric
Reverse	Electromechanical

Heated throttle lever	Standard
Heated grips	Standard
Gauge	7.2-in. wide digital display
Windshield	Extra high with side deflectors
Hitch	Standard
Visor Plug front / rear	Front
USB power outlet	Front
Air radiator with fan	Yes

69 RANGER ALPINE



Heavy Duty Work

- + Utility
- + Mountain / Deep Snow
- + On & Off Trail



ROTAX® ENGINE	900 ACE Turbo
Engine details	Liquid-cooled, four-stroke D.O.H.C., turbocharged
Cylinders	3
Displacement	899.0 cc
Bore	74 mm
Stroke	69.7 mm
Maximum engine speed	7750 RPM
Carburation	EFI
Recommended fuel type	Unleaded
Minimum octane	95
Fuel tank	42 liters

COLOUR	White/Orange/Black
DIMENSIONS	
Vehicle overall length*	3240 mm
Vehicle overall width	1280 mm
Vehicle overall height	1470 mm
Ski stance	1080 mm
Track nominal width	600 mm
Track nominal length	3968 mm
Track profile height	38 mm Ice Cobra silent (studded)

POWERTRAIN

Gearbox	2F/N/R with push-button reverse
Drive clutch type	pDrive
Driven clutch type	QRS
Brake system	RS brake with 4 piston caliber, plastic master cylinder

SUSPENSION	
Front suspension	LFS
Front shock	KYB 36
Rear suspension	EasyRide Alpine
Center shock	KYB 36
Rear shock	2 x KYB 36

DRY WEIGHT

316 kg **Dry weight**

Frame	Radien-X
Skis	Blade DS+
Seating	Modular, 1-up heated
Handlebar	U-type steel with hooks, low grab handle
Riser block height	145 mm
Starter	Electric
Reverse	Electromechanical
Heated throttle lever	Standard

7.2-in. wide digital display
· · · · · · · · · · · · · · · · · · ·
Standard
Extra high with side deflectors
Standard
Front
Yes, in front compartment
Yes

 $^{^{\}ast}$ Vehicle overall length without snowflap.

69 RANGER LIMITED



Heavy Duty Work

- + Utility
- + Mountain / Deep Snow
- + On & Off Trail



ROTAX® ENGINE	900 ACE Turbo
Engine details	Liquid-cooled, four-stroke D.O.H.C., turbocharged
Cylinders	3
Displacement	899.0 cc
Bore	74 mm
Stroke	69.7 mm
Maximum engine speed	7750 RPM
Carburation	EFI
Recommended fuel type	Unleaded
Minimum octane	95
Fuel tank	42 liters

White/Orange/Black
3240 mm
1200 mm
1500 mm
996 mm
600 mm
3923 mm
38 mm

POWERTRAIN

Gearbox	2F/N/R with push-button reverse
Drive clutch type	pDrive
Driven clutch type	QRS
Brake system	Hydraulic brake with braided steel brake line, plastic master cylinder

DRY WEIGHT

Dry weight	323 kg

SUSPENSION

Front suspension	LFS+ with bended lower A-Arms
Front shock	KYB 36
Rear suspension	EasyRide with adjustment
Center shock	KYB 36
Rear shock	KYB 36

Frame	Radien-X
Skis	Blade DS+
Seating	Modular, 1+1
Handlebar	U-type steel with hooks, low grab handle
Riser block height	145 mm
Starter	Electric
Reverse	Electromechanical
Heated throttle lever	Standard

Heated grips	Standard
Gauge	7.2-in. wide digital display
Windshield	Extra high with side deflectors
Hitch	Standard
Visor Plug front / rear	Front
USB power outlet	Front
Air radiator with fan	Yes
LinQ attachment	Multi-LinQ plate

 $^{^{\}ast}$ Vehicle overall length without snowflap.

69 RANGER SNOW CRUISER



- + Family Fun
- + Utility
- + Heavy Duty Work
- + Mountain / Deep Snow
- + Trail



ROTAX® ENGINE	900 ACE Turbo R
Engine details	Liquid-cooled, four-stroke D.O.H.C., turbocharged
Cylinders	3
Displacement	899.0 cc
Bore	74 mm
Stroke	69.7 mm
Maximum engine speed	7900 RPM
Carburation	EFI
Recommended fuel type	Unleaded
Minimum octane	95
Fuel tank	42 liters

Noble Bronze / Black
3250 mm
1280 mm
1470 mm
1097 mm
600 mm
3923 mm
38 mm

POWERTRAIN

Gearbox	2F/N/R with push-button reverse
Drive clutch type	pDrive
Driven clutch type	QRS
Brake system	Hydraulic brake with braided steel brake line, plastic master cylinder

SUSPENSION

Front suspension	LFS+
Front shock	KYB 36 Plus R
Rear suspension	EasyRide with adjustment
Center shock	KYB 46 Plus Kashima
Rear shock	KYB 46 Plus Kashima

DRY WEIGHT

313 kg Dry weight

Frame	Radien-X
Skis	Blade DS+
Seating	Luxury Modular 1+1 with heating
Handlebar	U-type steel with hooks, low grab handle
Riser block height	Adjustable 125-165 mm
Starter	Electric
Reverse	Electromechanical
Heated throttle lever	Standard

Heated grips	Standard
Gauge	7.2-in. wide digital display
Mirrors	Standard
Windshield	Extra high with side deflectors
Hitch	Standard
Visor Plug front / rear	Front/Rear
USB power outlet	Front
Air radiator with fan	Yes
LinQ attachment	Multi-LinQ plate

 $^{^{}st}$ Vehicle overall length without snowflap.

69 RANGER



Heavy Duty Work + Utility

- + Mountain / Deep Snow
- + On & Off Trail



ROTAX® ENGINE	900 ACE
Engine details	Liquid-cooled, four-stroke D.O.H.C.
Cylinders	3
Displacement	899.0 cc
Bore	74 mm
Stroke	69.7 mm
Maximum engine speed	7250 RPM
Carburation	EFI
Recommended fuel type	Unleaded
Minimum octane	95
Fuel tank	42 liters

White/Orange/Black
3240 mm
1200 mm
1500 mm
996 mm
600 mm
3923 mm
38 mm

POWERTRAIN	
Gearbox	2F/N/R with push-button reverse
Drive clutch type	pDrive with slider shoes
Driven clutch type	QRS
Brake system	Hydraulic brake with braided steel brake line, plastic master cylinder
DRY WEIGHT	
Dry weight	289 kg

LES+
with bended lower A-Arms
KYB 36
EasyRide with adjustment
KYB 36
KYB 36

Frame	Radien-X
Skis	Blade DS+
Seating	Modular, 1-up heated
Handlebar	U-type steel with hooks, low grab handle
Riser block height	145 mm
Starter	Electric
Reverse	Electromechanical
Heated throttle lever	Standard

Heated grips	Standard
Gauge	4.5-in. digital display
Mirrors	Standard
Windshield	Extra high with side deflectors
Hitch	Standard
Visor Plug front / rear	Front
USB power outlet	Front
Air radiator with fan	Yes
LinQ attachment	Multi-LinQ plate

MODELS & PLATFORMS

2024

Radien²

Xterrain RE 3700 850 E-TEC

Xterrain 3700 600R E-TEC

Shredder RE 3700 600R E-TEC

Shredder RE 3700 850 E-TEC

Shredder RE 3700 850 E-TEC Turbo R

Shredder RE 3900 850 E-TEC

Shredder RE 3900 850 E-TEC Turbo R

Shredder 3900 600R E-TEC

Shredder DS 3900 850 E-TEC

Shredder DS 3900 850 E-TEC Turbo R

Shredder DS 4100 850 E-TEC Turbo R

Rave RE 850 E-TEC

Rave RE 600R E-TEC

Rave Enduro 600R E-TEC

49 Ranger PRO 600R E-TEC

49 Ranger PRO 850 E-TEC

Radien

Xterrain 3700 600 EFI

Radien-X (400 mm)

Xterrain RE 3700 900 ACE Turbo R

Adventure 600 ACE

Adventure SC 900 ACE

Adventure SC 900 ACE Turbo

Adventure LX 600 ACE

49 Ranger 600 ACE

49 Ranger ST 900 ACE

49 Ranger ST 900 ACE Turbo

Radien-X (500 mm)

Xterrain Brutal 3900 850 E-TEC

Commander RE 900 ACE Turbo R

Commander 600R E-TEC

Commander 900 ACE

Commander 900 ACE Turbo

Commander Limited 900 ACE

Commander Limited 900 ACE Turbo

Commander Grand Tourer 900 ACE Turbo

Commander Grand Tourer 900 ACE Turbo R

59 Ranger 600 ACE 600 ACE

59 Ranger 600 EFI 600 EFI

59 Ranger Alpine 900 ACE

Radien-X (600 mm)

69 Ranger 900 ACE

69 Ranger Limited 900 ACE Turbo

69 Ranger SnowCruiser 900 ACE Turbo R

69 Ranger Alpine 900 ACE Turbo

2023

Radien²

Shredder RE 3700 850 E-TEC

Shredder RE 3700 850 E-TEC Turbo R

Shredder RE 3900 850 E-TEC

Shredder RE 3900 850 E-TEC Turbo R

Shredder DS 3900 850 E-TEC

Shredder DS 3900 850 E-TEC Turbo R

Shredder DS 4100 850 E-TEC Turbo R

Radien

Xterrain 3700 600 EFI

Xterrain 3700 600R E-TEC

Xterrain 3900 600 EFI

Xterrain 3900 600R E-TEC

Xterrain PRO 3900 600R E-TEC

Xterrain PRO 3900 850 E-TEC

Xterrain RE 3700 850 E-TEC

Shredder 3900 600R E-TEC

Rave RE 600R E-TEC

Rave RE 850 E-TEC

Rave Enduro 600R E-TEC

49 Ranger PRO 600R E-TEC

Radien-X (400 mm)

49 Ranger 600 ACE

49 Ranger ST 900 ACE

49 Ranger ST 900 ACE Turbo

Xterrain RE 3700 900 ACE Turbo R

Adventure 600 ACE

Adventure LX 600 ACE

Adventure SC 900 ACE

Adventure SC 900 ACE Turbo

Radien-X (500 mm)

Commander 600R E-TEC

Commander 900 ACE

Commander 900 ACE Turbo

Commander Limited 900 ACE

Commander Limited 900 ACE Turbo

Commander GLX 900 ACE Turbo R

Commander Grand Tourer 900 ACE Turbo

Commander Grand Tourer 900 ACE Turbo R

Xterrain Brutal 850 E-TEC

59 Ranger 600 ACE

59 Ranger 600 EFI

59 Ranger Alpine 900 ACE

Radien-X (600 mm)

69 Ranger 900 ACE

69 Ranger Limited 900 ACE Turbo

69 Ranger Limited 900 ACE Turbo R

69 Ranger SnowCruiser 900 ACE Turbo R

69 Ranger Alpine 900 ACE Turbo

2022

Radien

Xterrain 3700 600 EFI

Xterrain 3700 600R E-TEC

Xterrain 3900 600 EFI

Xterrain 3900 600R E-TEC

Xterrain PRO 3900 600R F-TEC

Xterrain PRO 3900 850 E-TEC

Xterrain RE 3700 850 E-TEC

BoonDocker 3900 600R E-TEC

BoonDocker 3900 850 E-TEC

BoonDocker RE 3700 850 E-TEC

BoonDocker RE 3900 850 E-TEC

BoonDocker DS 3900 850 E-TEC

BoonDocker DS 4100 850 E-TEC

Rave RE 600R E-TEC

Rave RE 850 E-TEC

Rave Enduro 600R E-TEC

Radien-X (400 mm)

49 Ranger 600 ACE

49 Ranger PRO 600R E-TEC

49 Ranger PRO 900 ACE

49 Ranger ST 900 ACE

Xterrain RE 3700 900 ACE Turbo R

Adventure 600 ACE

Adventure LX 600 ACF

Adventure SC 900 ACE

Radien-X (500 mm)

Commander 600R E-TEC

Commander 900 ACE

Commander 900 ACE Turbo

Commander Limited 600R E-TEC

Commander Limited 900 ACE

Commander Limited 900 ACF Turbo

Commander Grand Tourer 900 ACE

Commander Grand Tourer 900 ACE Turbo

Xterrain Brutal 850 E-TEC

59 Ranger 600 ACE

59 Ranger 600 EFI

59 Ranger Alpine 900 ACE

Radien-X (600 mm)

69 Ranger 900 ACE

69 Ranger Limited 900 ACE Turbo

69 Ranger SnowCruiser 900 ACE Turbo

69 Ranger Alpine 900 ACE Turbo

36 TRAIL

Rave

Adventure

LYNX 2024 SPECIFICATIONS								
		RE	Enduro	120	200		LX	sc
COLOUR		Platinum Silver Satin / Evo Red	Bright White / Evo Red	Viper Red	Viper Red	Viper Red / Black	Viper Red / Black	Viper Red / Black
FEATURES	Frame	Radien²	Radien²	Youth	Youth	Radien-X	Radien-X	Radien-X
	Skis	Blade XC+	Blade XC+			Blade DS+	Blade DS+	Blade DS+
	Seating	Sport, 1-up	Sport, 1-up			Sport, 1-up	2-up	Sport, 1-up
	Handlebar	U-type aluminium with hooks	U-type aluminium with hooks			Straight steel with hooks	Steel with hooks	Straight steel with hooks
	Starter	Manual Electric (optional)	Manual	Manual	Electric	Electric	Electric	Electric
	Reverse	RER	RER			Mechanical	Mechanical	Mechanical
	Windshield	Extra low	Extra low	Low	Low	Medium with side deflectors	Extra high with side deflectors	Medium with side deflectors
GAUGE		7.2-in. wide digital display / 10.25-in Color Display (optional)	7.2-in. wide digital display			4.5-in. digital display	4.5-in. digital display	7.2-in. wide digital display / 8-in panorama display (optional on Turbo)
SUSPENSION	Front suspension	LFS+	LFS+	A-Arm	A-Arm	LFS+	LFS+	LFS+
	Front shock	KYB PRO 46 HLCR Kashima	KYB PRO 46 HLCR Kashima	Hydraulic twin- tube	Hydraulic twin- tube	KYB 36	KYB 36	KYB 36 Plus
	Rear suspension	PPS ³	PPS³	Slide rail, adjustable torsion spring	Slide rail, adjustable torsion spring	PPS³	PPS³	PPS³
	Center shock	KYB PRO 46 HLCR Kashima	KYB PRO 46 HLCR Kashima			KYB 36	KYB 36	KYB 36 Plus
	Rear shock	KYB PRO 46 HLCR Kashima	KYB PRO 46 HLCR Kashima	Hydraulic twin- tube	Hydraulic twin- tube	KYB 36	KYB 36	KYB 46 Plus Kashima
ROTAX* ENGINE		600R E-TEC 850 E-TEC	600R E-TEC	120	200	600 ACE	600 ACE	900 ACE 900 ACE Turbo
	Fuel tank	37 liters	37 liters	1,9 liters	8,3 liters	37 liters	37 liters	37 liters
TRACK	Track nominal length	3487 mm	3269 mm	1700 mm	2360 mm	3705 mm	3487 mm	3705 mm
	Track nominal width	381 mm	381 mm	254 mm	254 mm	381 mm	381 mm	381 mm
	Track profile height	41 mm Cobra 32 mm Ice Ripper XT studded (optional)	41 mm Cobra	19 mm Cobra	25 mm Cobra	41 mm Cobra	32 mm Ripsaw	41 mm Cobra
DIMENSIONS	Ski stance	1097 mm	1097 mm	775 mm adjustable	775 mm adjustable	1097 mm	1097 mm	1097 mm
	Vehicle overall length*	3040 mm	2920 mm	1854 mm	2134 mm	3160 mm	3060 mm	3250 mm
Σ	Vehicle overall width	1270 mm	1270 mm	914 mm	914 mm	1280 mm	1280 mm	1280 mm
□	Vehicle overall height	1140 mm	1140 mm	864 mm	864 mm	1280 mm	1470 mm	1280 mm

CROSSOVER 37

		Xterrain			Commander			
600R E-TEC	600 EFI	RE 850 E-TEC	RE 900 ACE Turbo R	Brutal		Limited	RE	Grand Tourer
Evo Red / Black	Race Orange / Black	Platinum Silver Satin / Evo Red	Platinum Silver Satin / Evo Red	Platinum Silver Satin / Evo Red Black (optional)	Scandie Blue/ Black	Scandie Blue/ Black	Scandie Blue/ Black	Noble Bronze / Black
Radien²	Radien	Radien²	Radien-X	Radien-X	Radien-X	Radien-X	Radien-X	Radien-X
Blade DS+	Blade DS+	Blade XC+	Blade XC+	Blade DS+	Blade DS+	Blade DS+	Blade DS+	Blade DS+
Sport, 1-up	Sport, 1-up	Sport, 1-up	Sport, 1-up	Brutal, 1-up	Modular, 1-up	Modular, 1+1	Modular, 1-up heated	Luxury Modular 1+1 with heating
U-type aluminium with hooks, low grab handle	U-type aluminium with hooks, low grab handle	U-type aluminium with hooks, low grab handle	U-type aluminium with hooks, low grab handle	U-type aluminium with hooks, low grab handle	U-type steel with hooks, low grab handle	U-type steel with hooks, low grab handle	U-type steel with hooks, low grab handle	Steel with hooks
Electric and manual	Electric and manual	Electric and manual	Electric	Electric and manual	Electric	Electric	Electric	Electric
RER	RER	RER	Electromechan- ical	RER	RER (600R E-TEC) Electromechani- cal (ACE)	Electromechanical	Electromechanical	Electromechanical
Low	Low	Low	Low	Low	Extra high with side deflectors	Extra high with side deflectors	Low	Extra high with side deflectors
4.5-in. digital display	Compact digital display	7.2-in. wide digital display / 10.25-in Color Display (optional)	7.2-in. wide digital display / 7.8-in panorama display (optional)	7.2-in. wide digital display / 7.8-in panorama display (optional)	4.5-in. digital display	7.2-in. wide digital display	7.2-in. wide digital display	7.2-in. wide digital display / 7.8-in panorama display (optional)
LFS+	LFS	LFS+	LFS+	LFS+	LFS+ with bended lower A-Arms	LFS+ with bended lower A-Arms	LFS+ with bended lower A-Arms	LFS+
KYB 36	KYB 36	KYB PRO 46 HLCR Kashima	KYB PRO 46 HLCR Kashima	KYB PRO 36 EA-3 R Kashima	KYB 36	KYB 36	KYB PRO 36 EA-3 R Kashima	KYB 36 Plus R
PPS²-DS+	PPS²-DS+	PPS³	PPS³	EasyRide +	EasyRide with adjustment	EasyRide with adjustment	EasyRide +	EasyRide with adjustment
KYB 36	KYB 36	KYB PRO 46 HLCR Kashima	KYB PRO 46 HLCR Kashima	KYB 46 Plus Kashima	KYB 36	KYB 36	KYB 46 Plus Kashima	KYB 46 Plus Kashima
KYB 36	KYB 36	KYB PRO 46 HLCR Kashima	KYB PRO 46 HLCR Kashima	KYB 46 Plus Kashima	KYB 36	KYB 36	KYB PRO 46 EA-3 R Kashima	KYB 46 Plus Kashima
600R E-TEC	600 EFI	850 E-TEC	900 ACE Turbo R	850 E-TEC	600R E-TEC 900 ACE 900 ACE Turbo	900 ACE 900 ACE Turbo	900 ACE Turbo R	900 ACE Turbo 900 ACE Turbo R
37 liters	37 liters	37 liters	37 liters	42 liters	42 liters	42 liters	42 liters	42 liters
3705 mm	3705 mm	3705 mm	3705 mm	3923 mm	3923 mm	3923 mm	3230 mm	3923 mm
406 mm	406 mm	406 mm 381 mm (optional)	406 mm 381 mm (optional)	500 mm	500 mm	500 mm	500 mm	500 mm
51 mm PowderMax	51 mm PowderMax	51 mm PowderMax 41 mm Ice Cobra studded (optional)	51 mm PowderMax 41 mm Ice Cobra studded (optional)	60 mm PowderMax	44 mm PowderMax	44 mm PowderMax	44 mm PowderMax	44 mm PowderMax
996 mm	996 mm	1097 mm	1097 mm	996 mm	996 mm	996 mm	996 mm	1080 mm
3160 mm	3160 mm	3160 mm	3120 mm	3230 mm	3240 mm	3240 mm	3923 mm	3230 mm
1200 mm	1200 mm	1270 mm	1270 mm	1200 mm	1200 mm	1200 mm	1200 mm	1280 mm
1280 mm	1250 mm	1280 mm	1260 mm	1230 mm	1500 mm	1500 mm	1250 mm	1470 mm

38			DEEP SNOW			UTILITY	
			Shredder			49 Ranger	
	YNX 2024 DECIFICATIONS						
			DS	RE		PRO	ST
COL	OUR	Evo Red / Black	Platinum Silver Satin / Evo Red Black (optional)	Bright White / Evo Red Black (optional)	Orange/Full Moon Silver/Black	Orange/Full Moon Silver/Black	Noble Bronze / Black
	Frame	Radien²	Radien²	Radien²	Radien-X	Radien²	Radien-X
	Skis	Blade DS+	Blade DS+	Blade DS+	Blade DS+	Blade DS+	Blade DS+
	Seating	Shredder DS, 1-up	Shredder DS, 1-up	Shredder DS, 1-up	2-up light	Sport, 1-up	2-up
FEATURES	Handlebar	U-type aluminium with hooks, low grab handle	U-type aluminium with hooks, low grab handle	U-type aluminium with hooks, low grab handle	U-type steel with hooks, low grab handle	U-type steel with hooks, low grab handle	U-type steel with hooks, low grab handle
	Starter	Manual Electric (optional)	Manual with SHOT Electric (optional on 3900)	Manual with SHOT Electric (optional on 3700)	Electric	Electric and manual	Electric
	Reverse	RER	RER	RER	Mechanical	RER	Mechanical
	Windshield				Extra high with side deflectors	Medium with side deflectors	Extra high with side deflectors
GAU	GE	4.5-in. digital display	4.5-in. digital display / 10.25-in Color Display (optional)	4.5-in. digital display / 10.25-in Color Display (optional)	4.5-in. digital display	7.2-in. wide digital display	7.2-in. wide digital display
	Front suspension	LFS	LFS	LFS	LFS+ with bended lower A-Arms	LFS with bended lower A-Arms	LFS+
Z O	Front shock	KYB 36	KYB 36 Plus Kashima	KYB PRO 36 EA-3 R Kashima	KYB 36	KYB 36	KYB 36
SUSPENSION	Rear suspension	PPS²-DS+	PPS²-DS+ (4100 optional)	PPS²-DS+	EasyRide	PPS²-DS+	EasyRide with adjustment
6	Center shock	KYB 36	KYB 36 Plus Kashima	KYB 46 Plus Kashima	KYB 36	KYB 36	KYB 36
	Rear shock	KYB 36	KYB 36 Plus Kashima	KYB PRO 46 HLCR Kashima	KYB 36	KYB 36	KYB 36
ROT	AX° ENGINE	600R E-TEC	850 E-TEC 850 E-TEC Turbo R	600R E-TEC 850 E-TEC 850 E-TEC Turbo R	600 ACE	600R E-TEC 850 E-TEC	900 ACE 900 ACE Turbo
	Fuel tank	37 liters	37 liters	37 liters	37 liters	37 liters	37 liters
	Track nominal length	3923 mm	3912 mm 4178 mm	3705 mm 3923 mm (64mm) 3912 mm (76mm)	3923 mm	3923 mm	3923 mm
TRACK	Track nominal width	381 mm	381 mm	381 mm	406 mm	406 mm	406 mm
Ŧ	Track profile height	64 mm PowderMax	76 mm PowderMax X-Light	64 mm PowderMax 76 mm PowderMax X-Light (optional 3900)	38 mm DSG	64 mm PowderMax	51 mm PowderMax
	Ski stance	921 mm	863 mm	921 mm	996 mm	921 mm	1097 mm
DIMENSIONS	Vehicle overall length*	3190 mm	3190 mm (3900) 3335 mm (4100)	3060 mm (3700) 3190 mm (3900)	3290 mm	3385 mm	3290 mm
DIME	Vehicle overall width	1120 mm	1055 mm	1120 mm	1200 mm	1120 mm	1280 mm
	Vehicle overall height	1280 mm	1280 mm	1280 mm	1540 mm	1320 mm	1470 mm

UTILITY 39

FO Danger			UTILITY	CO D	and a k	39
	59 Ranger			69 R	anger	
600 ACE	600 EFI	Alpine		Limited	Alpine	Snow Cruiser
Viper Red / Black	Viper Red / Black	White/Orange/ Black	White/Orange/ Black	White/Orange/ Black	White/Orange/ Black	Noble Bronze / Black
Radien-X	Radien-X	Radien-X	Radien-X	Radien-X	Radien-X	Radien-X
Blade DS+	Blade DS+	Blade DS+	Blade DS+	Blade DS+	Blade DS+	Blade DS+
Modular, 1-up	Modular, 1-up	Modular, 1-up heated	Modular, 1-up heated	Modular, 1+1	Modular, 1-up heated	Luxury Modular 1+1 with heating
U-type steel with hooks, low grab handle	U-type steel with hooks	U-type steel with hooks, low grab handle				
Electric	Electric and manual	Electric	Electric	Electric	Electric	Electric
Electromechanical	RER	Electromechanical	Electromechanical	Electromechanical	Electromechanical	Electromechanical
Extra high with side deflectors	Extra high with side deflectors	Extra high with side deflectors	Extra high with side deflectors	Extra high with side deflectors	Extra high with side deflectors	Extra high with side deflectors
4.5-in. digital display	Compact digital display	7.2-in. wide digital display	4.5-in. digital display	7.2-in. wide digital display	7.2-in. wide digital display	7.2-in. wide digital display
LFS+	LFS+	LFS	LFS+ with bended lower A-Arms	LFS+ with bended lower A-Arms	LFS	LFS+
KYB 36	Motion Control	KYB 36	KYB 36	KYB 36	KYB 36	KYB 36 Plus R
EasyRide with adjustment	EasyRide	EasyRide with adjustment & extension lock	EasyRide with adjustment	EasyRide with adjustment	EasyRide Alpine	EasyRide with adjustment
KYB 36	KYB 36	KYB 36	KYB 36	KYB 36	KYB 36	KYB 46 Plus Kashima
KYB 36	KYB 36	KYB 36	KYB 36	KYB 36	2 x KYB 36	KYB 46 Plus Kashima
600 ACE	600 EFI	900 ACE	900 ACE	900 ACE Turbo	900 ACE Turbo	900 ACE Turbo R
42 liters	42 liters	42 liters	42 liters	42 liters	42 liters	42 liters
3923 mm	3923 mm	3923 mm	3923 mm	3923 mm	3968 mm	3923 mm
500 mm	500 mm	500 mm	600 mm	600 mm	600 mm	600 mm
44 mm	38 mm	38 mm Cobra (studded)	38 mm	38 mm	38 mm Ice Cobra silent (studded)	38 mm
996 mm	996 mm	1080 mm	996 mm	996 mm	1080 mm	1097 mm
3240 mm	3240 mm	3240 mm	3240 mm	3240 mm	3240 mm	3250 mm
1200 mm	1200 mm	1280 mm	1200 mm	1200 mm	1280 mm	1280 mm
1500 mm	1500 mm	1470 mm	1500 mm	1500 mm	1470 mm	1470 mm

ACCESSORIES

- 41 LinQ accessories
- **42** Accessory bundles
- **44** Storage
- 53 Seats & Accessories
- **56** Wind protection & Mirrors
- **61** Bumpers
- **63** Towing
- 65 Skid plates, Protectors & Reinforcement
- **68** Ergonomics
- 70 Rave 120 & 200 Accessories
- 71 59 Ranger & 69 Ranger Alpine Accessories
- **73** Suspension

- **74** Covers
- **76** Trailing & Covers
- **78** Skis
- **79** Universal
- **81** Cooling
- 82 Electrical
- 86 Parts & Performance
- **87** XPS Lubricants and Care Products
- 88 Tracks and Drive Belts

LYNX LIMITED WARRANTY

2-YEARS ON BRP

ACCESSORIES" AND

GENUINE BRP PARTS"

- Purchased at an authorized BRP dealership/distributor or on a BRP-authorized online store. Other exclusions may apply, see complete limited warranty or contact your Lynx authorized dealer. Unless otherwise stipulated or required by law. This limited warranty does not apply to factory-installed accessories.
- ** Installed by an authorized BRP dealership on a MY24 Lynx snowmobile. Otherwise 1 year limited warranty.
- If Lynx parts are installed by your authorized BRP dealer, labor is covered too. Lynx-rebuilt parts carry the same two-year warranty for major assemblies like short blocks, cylinders and crankshafts.



FAST, EASY AND SECURE

A BRP exclusive, LinQ is a tool-less system for near-instant installation of accessories.

- LinQ accessories to transform your machine to fit the moment.
- No tools needed: quickly install and remove accessories by hand.
- Stylish, fully integrated solution to your cargo needs.
- Sturdy mounting system that holds up in every terrain.

LinQ is the industry standard in fast, secure and easy accessory attachment. Here's how you can use multiple	POSIT	ION1	POSIT	ION 2
LinQ items together to create the perfect ride.	On the tunnel	On top of LinQ stackable fuel caddy	On the tunnel	Behind the fuel caddy
LinQ OIL CADDY 860202445	YES	YES	YES	YES
LINQ JERRY CAN 3.78 L 860201774	YES	YES	YES	YES
Ling STACKABLE JERRY CAN 860202246	YES	NO	NO too heavy for this position	NO
LinQ JERRY CAN 860202247	YES	NO	NO too heavy for this position	NO
LinQ DEEP SNOW PRO BAG 860202456, 860202456, 860201986, 860202787, 860202620	YES	YES	YES except 3700 mm (Short Tunnel)	YES except 3700 mm (Short Tunnel)
Ling SLIM WATERPROOF TUNNEL BAG 860202451	YES position #1 and #2 required	NO	YES position #1 and #2 required	NO
LinQ DRY BAG 715008110	YES	YES	YES except 3700 mm (Short Tunnel)	YES except 3700 mm (Short Tunnel)
LinQ ADVENTURE TUNNEL BAG 860202444	YES position #1 and #2 required except 3700 mm (short tunnel)	NO	YES position #1 and #2 required	NO
LinQ MODULAR CARGO BOX - 10 L 715005494	YES	NO	YES except 3700 mm (Short Tunnel)	YES except 3700 mm (Short Tunnel)
Ling THERMAL BOX 219400964	YES except when LinQ1+1 Backrest is installed	NO	NO too heavy for this position	NO
LinQ CARGO BOX - 90 L 860202448	NO	NO	position #1 and	ES I #2 required on m and up
LinQ CARGO BOX - 62 L 860202446	YES position #1 and #2 required except 3700 mm (short tunnel)	NO	YES position #1 and #2 required	NO
LinQ CARGO BOX - 40 L 860202442	YES position #1 and #2 required except 3700 mm (short tunnel)	NO	YES position #1 and #2 required	NO
LinQ TUNNEL BAG - 21 L 860202449	YI except when Lir and 1 + 1 Seat	nQ 1 + 1 Backrest	YES	NO
LinQ SPORT BAG 860202447	YES	YES	YES	YES
Ling TOOL BOX 715008111	YES except with 1 + 1 Seat	NO	NO too heavy for this position	NO
UNIVERSAL LinQ RACK 860202208	YES	NO	YES	YES

READY-MADE ACCESSORY BUNDLES

XTERRAIN RE ENDURANCE BUNDLE



All you need for the ultimate adventure. No matter the elements or riding conditions, with these essentials you are ready to beat whatever challenges a snowmobile adventure can offer.















LinQ Sport Bag 17 L

LinQ Jerry Snow Pro Can 14 L Bag 30 L

Can 3.78 L

Oil Caddy for Stackable Jerry Cellphone

Glovebox **GPS** support







protectors





Side Deflectors

Adjustable Windshield Medium to High

Windshield deflector adapters

Windshield

XTERRAIN RE 850 E-TEC 3700

AND ENDURANCE **BUNDLE ACCESSORIES**







Explorer² rear

bumper

Adjustable



LinQ 1+1 Rack Lynx Shovel With Saw



Fiskars Axe leather cover



E-LinQ



SHREDDER RE AMBASSADOR ESSENTIALS BUNDLE

Designed by Lynx Ambassadors, this bundle has everything you need for maximizing your shredding time. With added ruggedness, improved visibility and maximal storage space, you'll be ready to enjoy the longest of rides.





SHREDDER RE 850 E-TEC TURBO R 3900 AND AMBASSADOR **ESSENTIALS BUNDLE**

ACCESSORIES



Linq Jerry Can 14 L

Explorer²

rear bumper

Heavy-Duty

Air Intake Filter Kit





Linq Deep Snow Pro Bag 30 L



Explorer² front bumper



Lvnx Shovel



Fixed Riser **Block**



Skid plate



BRP Tool Kit



XPS Care Glass Screen Protector for 10.25" Color touchscreen display



Brake and chaincase protection



Auxiliary LED Light

SEE THESE AND 40 OTHER BUNDLES AT BRPLYNX.COM

CHOOSE YOUR MODEL AND CHECK THE BUNDLES

49 RANGER PRO WORKING HERO BUNDLE

For jobs that need to get done, no matter the conditions. Boost your confidence and comfort with these hard-working accessories.













Handlebar Bag, Small

LinQ Tool Box

LinQ Deep Snow Pro Bag 30 L

LinQ Jerry Can 14 L

LinQ 1+1 Rack



LinQ Tool LinQ Axe







Holder

Lynx Shovel with Saw

Norden with leather cover

Explorer² front bumper











Windshield Deflectors

Windshield side deflector adapters

49 RANGER PRO 850 E-TEC

AND WORKING HERO **BUNDLE ACCESSORIES**

Heated driver

eLinQ

Ice Scratchers

Adjustable Windshield Medium to High

RAVE RE TRAIL ADVENTURE BUNDLE

All you need for the ultimate long distance trail adventures. No matter the elements or riding conditions, with these essentials you are ready to beat whatever challenges a snowmobile adventure can offer.





Linq Sport Bag 17 L



Handlebar Bag, Small



LinQ Deep Snow Seat





Cellphone Holder

Glovebox extension / **GPS** support





Linq Jerry Can eLinQ



3W Heater

Windshield

Ultra High Windshield

Side Deflectors Windshield side deflector

adapters











Explorer² front bumper

Explorer² rear bumper

Brake and chaincase protectors

Skid plate

Heated driver seat

RAVE RE 850 E-TEC

AND TRAIL ADVENTURE **BUNDLE ACCESSORIES**

STORAGE

NEW

ICE AUGER HOLDER



Radien², Radien and Radien-X with 2 LinQ pairs or on top of the box

860202779

- New position on the tunnel or on Cargo Box Cover doesn't add width to the snowmobile
- Great for riding in wooded areas
- · Easy installation with LinQ brackets
- Mount and dismount your auger in seconds with the two-point mounting system
- Handles augers with up to 8" blades
- Compatible with Cargo Boxes 860202416 and 860202085

NEW

LINQ PLATE



Radien², Radien, Radien-X

860202773

- Standard for 49 Ranger now available for Xterrain 3700
- Enables attaching large cargo box to 400 mm models.
- More attachment points for LinQ accessories.
- · Places for binding straps.

NEW

LING SNOWBOARD/SKI RACK

Radien-X Commander

860202778





- Fits 2 snowboards or 1 pair of skis and poles, all sizes.
- Redesigned: simpler, quicker and easier way to attach skis or snowboards even with gloves on.
- Easy to adjust from skis to boards in seconds.
- Rubber cushions protect the edges and hold ski poles securely without damage.
- · Requires a rear rack.

NEW

GLOVEBOX EXTENSION / GPS SUPPORT

Radien² (except Deep Snow)

860202436



- Increases storage by an additional 5-liters (1.32 US gallon) capacity.
- Door allows for perfect positionning and mounting of GPS.
- Replaces stock storage compartment cover.
- · Can be used with or without windshield.
- Ready to receive Cellphone Holder.
- GPS sold separately.

NEW

LINQ DEEP SNOW SEAT BOX

Radien², Radien, Radien-X

860202668



- Low profile integrated storage box utilizing the battery area.
- Added storage capacity of 4.6 L with 10.25" CTD battery.
- 5.5 L added capacity for a vehicle without battery.
- Not compatible with the battery for electric starters.
- Same height as battery cover.
- Allows use of LinQ tunnel accessories.
- Not compatible with 1 + 1 seat.
- Compatible with Radien² (Deep Snow) CVT belt.

NEW

LINQ DEEP SNOW LIGHT BAG - 26 L

Radien², Radien, Radien-X

860202787

860202789 • Black pro Cover



- Lightweight—uses one set of LinQ fasteners.
- 26 liter capacity.
- Pocket under the lid for quick and easy access.
- Brightly colored interior makes it easy to locate objects.
- Removable interior for easy cleaning.
- 3 removable dividers to organize cargo.
- Suitable for positions 0, 1, 2 and above the LinQ Stackable Fuel Caddy.
- Shovel Holder System on the cover.
- Compatible with Cover Lids 860202132, 860202383, and 860202747.

NEW LINQ PRO LIGHT BAG - 26 L	Radien², Radien, Radien-X	860202620 860202747 • cover lid only
	 Lightweight. Attaches with one set of LinQ fasteners. Suitable for positions 0, 1, 2 and above the LinQ Stackable Fuel Caddy. 6.8 US Gallons (26 liter) capacity. Compatible with Cover Lids 860202747, 860202132 & 860202383. 	 Pocket under the lid for quick and easy access. Brightly colored interior makes it easy to locate objects. Removable interior for easy cleaning. 3 removable dividers to organize cargo.
NEW LINQ JERRY CAN 20 L	Radien-X 500 mm Radien-X 600 mm	715007822
	 Quick, easy and secure LinQ system installation Spill-free spout for easy use. 5 US gallons (20 liter) capacity. Meets new Flame Mitigation Device (FMD) states of the compatible with the Multi LinQ Plate for 20". Not compatible with Luggage Rack Reinforce 	andard. and 24" tunnels.
LINQ JERRY CAN 14 L	Radien ² / Radien / Radien-X / REX ²	860202246
	 Quick, easy and secure installation with LinQ No-Spill spout for easy use. 14 liter capacity. Single LinQ tunnel bag or LinQ oil caddy stace 	
LINQ JERRY CAN 11 L	Radien² / Radien / Radien-X REX / REX² / XU	860202247
20	 Quick, easy and secure installation with LinQ No-Spill spout for easy use. 11 liter capacity. 	system.
LINQ JERRY CAN 3.78 L	Radien ² / Radien / Radien-X	860201774
LEE CONTRACTOR OF THE PARTY OF	 3.78 liter capacity. Smaller size for less weight. Can be used in position 1 or 2 and on top of Li Easy pour design for sleds or power tools. 	inQ Stackable Fuel Caddy.



Radien² / Radien / Radien-X



- 3.78 liter capacity.
- Can be used in position 1 or 2.
- Can be used on top of LinQ Stackable Fuel Caddy.

HANDLEBAR BAG Radien² / Radien / Radien-X • 2.3 liter capacity. • Semi-rigid construction. • Mounted sturdily with clamp setup. • Can be removed easily with vehicle's tool. • Inside soft liner. • Water-resistant. • Thermoformed hard plastic base. • Features a pocket to separate items. • Not compatible with Grab handle.

HANDLEBAR BAG, SMALL



Radien² / Radien / Radien-X REX / REX² / XU

860200920 • Small, volume 3 L

• Innovative 2-pocket carry bag for secure storage around the steering riser block.

LINQ SPORT BAG 17 L



 $\begin{array}{l} Radien^2 \, / \, Radien \, / \, Radien - X \\ / \, REX \, / \, REX^2 \, / \, XU \end{array}$

860202447

- 17 liter capacity.
- Rigid bottom, semi-rigid top.

LARGE LINQ TUNNEL BAG 21 L



Radien² / Radien / Radien-X

- 860202449
- Semi-rigid expandable LinQ tunnel bag.
- 21 liter capacity.
- Can be installed on top of LinQ Stackable Fuel Caddy or behind seat.
- Easy one-second on/off tool-less system.

LING SLIM WATERPROOF TUNNEL BAG 26 L



Radien² / Radien / Radien-X

- Rigid bottom and top design.
- Allows storage of removable snow flap.
- Waterproof inner roll top.
- Shovel can be stored while assembled on top of the bag.

860202451

860202456

- 16 to 26 liter capacity.
- Fit on the tunnel in positions 1 & 2
- 3500mm and longer

LINQ DEEP SNOW PRO BAG 30 L



Radien² / Radien / Radien-X

860202132 • cover lid only

- Watertight (with TiZip) our highest level of waterproofing.
- Lightweight uses one set of LinQ fasteners.
- Fits position 1, 2 and on top of LinQ Stackable Fuel Caddy.
- Expandable 9 to 30 liter capacity.
- Improved Shovel Holder System.

LING TRAIL PRO BAG 30 L



Radien² / Radien / Radien-X

860201986

860202383 • cover lid only

- Premium bag with our highest level of waterproofing.
- Watertight zipper (TiZip).
- Map holder & quick access storage compartment on lid.
- Mesh pocket under the lid for easy, quick access to smaller items.
- Brightly colored interior makes locating items easier.
- Lightweight and mounts securely using one set of LinQ anchors.

LINQ DRY BAG 40 L

Radien² / Radien / Radien-X

715008110



- Fully waterproof roll-top design secures gear tightly.
- 40 liter of adjustable capacity.
- Heavy-duty rigid plastic base.
- Foam lined bottom for additional protection.
- Integrated handle for easy transportation on/off the vehicle.

LINQ 137" TUNNEL BAG ADVENTURE 40 L

Radien² / Radien / Radien-X

860202444



- 40 liter capacity.
- Thermoformed hard base and semi-rigid sides and top.
- · Cover can be removed for easier access.
- Multiple compartments, separators and fixation points for hooks or bungee cords.
- Inside goggle soft pocket.

LINQ CARGO BOX BAG 62 L

Radien² / Radien / Radien-X

860201635 • Black



Fits perfectly in the LinQ Cargo Box (860202446)

- Easy to take everything with you on arrival.
- 62 liter capacity.

SEAT BOX FOR DEEP SNOW SEAT

Radien² / Radien

860202532



- Low profile integrated storage box utilizing the battery area (compatible only with Deep Snow Pro seat 860202264).
- Added storage capacity of 1.5 L with battery and 6 L for a vehicle without the battery.
- Same height as battery cover.
- Rainproof liner included.
- Works with Deluxe Tool Kit (860202029) (not included).
- Allows use of LinQ tunnel accessories.
- Does not work with 1 + 1 seat.

UNDER DECK STORAGE BOX 7 L

Radien-X 500 mm

860202475



- Under the deck fits 5 boxes. Capasity of one box is 7 liter.
- Can be used as dedicated for specific items e.g. for fishing, food, tools, campfire items
- Rack locks the boxes firmly on their places and prevent them moving or clattering.

LINQ MODULAR CARGO BOX 10 L

Radien² / Radien / Radien-X

715005494



- Modular LinQ cargo box with 10 liter capacity.
- Single LinQ tunnel bag stacks on top for more storage.
- Heavy duty construction for durability.
- Weather resistant sealed lid.

LING THERMAL BOX 16 L

Radien² / Radien / Radien-X



- Rotomolded design with 16 liter capacity.
- \bullet High quality foam insulation for optimal performance hot or cold.
- Does not fit with 1+1 backrest.

LINQ TOOL BOX 19 L

 $\begin{array}{l} Radien^2 \, / \, Radien \, / \, Radien \text{-X} \\ REX \, / \, REX^2 \, / \, XU \end{array}$

715008111



• 19 liter capacity.

• Weather-resistant design features a sealed cover.

LINQ CARGO BOX, LARGE 40 L

Radien² / Radien / Radien-X REX / REX² / XU

860202442

- Rigid molded plastic construction with integrated design.
- Provides dry, safe storage.
- 40 liter capacity. Only available for 3700 mm-+ models.

LINQ CARGO BOX 62 L

Radien² / Radien / Radien-X

860202446 • Black



Can be used on all models, which have 2 pair of LinQ attachments (this is only box which fits on 59 Ranger Alpine tunnel).

- Optional LinQ mounts can be added on top for even more capacity.
- · 62 liter capacity.

LING REAR CARGO BOX 70 L

Radien-X 500 mm Radien-X 600 mm 860202416 • Black 860202494 • White



Provides additional secure storage.

- 70-liter capacity.
- Injection molded plastic.
- Optional LinQ mounts can be added on top.
- Convenient flip top provides easy access to stored goods.
- Standard on Commander Limited and 69 Ranger Limited models.

LINQ CARGO BOX 90 L

 $Radien^2 / Radien / Radien-X$ REX / REX^2

860202448



- Extra large 90 liter capacity.
- Uses 16" LinQ mounts in position 1 and 2.
- Easy on and off.
- 2 LinQ anchors can be added on lid of box to install 16" LinQ accessories or additional storage.
- Rugged and tough rotomolded plastic construction.
- Not compatible with short tunnel.

LINQ UTILITY CARGO BOX 135 L

Radien-X 500 mm Radien-X 600 mm

860202085



- Massive 135 liter capacity.
- 4 LinQ anchors (860201806) can be added on lid of box to install 16" LinQ accessories or additional storage.
- Slots molded in for plywood dividers.
- Rugged and tough rotomolded plastic construction.
- Integrated axe and saw holders.
- Removable/lockable lid.

SR50 UTILITY BAG 50 L

Radien-X 500 mm Radien-X 600 mm



- Replaces passenger seat in seconds for additional storage.
- Quick release straps to easily access storage underneath.
- Waterproof to keep your cargo dry.
- 50 liter capacity.
- Works with the 135-liter LinQ Utility Cargo Bag (860202085).

LINQ CARRIER SNOWMOBILE CARGO SLEIGH

Radien / Radien-X

860202381



- \bullet Independent suspension, which guarantees a smooth ride for your cargo as well.
- 60 kg cargo capacity.
- Compatible with LinQ accessories e.g. Cargo Box 135 liter + Cargo box 16 liter.
- The sled has four lashing eyes so you can strap the load.
- The new feature would be that you have to build your top box with the LinQ base kit as in the picture attached.

LING TRAILER SLEIGH DELUXE

Radien / Radien-X

860202569



- LinQ accessories can be installed on top and inside (LinQ Cargo Base Kit not included).
- Made of high-molecularweight polyethylene.
- 2-part removable cover.
- Rain resistant.
- Carbide ready (860201044).
- Slots for dividers precast in. (Dividers not included.)
- Dimensions 206 cm L x 84 cm W x 54 cm H.
- Volume 485 L.
- Weight capacity: 340 kg total (including top); max on top 34 kg.
- Spring dampened pull bar.

LING REAR DECK

Radien-X 500 mm

860202415



- Extra LinQ deck on rear tunnel allows more storage capasity.
- Two LinQ positons on the deck, so you can stack more LinQ accessories there.
- Hinges on the back and LinQ lock in front allows easy access under the deck.
- Places for binding straps.
- Can combine e.g. under the deck 5 pcs of Under Deck storage boxes (860202475) and 135L box on the deck.
- Requires Luggage Rack (860202311).
- Note max cargo capacity 58 kg.

LUGGAGE RACK

Radien-X 500 mm

860202311



Maximizes tunnel cargo capacity.

LINQ REAR CARGO RACK

Radien-X 500 mm Radien-X 600 mm

860201800



- Replaces passenger seat for extra cargo capacity.
- · Simple attachment.
- Retains underseat access with clever hinge system.
- Allows use of more LinQ bags.

UNIVERSAL LING RACK

Radien² / Radien / Radien-X

860202208 • for Lynx models 860202357 • other brands



- This Universal Rack can make generic accessories LinQ compatible.
- Allows a multitude of products and configurations on LinQ tunnels.

GLOVEBOX EXTENSION

Radien² Deep Snow

860202596



- Increases storage by an additional 6-liter capacity.
- Door allows for perfect positionning and mounting of Cellphone holder (860202372)
- Replaces stock strorage compartment cover.
- · Cellphone holder sold separately.

GLOVEBOX EXTENSION

Radien / Radien-X

860201523



- Doubles the storage with additionall 4-liter capacity.
- Can be used with or without windshield.
- Door allows for perfect postioning and mounting of GPS.
- GPS sold separately.

GLOVEBOX LINER

Radien / Radien-X

860201270



- Thermoformed liner has a soft finish interior.
- Features one pocket to separate items.

CELLPHONE HOLDER

Radien²

860202372



- Design is independent of the Glove Box Extension door.
- Water resistant door allows for perfect phone positioning.
- Heating element preserves cell phone battery longer.
- Features capacitive and resistive touch screen technology.
- Spring system in back plate automatically adjusts for thickness.
- USB Intelligent Power Outlet is included for charging.
- Fits all cellphones within 170 mm x 85 mm x 15 mm dimensions.
- Works with almost all charger wires.
- Does not include cell phone.
- Can be used with or without windshield.

CELL PHONE HOLDER

Radien / Radien-X

860202072



- Doubles the storage with additional 3,5 liter capacity.
- Can be used with or without windshield.
- Cell phone heater included.
- Does not include cell phone.
- Available also the replacement door for glovebox, 860202169, sold separately.

GLOVEBOX REPLACEMENT DOOR / CELL PHONE HOLDER

Fits with Glovebox Extension (860201523)



- Replacement door to update Glovebox Extension with a cell phone holder.
- Door allows for perfect positioning and mounting of a cell phone.
- Cell phone heater included.
- Requires 12V Outlet Plug (860201261).
- For screen size up to 6.4" (16.26 cm) x 3.3" (8.38 cm).
- Works with capacitive and resistive touch screen technology.

LINQ AXE HOLDER

Radien-X 500 mm Radien-X 600 mm

860201854



- Securely mounts on either side of the tunnel using LinQ anchors.
- Universal sizing to fit a wide variety of axes.
- Can be mounted on either side of the vehicle.

CHAIN SAW HOLDER

Radien-X 500 mm Radien-X 600 mm

860202071



- Securely mounts to rear of vehicle.
- Retains full function of LinQ accessories, including cargo box.
- Compatible with most blades up to 18".

LINQ ICE AUGER HOLDER

Radien-X 500 mm Radien-X 600 mm

860201828



- Securely mounts to right side of vehicle.
- Easy on/off and installation.
- Retains full function of LinQ accessories.
- Handles augers with up to 10" blades.

LINQ TOOL HOLDER

Radien-X 500 mm Radien-X 600 mm

860201846



- Designed for universal applications.
- Convenient swivel latch allows tools like a shovel to be stored in multiple positions.
- Designed specifically for winter use.
- Sold in pairs.

SHOVEL HOLDER BRACKET

Radien-X 500 mm Radien-X 600 mm 860201979 all models with flat mounting surface 860202287 Radien-X models with rear rack

• Securely mounts on side of the tunnel.



LINQ LOCK KIT



Radien² / Radien / Radien-X

860201968 • 1 pair 860202478 • 2 pairs

- Simple way to lock most LinQ accessories in place.
- Retrofits most LinQ accessories.
- Lock cover prevents snow and ice build-up.
- Not compatible with Tool Holder or Working Light.
- Comes with two keys.

LING ANCHORS RETRO FIT KIT



Radien-X 500 mm Radien-X 600 mm

860202482

- Unique mounting fastener usable on any LinQ System accessory.
- Includes: 2 Cargo LinQ bases and hardware for Multi LinQ Plate

LINQ CARGO BASE KIT



Radien² / Radien / Radien-X REX / REX²

- Unique mounting fastener usable on any LinQ System accessory.
- Includes: 2 Cargo LinQ bases and hardware.

SEATS & ACCESSORIES

DRIVER SEAT FOR LINQ 1+1 SYSTEM

Radien², Radien, Radien-X 400 mm

860202781



- Designed especially to improve riding ergonomics on trail
- Compatible with: 1+1 Rack 860202414, 1+1 sport seat 860202325, 1+1 touring seat 860202536.

NEW

HEATED DRIVER SEAT

Radien² Radien Radien-X 400 mm

860202782



- Makes riding more comfortable even in the coldest temperatures.
- Long awaited option to 16" models
- Compatible with: 1+1 Rack 860202414, 1+1 sport seat 860202325, touring seat 860202536.
- Requires Harness (860202740) to retrofit on Radien models.

NEW

LINQ PASSENGER SEAT - SPORT

Radien², Radien, Radien-X 400 mm

860202325



- The ultimate modular seating solution.
- Quickly changes from riding solo to riding with a passenger.
- Provides comfortable, ergonomically correct positions for both driver and passenger.
- Easy tool-less clip in attachment with the LinQ system.
- Compatible with LinQ Lock and Passenger Backrest.
- Requires LinQ 1+1 rack 860202414 for installation.

NEW

TRAIL LING PASSENGER PREMIUM HEATED SEAT

Radien², Radien, Radien-X 400 mm

860202536



- The ultimate modular seating solution.
- Quickly changes from riding solo to riding with a passenger.
- Provides comfortable, ergonomically correct positions for both driver and passenger.
- Includes heated seat, heated handles and accessory plug in.
- Compatible with LinQ locking system.
- Passenger Backrest (860202659) is included.
- Requires LinQ 1 + 1 Rack (860202414) for installation.
- Requires Driver Seat (860202781) or Driver Heated Seat (860202782) for installation.



PASSENGER BACKREST

Radien²

860202659



• Passenger backrest compatible with Trail LinQ Passenger Seat (860202325) for more comfort.

NEW

LINQ PASSENGER SEAT HEATED GRIPS

Radien²

860202535



- Provides heat to the passenger grips.
- Easy to disconnect when removing passenger seat.

NEW

LINQ 1+1 RACK

Radien²



- Required for LinQ Sport Passenger Seat use.
- Great looks with or without the passenger seat mounted.
- Provides an additional LinQ position 0 (for soft accessories only) when passenger seat isn't in use.
- Made of lightweight die cast aluminum.

2 UP LIGHT SEAT

Radien² / Radien / Radien-X 400 mm

860202568



- Extended seat providing convenient 2-up riding.
- · Replaces existing seat in seconds.
- Battery Cover with Support (860201720) required for vehicle without battery.

2 UP SEAT WITH BACKREST



Radien² / Radien / Radien-X 400 mm

860202662

- The ultimate in modular seating.
- Allows quick changes between 1-up and 2-up riding.
- Ergonomically correct positions for driver and passenger.
- Two easy tool-less steps:
- 1 Clip in seat.
- 2 Add LinQ1+1Backrest.
- Battery Cover with Support (860201720) required for vehicle without battery.
- Anchor kit available 860202059 (when owning 2 sleds and want to change this seat easily to another sled)

BATTERY COVER

Radien² / Radien / Radien-X 400 mm

860201720

• Use in conjuction with 2 up light seat 860202568 or 1 + 1 Seat with backrest 860202662.



DEEP SNOW PRO SEAT

Radien² / Radien / Radien-X 400 mm

860202264

- Ultra compact design for active riders.
- Low, narrow and light seat.
- Allows easier side-to-side changes. • Provides great freedom of movement.
- Integrated grip areas.
- Stock on Radien² Shredder RE & DS models.



860202261



· Adds warmth in the coldest conditions.

HEATED PASSENGER SEAT AND GRIPS

Radien-X 500 mm Radien-X 600 mm

860202094



Premium passenger seat with backrest and heated grips.

• Adds warmth in the coldest conditions.

1+1SEAT WITH BACKREST

Radien-X 500 mm

860202093



- Passenger seat to transform into a 1 + 1 configuration.
- Includes safety handles.
- Quick, easy installation.

HEATED GRIPS FOR LINQ 2 UP SEAT

Radien² / Radien / Radien-X 400 mm

860201840



Allow your passenger to ride in comfort in all conditions.

- Easy unplug.
- Fits for LinQ 2-up seat 860202662.

PASSENGER MUFFS FOR 1 + 1 SEAT

Radien² / Radien / Radien-X

860202114



- Ultra warm passenger muffs with fleece liner.
- Designed for extreme cold conditions.
- Easy to remove in warmer weather.
- Fits also LinQ 2-up seat (860202662).

1+1 SEAT ELECTRIC VISOR / HEATED BOOTS WIRE HARNESS

Radien² / Radien / Radien-X 400 mm



- Works in conjonction with the LinQ 1+1 Seat Heated Grips (860201840).
- Provides 2 extra connections: one connection for electric visor and one connection for heated boots.

WIND PROTECTION & MIRRORS

IN-W				
ULTRA	HIGH	WIND	SHIELD)

Radien² (except Deep Snow)

860202435



- 25" (64 cm) in length.
- · Additional wind protection with integrated style.
- Compatible with Windshield-Mount Mirrors (860202679).
- Include Windshield Support.
- Side Deflectors (860202437) and adapters (860202784) required for installation.

NFW

NEW

ADJUSTABLE WINDSHIELD - MEDIUM TO HIGH

Radien² (except Deep Snow)

860202615



- Adjustable range of 17" (44 cm) to 21" (54 cm).
- Lever allows quick changes to amount of wind protection.
- Compatible with Glove Box Extension (860202436).
- Includes Windshield Support (517307974).
- Side Deflectors (860202437) and adapters (860202784) required for installation.

NEW

MEDIUM WINDSHIELD

Radien² (except Deep Snow)

860202471



- Medium height 17" (43 cm) in length.
- Offers additionnal wind protection with integrated style.
- · Injection molded for clarity.
- Compatible with Windshield-Mount Mirrors.
- $\bullet \ \ Complete \ kit \ includes \ windshield, side \ deflectors, \ windshield \ support \ \& \ hardware.$
- Side Deflectors (860202437) included.
- Side Deflector adapters (860202784) required for installation.

NEW

LOW WINDSHIELD

Radien² (except Deep Snow)

860202470

- Low height 14" (36 cm) in length.
- Offers additionnal wind protection with integrated style.
- Injection molded for clarity.
- Includes windshield support.

NEW

ULTRA LOW WINDSHIELD

Radien² (except Deep Snow)

860202624

- Ultra low height 8" (22 cm) in length.
- Additional wind protection with integrated style.
- Injection molded for clarity.
- Includes windshield support.

NEW

XL HANDGUARD KIT

Radien², Radien, Radien-X





- Provides additional wind protection for the rider's hands while allowing good vision on the trail.
- The complete kit features clear, larger deflectors, black/grey colored interchangeable caps, and holding arm.
 - •Stylish design.
- •Compatible with Pivoting Mirror Kit For Handguards (860200893).
- Sold in pairs.
- •Does not fit with Medium to Ultra High Windshields with side deflectors (fixed or adjustable).

NEW

WINDSHIELD SIDE DEFLECTOR **ADAPTERS**

Radien² (except Deep Snow)

860202784

• Includes adapters for assembling windshield side deflectors (860202437 and 860202469).



WINDSHIELD SIDE DEFLECTORS

Radien² (except Deep Snow)

860202469

- · Added wind protection for use with low height windshield.
- Side Deflector adapters (860202784) required for installation.



WINDSHIELD SIDE DEFLECTORS

Radien² (except Deep Snow)

860202437

- Added wind protection that works with windshield mounted mirrors also
- Used with Medium height windshield.
- Reguires windshield adapters (860202784)

• Required for windshields medium height and up.

NEW

WINDSHIELD SUPPORT

Radien² (except Deep Snow)

517307974



ADJUSTABLE WINDSHIELD HIGH TO EXTRA HIGH

Radien / Radien-X

860201782



- Quickly change your level of wind protection with the flip of a lever.
- Compatible with Glove Box Extension (860201523).
- Adjustable range of 58.5 cm to 68.5 c).
- Side deflectors (860201910) and windshield support (517306183) required for installation.



Radien / Radien-X

860201493



- Quickly change your level of wind protection with the flip of a lever.
- Compatible with Glove Box Extension (860201523).
- Adjustable range of 48.5 cm to 58.5 cm.
- Side deflectors (860201910) and windshield support (517306183) required for installation.

ADJUSTABLE WINDSHIELD LOW TO MEDIUM

Radien / Radien-X



- Quickly change your level of wind protection with the flip of a lever.
- Compatible with Glove Box Extension (860201523).
- Adjustable range of 14.37 cm to 43 cm.
- · Windshield support (517305749) included.

WINDSHIELD, EXTRA HIGH Radien / Radien-X 860202257 • 63,5 cm high. • Provides maximum wind protection. • Includes side deflectors and windshield support kit. WINDSHIELD, MEDIUM Radien / Radien-X 860201547 • 43 cm high. • Includes windshield support. WINDSHIELD, MEDIUM 860201864 Radien / Radien-X • 43 cm high. • Includes side deflectors and windshield support kit. WINDSHIELD, LOW Radien / Radien-X 860202262 • 36 cm high. • Includes windshield support. WINDSHIELD, ULTRA LOW 860201259 Radien / Radien-X • 20 cm high. • Sporty and aggressive look. • Windshield support not included. 517306183 • Black WINDSHIELD SUPPORT Radien / Radien-X • For medium and higher windshields



 $\begin{array}{l} Radien^2 \, / \, Radien \, / \, Radien \text{-X} \\ REX \, / \, REX^2 \end{array}$



- Perfectly integrated design and style.
- \bullet Mirrors fold away when not in use for easy storage or when covering vehicle.
- Sold in pairs

MIRROR KIT 619400009



• Sold individually.

MIRROR KIT Radien / Radien -X 517306490

• For extra high windshield.

WINDSHIELD SIDE DEFLECTORS

Radien, Radien-X

860201910

• For medium and high windshields provide added protection and warmth.

• Compatible with Windshield-Mount Mirrors (860200893)



Radien² / Radien / Radien-X REX / REX²

860201591 • Black

- Designed to withstand roll-overs and tough boondocking conditions.
- Feature smaller size deflector made of flexible material.
- Mounts feature a flexible base.
- \bullet Fits with Pivoting Mirror Kit for Handguards (860200893).



HANDLEBAR AIR DEFLECTORS

Radien² / Radien / Radien-X

REX / REX²

860201383



- Design delivers better protection and great style.
- Comes with Black/Grey colored caps.
- Appropriate for trail riding.
- · Sold in pairs.
- Does not fit with medium to ultra high windshields.

AIR DEFLECTOR EXTENSION KIT

Radien / REX / REX²

860200781





Vehicles with Transparent Handguards 860201383

- Semi-rigid, won't collapse at high speed.
- \bullet Delivers additional hand protection from the elements.
- Can be installed and removed in seconds.

HANDLEBAR PAD

Radien² / Radien

860201680



• For vehicles without grab handle

Radien² / Radien / Radien-X

860202207



- Ultra warm muffs with faux-fur liner for extreme cold conditions.
- Thermoformed constrution allows muffs to keep their shape and provides more space for hand movement.
- · Robust attachment system with magnetic opening and closure.
- Large transparent section allows

• Easy to install and remove with gloves on.

- visibility of control switches.
- · Note: Never use handlebar muffs with finger throttle lever.
- Does not fit vehicles with large handlebar pad and/or mirrors.

HANDLEBAR MUFFS

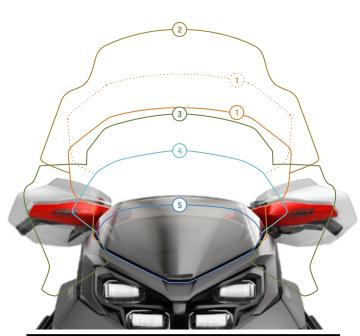
Radien / REX / REX² / XU

619590211



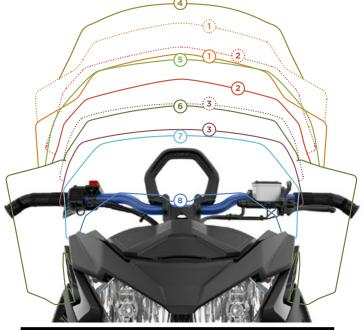
- Ultra warm handlebar muffs with fleece liner.
- Designed for extreme cold conditions.
- Easy to remove in warmer weather.
- Can be used on handlebars with or without handguards and mirrors.
- Inner skeleton allows muffs to keep their shape and gives more space for hand movement.
- Transparent section allows visibility and easy manipulation of control switches.
- · Does not fit vehicles with large handlebar pad and/or mirrors.

EASILY CHOOSE YOUR IDEAL WINDSHIELD



ADJUSTABLE WINDSHIELDS	Lowest Position	Highest Position
1 HIGH TO ULTRA HIGH	17" (44 cm)	21" (54 cm)

WINDSHIELDS	Height
2 ULTRA HIGH	25" (64 cm)
3 MEDIUM	17" (44 cm)
4 LOW	16" (40 cm)
5 ULTRA LOW	8" (22 cm)



ADJUSTABLE WINDSHIELDS	Lowest Position	Highest Position
1 HIGH TO EXTRA HIGH	58.5 cm	63.5 cm
2 MEDIUM TO HIGH	48.5 cm	58.5 cm
3 LOW TO MEDIUM	37 cm	43 cm

WINDSHIELDS	Height
4 ULTRA HIGH	27.5" (70 cm)
5 HIGH	23" (58.5 cm)
6 MEDIUM	17" (43 cm)
7 LOW	14" (36 cm)
8 ULTRA LOW	8" (20 cm)

BUMPERS

EXPLORER² FRONT BUMPER



Radien² 860202714

• Redesigned to match the Radien² look and to give unique visual impact with high-end, black/platinium silver powder-coat.

- · Large protective surface gives extra protection for your snowmobile.
- Easy bolt-on installation.

860202717 • 3500 860202718 • 3700

860201912 • Black

860202135 • Sunburst Yellow/Black 860201787 • Race Orange/Black 860201788 • Viper Red/Black 860201681 • Black/Black

860201474 • White/Black

· Works with all skid plates.

860202710 • 3700 • Short tunnel

860202711 • 3900 • Short tunnel

860202712 • 4100 • Short tunnel

NEW

EXPLORER² REAR BUMPER



• Redesigned to match the Radien² look and to give unique visual

- impact high-end, black/platinium silver powder-coat. • Increases the rigidity, protects and strengthens the rear part of the tunnel.
- Easier to install with its premarked chassis.
- Raised handle for better grips when riding in deep snow.
- Places for binding straps.

Radien²

SAFARI FRONT BUMPER



- 860202009 Radien • Prevents damages and keeps the snowmobile from climbing on
- top of another in the event of an impact from behind. • Provides extra protection and increases the safety of riders and passengers.
- Designed specially for rental use.



860201949 • White 860201957 • Viper Red 860201958 • Race Orange 860201959 • Sunburst yellow 860201960 • Manta Green Radien / Radien-X 400 mm

EXPLORER FRONT BUMPER



• Provides additional protection.

Radien

• Gives the vehicle an attacking expression.

ADVENTURE FRONT BUMPER



- Makes a visual impact and provides added protection.





XC FRONT BUMPER

Radien / Radien-X 400 mm

860201615 • Black



- Add extra protection and attitude with this bumper.
- Perfect integration with or without a skid plate.
- Lightweight cast aluminum heat-treated construction.

		860201858 • Viper Red 860201859 • Race Orange 860201444 • Black
FRONT BUMPER	Radien / Radien-X 400 mm	860201444 • Black 860201445 • White



• Easy-install bumper changes the appearance of your sled in minutes.

HEAVY DUTY FRONT BUMPER

Radien-X 500 mm Radien-X 600 mm

860201819



- Reinforced lightweight aluminum construction.
- Required for the installation of Front Bumper (860202120).
- Standard on Radien-X Commander & LTD, 69 Ranger & LTD, 59 & 69 Ranger Alpine models.

WRAP AROUND FRONT BUMPER

Radien-X

860202120 • Black 500 mm & 600 mm 860202263 • Orange 500 mm & 600 mm 860202254 • 400 mm & 500 mm Xterrain Brutal





• 860202120 needs the HD front bumper 860201819 if not as an standard.

FRONT BUMPER CROSS SUPPORT

Radien-X

860202479



- Adds additional side impact protection.
- Provides place to attach additional lights.
- Use with Front Bumpers 860202120 and 860202254

860202189 • Black

860202228 • Orange 600 mm

860202190 • Black

860202495 • Orange 500 mm

860202255 • Black 400 mm

WRAP AROUND SIDE BUMPER



• Protects side panels while still allowing access to them.

- Radien-X 500mm & 600mm models need front bumper 860202120 (Brutal uses 500 mm side bumper and needs front bumper 860202254, but HD bumper is not required).
- Radien-X 400 mm models need also front bumper 860202254.



		860201950 • 3700 • White 860201952 • 3700 • Black 860201954 • 3700 • Viper Red 860202007 • 3700 • Manta Green 860202099 • 3700 • Sunburst Yellow
PLORER REAR BUMPER	Radien / Radien-X 400 mm	860201951 • 3900 • White 860201953 • 3900 • Black 860201955 • 3900 • Viper Red 860202008 • 3900 • Manta Green 860202100 • 3900 • Sunburst Yellow

EXPLORER REAR BUMPER

• Protects the rear part of the tunnel.

• Multiple attachment points to attach cargo to the tunnel.



860201683 • Black. 860201684 • Orange / Black.

For Xtrim RE and Rave RE models (2020 ->)

860201685 • Black.

For Rave RE (until 2019) and Rave Enduro.

ADVENTURE REAR BUMPER

Radien

• Matches the Adventure front bumper.

- Stunning style and construction.
- Made of lightweight stacked aluminum plates..

REAR BUMPER FOR SHORT TUNNEL

Radien²

860202630 • 3700 860202631 • 3900 860202632 • 4100

- Easy-install bumper changes the appearance of your sled in minutes.
- Also reinforces the tunnel.



HITCH BUMPER FOR SHORT TUNNEL

Radien²

860202647 • 3700 860202646 • 3900 860202648 • 4100

- Required for hitch use (hitch 860201381) and towing for short tunnel.
- Easy mounting with no cutting.
- Also reinforces the tunnel.



860201250 • Radien² 3700 Xterrain, BoonDocker RE 3700 (until 2021)

860201424 • For BoonDocker RE 3900 and Xterrain RE 3900 (until 2021)

860201433 • For Rave RE (until 2019)

860201471 • For Xtrim RE and Rave RE (2020->)

Radien², Radien

HITCH BUMPER

- Heavy-duty aluminum bumper for hitch applications.
- Easy attachment with no cutting or drilling.



TOWING

C-TYPE HITCH

Radien² Deep Snow

860201381



• Heavy-duty C-type hitch works in conjuction with hitch rear bumper.

860202116 • models with a hitch bumper

860202117 • models with a Explorer rear

bumper (not illustrated)

Radien² / Radien / Radien-X REX / REX² /

860202258 • Radien-X models without rear bumper (not illustrated)

TOW HITCH J-HOOK



• Easy-to-use, sturdy hook for towing applications.

Does not fit for 2018-2021 BoonDocker DS models, any 2022 BoonDocker models or 2023-24 Shredder models.

MULTIMOUNT WINCH KIT

Radien-X 500 mm Radien-X 600 mm

860202097



• Ergonomic clutch handle.

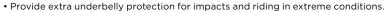
- Rugged all-steel gears and bushings, provides more torque and longer life.
- Can be mounted on the side of the tunnel while riding.
- Can be mounted in front or rear while using. Includes cable to allow front mounting on HD front bumper (860202120 or 860202254) and rear mounting to vehicle's hitch.
- Automatic 100% load-holding brake.
- Sealed solenoid for all weather protection.
- Corded 10 ft. (3m) weather sealed hand-held remote.
- Pulling strength capability of 2,000 lb (907 kg).
- Synthetic rope.Onepiece rope guide.EC Compliant.

SKID PLATES, PROTECTORS & REINFORCEMENT

BRAKE AND CHAINCASE PROTECTORS

Radien², Radien and Radien-X 400 mm with long chaincase

860202765 • Rave (short chaincase) 860202780 • Xterrain (long chaincase)



- 2 mm steel, powder coated black.
- Easy to mount to the frame with screws, chassis premarked for easy installation.
- Compatible with the skid plate.
- Set includes protectors for left and right.



NEW

SKID PLATE

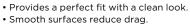
Radien² (except Deep Snow)

860202797 • Black

860202798 • White

860202799 • Viper Red





- 4 mm thick high impact resistance polypropylene plastic for durability.
- Reduced installation time no need for vehicle disassembly, chassis premarked.
- Compatible with Brake and Chain Case Protectors 860202765 and 860202780



HEAVY-DUTY AIR INTAKE FILTER KIT

Radien² Deep Snow

860202459

860202748 • replacement filters



- Filters prevent water intrusion and snow buildup.
- Designed in 2 parts, one fixed and the other removable.
- The fixed part has a filter to prevent debris from entering the air inlet if the removable part gets damaged.
- Quickly replace the upper filter in the event of damage without tools.
- · Replacement for stock filters.
- · Not compatible on Radien models.

SKID PLATE

Radien² Deep Snow

860202586 • Viper Red 860202417 • Black 860202423 • Manta Green 860202418 • Neo Yellow 860202603 • Catalyst Grey

• Narrower than a Full Body, but wider than an Extreme skid plate in size - good blend of protection and agility.

- Smooth surfaces also reduce drag.
- Improved easy assembly without disassembly.
- Chassis is premarked for easy installation.
- 4 mm thick high impact resistance polypropylene for durability.
- · Attachment kit included.

BRAKE AND CHAINCASE PROTECTION

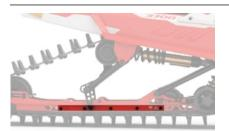
Radien² Deep Snow



- Extra underbelly protection.
- Protects components such as brakes and chaincase from impacts.
- Available for models with long chaincase.
- Compatible with skidplate.

FULLBODY SKIDPLATE	Radien	860202584 • Viper Red 860202023 • Cyan 860202024 • Race Orange 860201647 • Manta Green 860201646 • Sunburst Yellow 860201631 • Black 860201642 • White
	 Injection molded plate with smooth bottom surface to reduce drag. 4mm thick high impact resistance polypropylene for durability. Wide shape for full protection and maximum flotation. Attachment kit included. 	
REAR SKIDPLATE	Radien	860202067 • For long chaincase 860202303 • For short chaincase
	Extra underbelly protection. Protects components such as brakes and cha Available for models with fullbody skid plate.	
HEAVY-DUTY SKID PLATE	Radien-X 400 mm	860201867 • White
4444	 Full coverage skid plate. Maximum extra wide protection for tough conditions. Injection molded assures a perfect fit and easy installation. Attachment kit included. 	
HEAVY DUTY SKID PLATE	Radien-X 500 mm	860202314 • Black 860202313 • Red
	 Injection molded plate with smooth bottom surface to reduce drag. Wide shape for full protection and maximum flotation. Attachment kit included. 	
HEAVY DUTY SKID PLATE	Radien-X 600 mm	860202176
	Injection molded plate with smooth bottom s Wide shape for full protection and maximum Attachment kit included.	=

RAIL REINFORCEMENT



Radien² Deep Snow

- Increases rail strength and longevity.
- Reinforcements are installed inside the rails.

860202611

• Standard on Shredder RE models

RAIL REINFORCEMENT

Radien

860201870 • PPS² rear suspension 860202462 • PPS³ rear suspension



• Fits all Radien models with PPS² or PPS³ rear suspension.

BRAKE RESERVOIR PROTECTOR

Radien² / Radien (only models with standard controls on handlebar)

860202171



- Increases impact protection for the brake reservoir.
- Window to see fluid level.
- Cast aluminum construction.
- \bullet Stock on 2022 BoonDocker RE & DS models and 2023-2024 Shredder RE & DS models.

SNOWFLAP EXTENSION

Radien²

860202567



- Removable snowflap extension that helps engine cooling in hardpack, low & icy snow conditions when installed.
- Stows on the tunnel when not in use.
- Installs on the stock lightweight snowflap of Shredder models with short tunnel.
- Compatible with stock and hitch bumpers.
- Light or heavy-duty Rear bumper required.

LINQ REMOVABLE SNOWFLAP

Radien



- Innovative way to remove snowflap.
- Can be installed with stock flap.
- Stows on the tunnel when not in use.
- Does not fit on Boondocker RE & DS and Xterrain RE (2022 and up).

ERGONOMICS

ADJUSTABLE BRAKE LEVER



Radien², Radien & Radien-X Xterrain

860202222

- · Toolless design adjusts easily .
- Shape and size is optimized for 1 or 2 fingers.
- Total adjustment range of 20 mm/0.8 inches.
- Up to 15.5 mm/0.6" closer or 4.5mm/0.18" farther away vs. standard lever.
- Stock on Radien² Shredder RE & DS and Rave RE & Enduro models.

PERFORMANCE SMALL DIAMETER **HANDLEBAR**



Radien²

860202722

- Narrow design used for more agile precise maneuvers found in mountain applications or in trail applications ideal for smaller hand grip.
- Smaller diameter providers a lighter, easier grip.
- 20 mm (0.79 in) grip, 22 mm (0.87 in) clamper diameter at riser.
- · Less hand fatigue.
- · Grips included.

FIXED TOE-HOLD

Radien² Rave & Xterrain / Radien (Deep Snow)

860202066



- Fixed toe-holds for control and leverage when boondocking.
- Fits for 3500 length tunnel and longer.

ADJUSTABLE TOE-HOLDS

Radien² (Deep snow)

860201717



- Die-cast aluminum part.
- Allows user to adjust toe-hold position for different riding styles and control.
- Foldable to ease floorboard access.
- Adjustable 7.6 cm rearward and 3.8 cm upward.
- Forward/backward and top/down adjustments.

ADJUSTABLE RISER



Radien² / Radien

860201589 • 150-210 mm. Fits on Deep Snow

860201590 • 125-160 mm. Fits on Radien, Radien² Deep Snow, Rave and Xterrain. Does not fit Xterrain Turbo.

• For straight handlebar.



860201428 • 190 mm. Works with all stock wiring and cables. Fits on BoonDocker models

860201632 • 165 mm. Cable included. Fits on Rave RE and Xtrim RE models

860201427 • 120 mm. Works with all stock wiring and cables. Fits on Rave RE and Xtrim RE models

EXTENSION KIT



• For straight handlebar.



FIXED RISER BLOCK

Radien² / Radien

860201874



• 90 mm high

HANDLEBAR GRIPS

Radien² / Radien / Radien-X

860201878 • Black



• Aggressive pattern for extra grip.

• 2 pieces.

SIDE SUPPORT FOOT KIT

Radien² / Radien

860201876



• Cast aluminum outer support for riders that use their feet to push in corners, or desire a more locked feel.

RS HOOD KIT

Radien

860202244



- Lightweight hood (only for Racing purposes).
- Polypropylene construction.

GRAB HANDLE LOW

Radien² / Radien / Radien-X



- Provides more freedom of movement in active riding.
- Not compatible with Handlebar Bag (860201565).

RAVE 120 & 200 ACCESSORIES

LOW WINDSHIELD

Rave 120 & 200

860202570



- Low height 36 cm high.
- Offers protection with integrated style.
- Thermoformed molded for clarity.

PIVOTING MIRROR KIT FOR HANDGUARDS

Rave 200

860200893



• Perfectly integrated design and style.

- Mirrors fold away when not in use for easy storage or when covering vehicle.
- · Sold in pairs.

CARBIDES

Rave 120 & 200

860202555



• 7/16" flat top runner with 4" of 60 degree turning carbide (Woodys).

• Sold in pairs.

HEAVY-DUTY SPRING KIT

Rave 120 & 200

860202629



• Higher capacity springs for larger riders.

• Maintain handling and comfort as riders grow.

REAR WHEEL KIT

Rave 120 & 200

860202628 • Rave 120 860202610 • Rave 200



- \bullet Additional wheels for the rear suspension for low snow conditions.
- Includes wheels and mounts.

FLEXIBLE HANDGUARDS

Rave 120 & 200

860201591



- \bullet Designed to with stand roll overs and tough boondocking conditions.
- Feature smaller size deflector made of flexible material.
- Mounts feature a flexible base.
- Fits with pivoting Mirror Kit for Handguards (860200893).

COVER

Rave 120 & 200



- Cover fits Youth model sleds.
- Quick release buckles for easy, gloved-hand operation.
- RAP clip intuitively connects to the tunnel for easy installation.
- Added protection while transporting sleds.

59 RANGER & 69 RANGER ALPINE ACCESSORIES

HILL BRAKE

59 & 69 Ranger Alpine

860202078 • 69 Ranger Alpine 860202364 • 59 Ranger Alpine



• Advanced hill brake application for safe stopping on steep hills.

• Specifically designed for 69 Ranger Alpine model.

BEACON BAR

59 & 69 Ranger Alpine

860202395



• Sturdy bar for lights (lights not included).

WORKING LIGHT KIT

59 & 69 Ranger Alpine

860202084



• Working light and warning lights for beacon bar (beacon bar not included).

WARNING LIGHTS

59 & 69 Ranger Alpine

860202496



- 1
- Includes 2 LED lights to be installed at front and 2 at rear of the snowmobile.
- Control of the lights needs Working Light kit 860202084.



59 & 69 Ranger Alpine

860202312



• Push the button warning signal.

A-ARM WIDENING KIT

59 & 69 Ranger Alpine



- Provides more stability when turning on steep slopes.
- Adds 200 mm of width to the front suspension.

1+2 SEAT 59 & 69 Ranger Alpine 860202502



• 2 up seat specifically designed for 59 & 69 Ranger Alpine model, allowing you to ride 3-up.

CARGO BOX



69 Ranger Alpine 860202080 • 69 Ranger Alpine

- Large cargo box, 180 L for mounting on the rear rack.
- For 59 Ranger Alpine use Rear deck 860202415 to add possibility to use big LinQ Cargo boxes 860202416 and 860202085.

SKI & SNOWBOARD RACK

69 Ranger Alpine

860202082



• Rack for two pairs of skis and a snowboard.

SUSPENSION

FRONT SUSPENSION LFS KIT

Radien

860201588



• Adjustable width 975 mm - 1,019 mm.

• Includes KYB 36R shocks and springs.

KYB 36 R FRONT SHOCK KIT

Radien-X

860202370



• For 996 mm ski stance.

· Aluminium shocks with rebound adjustment.

FRONT SHOCKS - FOX LIGHTWEIGHT **FLOAT 3 EVOL QS**

Radien BoonDocker DS Radien² Shredder RE & DS

860202277



- Two separate air chambers replace coil springs and offer multiple tuning options.
- The QS3 adjustments offer 3 positions for easy and quick compression and rebound adjustments.
- **FEATURES:** • Optimized lightweight shock design.
- One piece, aluminum mounting hardware.
- High-flow velocity-sensitive damping.
- Internal groove position sensitive technology.
- Fully rebuildable and re-tuneable.
- Ski stance: 921 mm

FRONT SHOCKS - FOX† LIGHTWEIGHT 1.5 ZERO QS3-R

Radien BoonDocker DS Radien² Shredder RE & DS

860202275



- The newest version of FOX's renowned lightweight shocks and springs to fit deep snow sleds.
- They feature QS3 three position adjustment for quick, easy compression and rebound adjustments and fit S-36 front suspensions.
- **FEATURES:**
- Optimized lightweight spring & shock design.
- FOX ice scraper technology (FIST).
- One piece, aluminum mounting hardware. · High-flow velocity-sensitive damping.
- Internal groove position
- sensitive technology.
- Fully rebuildable and re-tuneable.
- Ski stance: 921 mm

CURVED A-ARMS

Radien² / Radien / Radein-X

860201679 • 921 mm 860202345 • 996 mm



- Redesigned to be more effective.
- Provides more clearance for less drag in deep snow.
- Reduces damage from objects hidden below the snow.
- Quick-disconnect sway bar kit included.

EASYRIDE REAR END LOCKING PIN

Radien-X 400 mm Radien-X 500 mm 860201948 • Radien-X 500 mm 860202068 • Radien-X 400 mm



• The simple mechanism makes it easy to lock and unlock the Easyride rear end movement for different application needs.

COVERS

ROC SLED COVER

Radien²

860202612 • No windshield to low.



- Ride On Cover (ROC) System fits Radien² deep snow sleds.
- Quick release buckles for easy, gloves on operation.
- Updated Rear clip for easier installation and removal.
- Easy handlebar access for moving sled while covered.
- Ride on or off a trailer or sled deck while covered.
- · Added protection while transporting sleds.

SLED COVER

SLED COVER

Radien² (except Deep Snow), Radien

860201535 • No windshield to medium. Fits

with one up seat.

860201534 • With medium windshield.

Fits with one and two up seats.

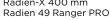


• Provide protection for your snowmobile.

• Easy to install and stays on even in hard wind.

Radien-X 400 mm

860201868 • With medium and higher windshield. Fits with one up seat. 860201869 • Does not fit on vehicles with extra high windshield. Fits with one and two up seats.



- Provide protection for your snowmobile.
- Easy to install and stays on even in hard wind.

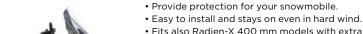


SLED COVER

Radien-X 400 mm & 500 mm

860201996 • Fits with one up seat.

860201997 • Fits with one and two up seats.



• Fits also Radien-X 400 mm models with extra high windshield



COVER, WHITE

Radien-X 500 mm & 600 mm

860202486



- Provide protection for your snowmobile.
- Easy to install and stays on even in hard wind.
- Fits with one and two up seats.

COVER Radien-X 600 mm 860202252



- Provide protection for your snowmobile.
- Easy to install and stays on even in hard wind.
- Fits with one and two up seats.

LIGHTWEIGHT COVER Radien-X 860202379



- Compact, lightweight and packable.
- Covers front lights, handlebar, cluster, glovebox and seat area.

COVER COMPATIBILITY

SKU	DESCRIPTION	COVER	COVER BRAND			WINDSHIELD			SEAT WIDTH		
		Lynx	None	None	Low	Medium	High	1+1	16"	20"	24"
860202612	Ride On Cover (ROC) System	•		•					•		
860201535	Sled cover	•		•	•	•			•		
860201534	Sled cover	•		•	•	•		•	•		
860201868	Sled cover	•				•	•		•		
860201869	Sled cover	•				•	•	•	•		
860201996	Sled cover	•					•		•	•	
860201997	Sled cover	•				•	•	•	•	•	
860202486	Cover white		•	•	•	•	•	•		•	•
860202252	Sled cover	•						•			•
860202379	Lightweight cover	•									
860202585	Sled cover	•									

TRAILING & COVERS

SUPERGLIDE II PRO

860201216



- No more ripping up the plywood on your trailer.
- · Allows skis to glide with ease.
- Traction knobs incorporated for better traction.
- Exclusive venting, protects the deck of your trailer from moisture damage.
- Total length of 6 m.

SUPERGLIDE II WIDE

860201592



- Allows sled skis to glide with ease.
- Specifically designed traction knobs provide improved traction for your feet.
- Oval mounting channels and custom shoulder screws prevent warping by allowing for expansion and contraction that results from varying temperature.
- Exclusive venting: protect the deck of your trailer from moisture damage.
- Each box contains 8 pieces (343 mm x 749 mm).
- Comes with 72 specially coated screws with grommets.
- Total lenght of 6 m.

SUPERGLIDE EDGE RAIL TRIM

860201217



To secure Superglides on ramps or decks leaving an encapsulated finished edge

SUPER TRACTION GRID

860201593



- Super Traction Grids' strategic grid pattern provides incredible grip and accomodates all snowmobile tracks, even with paddles or studded.
- Each box contains 4 pieces (209 mm x 762 mm) and hardware.

BRP STRAPS

295100389 Ratchet Lock 860200447 Ratchet Lock



Heavy-duty cargo straps. Adjustable length between 0.3 m and 1.5 m, hooks at both ends.

SUPERTRAC KIT

860201413 • 12" (30 cm) 860201414 • 24" (61 cm) 860201415 • 48" (122 cm)



Includes: 1 piece Supertrac, 1 Supertrac deck hook, 2 end caps and all mounting hardware.

T-STYLE DECK HOOK

860200995



SUPERTRAC DECK HOOK

860201416



- For Supertrac.
- Adjustable and removable hook

SCREW STYLE DECK HOOK

860200994



- Most common.
- Comes standard with front Superclamps.
- Screws into the existing hole where you would screw the old style bar and crank into or make your own holes

SUPERCLAMP II

860200950



- Innovative trailer tie-down system.
- Silicone rubber pads to protect your skis.
- \bullet Front and middle handles allowing easy manoeuverability.
- Pad lock compatible, becomes a theft deterrent.
- Tension adjustment knob fits all snowmobiles.
- Comes with screw style deck hook

SUPERCLAMP REAR WITH SUPERTRAC

860201425



- Snowmobile tie-down system for rail.
- Silicone rubber pads to protect snowmobile suspension skid.
- Tension adjustment knob fits all snowmobiles.
- 300 mm Supertrac kit included.
- Pad lock compatible, becomes a theft deterrent.

SKIS

BLADE XC+ SKIS

Radien² / Radien / Radien-X / REX²

Radien² / Radien / Radien-X

/ REX / REX² / XU

860202460 • Black 860202498 • Viper Red 860202613 • White



The Blade XC+ ski is longer, narrower and lighter than its predecessor and it provides great stability. Thanks to its renewed structure, the ski maintains its qualities in variable snow conditions consistently.

860201655 • Black

860201656 • Sunburst Yellow

860201657 • Blue

860201658 • Lime Green

860201659 • Manta Green

860201660 • Red 860201661 • White

860201662 • Grey

860201946 • Race Orange

BLADE XC SKIS



It is the perfect combination of flotation in deep snow and sharp steering on hard packed snow. Sold in pairs.

505073107 • Yellow 505073108 • White 505073388 • Lava Red

Radien² / Radien / Radien-X / REX / REX² /

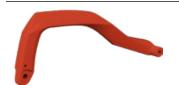
505073513 • Orange 505073651 • Race Orange

505073665 • Sunburst Yellow

505073109 • Viper Red

505072976 • Black

BLADE SKI HANDLE



• High-density colored polyethylene loops.

860202265 • Cyan

860202011 • Black

860202012 • White 860202013 • Viper Red

860202015 • Sunburst Yellow

860202016 • Manta Green

860202017 • True Blue

860202019 • Race Orange

BLADE DS+ SKIS



The Blade DS+ ski improves the handling of the Lynx snowmobiles in deep snow. The long, redesigned ski makes the snowmobile more predictable to steer, even when turning in deep snow, and it improves handling when side hilling.

BLADE DS+ LINER KIT



Radien² / Radien / Radien-X / REX²

Radien² / Radien / Radien-X / REX²

860202020 • Symmetric 860202734 • Asymmetric

- Ski liners for the Blade DS+ ski.
- Full wide symmetrical version for extreme deep snow applications.
- Sold in pairs.

BLADE DS+ CARBIDE RUNNER

860201044



CARBIDE RUNNER KIT

860202518

860200578 • more aggressive carbides



• Fits for Blade DS, DS+ and XC+ skis.

UNIVERSAL

LYNX SHOVEL WITH SAW

Radien² / Radien / Radien-X / REX² / XU

860201918



- Design with better cutting edge.

- Features integrated saw handle.
 Blade flips 90° to pull snow away.
 Can be dismantled for easy storage.

LOCKABLE FUEL CAP

619590085



Lockable to protect your fuel.

BRP TOOL KIT

Radien / Radien-X

860202029



- Casing fits perfectly in Deep Snow Seat Box with or without battery (860202028 and 860202668).
- Features high quality tools.
- Stainless steel open end wrenches; 8-10mm, 10-13mm, 12-14mm, 15-17mm, 16-19mm.
- 1/4 drive ratchet with 4" extension, hex 8 10 13 -16, torx 25 - 30 - 40, allen 4 - 6 - 8, philips #2.
- Long nose vice grip.



PULLING STRAP

Radien / Radien-X Radien²

860202382



- Save your back and get unstuck the easy way.
- Lightweight, compact, affordable.
- Extremely robust material.
- · Available in red only.
- 2 per pack.

RACING BRAKE PADS

619690016



FISKARS AXE NORDEN WITH LEATHER COVER

860202576 • include leather protective case



Norden's N12 splitting ax is made in Finland. It combines durability, perfect blade and shank balance, advanced blade shape and an extremely sharp angle that together maximize product performance. The shaft of the ax is made of high quality hickory wood, which gives it a natural look and feel. Comes with a leather protective case. Fits perfectly in the ax holder of the large 135L Cargo Box 860202085.

FISKARS GARDEN SAW L SW75

860202578



The Xtract ™ garden saw (L) SW75 is a very efficient saw specially designed for fresh wood. Fiskars Xtract ™ saws have a retractable blade mechanism and a fixed belt loop, so the saw can be carried and stored safely. The hollow handle allows the blade to be stored inside the handle during transport. Can be attached to a large 135 L Cargo Box 860202085.

FISKARS SPLITTING AXE X11

860202577 • include leather protective case



The X11 splitting ax is a handy tool for splitting smaller timber with a diameter of 10-20 cm. Easy to use with just one hand. Also excellent for making campfire lighters. Fits perfectly in the ax holder of the large 135L Cargo Box 860202085.

COOLING

NEW

ICE SCRATCHERS



Radien Radien²

860202330

- Rail mounted design fits all Radien and Radien² sleds.
- \bullet Provides additional cooling in hard and icy conditions.
- Double coil allows use in reverse without damage.
- Can be stored along the rail when not in use. Replaceable tips.

ICE SCRATCHERS



860201728



• Stock on all Shredder models (2023 and up) and BoonDocker DS models (2022 and older).

AIR RADIATOR KIT

Radien Radien-X 400 mm

860201860



- Provides additional cooling in extreme conditions.
- For 600R and 850 E-TEC engines (electric start is required when assembling).
- For 600 EFI engine (515179331 and 515178537 wiring harnesses reguired for installation).

FRONT RADIATOR KIT

Radien-X

860202465



- Provides additional cooling in extreme conditions.
- For all vehicles with Turbo R engine.

WHEEL KIT Ø147MM

Radien-X Commander

860202730



Wheel kit for Commander improves cooling for slides when driving in icy conditions

ELECTRICAL

NEW

LED SIGNAL LIGHTS

Radien², Radien

860202619





- LED Signal light changes color mode.
- · Includes a switch to change modes.
- Signals other riders on the trail.
 - -Mode 1 white running light (default mode).
 - -Mode 2 amber (left side only): Riders behind
 - -Mode 3 green (left side only): Solo rider/end of group
 - -Mode 4 both sides flash amber: Caution/hazardous situation
- Compatible with flexible, transparent or XL handguards.
- Retains stock color cap.
- Sold in pairs.
- Requires Retrofit Harness (860202740) for installation on Radien models.

NEW

RETROFIT HARNESS

Radien, Radien-X

860202740

- Adapter to power Radien² accessories on Radien vehicles
- Converts the 2-pin connector to 3-pin.
- Auxiliary LED Light (860202429) on Radien requires Harness (515178153).

NEW

XPS CARE GLASS SCREEN PROTECTOR FOR 10,25" COLOR TOUCHSCREEN DISPLAY

Radien²

860202680



- Made from the Highest Quality Tempered-Glass with 100% Bubble-Free Adhesives for easy installation and no residue when removed.
- 0.3mm 9H Hardness Anti-Scratch, Anti-Fingerprint, Bubble Free
- 99.99% HD Clarity and Maintains the Original Touch Experience
- Hydrophobic and Oleo-phobic coatings protect against sweat and oil residue from fingerprint.
- Anti Glare
- Works with Gloves

NEW

EMBEDDED MAPS - RETROFIT

Radien² 2023 models

860202727



 Update a 10.25" Color Touchscreen Display with embedded maps and GPS tracking so riders can see their position at all times.

NEW

HEATED VISOR KIT WITH PLASTIC CAP

Radien², Radien, Radien-X

860202338



- Easy install plug-in for visor kit or heated accessories.
- Wiring harness included.
- Standard RCA plug.

NEW

HARNESS EXTENSION FOR CELLPHONE HOLDER AND USB PLUG

Radien, Radien-X

515178153

• Required for Cellphone holder 860202372 and USB intelligent Power Outlet Kit 860202433 when installed on Radien and Radien-X models.

E-LINQ	Radien ²	860202354
	Combines both DESS cord and heated visor/accessory cord into one. Converts standard DESS cord into a powered cord. Easy and quick magnetic connection that self locates. Reduces chances of a broken connector.	Increases freedom of movement with less cords. Works with any electric helmet and 12V heated visor. Maintains power connection 100% of the time. Improved desing for easy installation. No more drilling required.
E-LINQ	Radien / Radien-X	860202131
The state of the s	 Combines both DESS cord and heated shield Same type of magnetic connector as used on Easily converts standard DESS cord into a por Increases freedom of movement. Easy and quick connection that self locates. Works with any 12V heated shield. 	OXYGEN helmet.
LEARNING KEY	Radien-X	860201872
	For vehicles with Radien-X platform and Rota	x 4-stroke engines.
RF DESS SPARE KEY	Radien / Radien-X / REX ²	515177742
	• (from 2015)	
AUXILIARY LED LIGHT	Radien Radien²	860202429
	 Riser mounted adjustable auxiliary light for deep snow sleds. Provides 1375 extra lumens of light. Weighs 540 grams. Flips up when needed and folds down out of the way when not in use to avoid damage. Integrated switch automatically shuts light off when folded down. 	 Operates with the high beam switch. Compatible on Radien² Shredder models, Compatible with ultralow windshield on Radien only. Compatible with Tall and Short Riser, but not compatible with Glovebox Extension. Harness 515178153 required on Radien platform BoonDocker models.
HIGH BEAM AUXILIARY LED LIGHT	Radien / Radien-X	860201956
		1

 \bullet Doubles the stock high beam output.

• Light covers more distance for great night visibility



LINQ WORKING LIGHT

Radien-X

860201849



- Convenient LinQ mount with swivel allows you to adjust as needed.
- Ultra bright 1000 Lumen output.
- Works when at idle.
- Requires 12V outlet (860201888).

AMBIENT AIR & ENGINE TEMPERATURE MODULE

Radien

860201362



HEATED VISOR KIT

Radien / Radien-X

860201283



• Wiring harness included.

BLOCK HEATER

Radien-X

860201980



- Improves starting in extreme cold temperatures.
- Fits only models with 600 ACE (2020->) 900 ACE and 900 ACE Turbo engines.
- Installation tool reguired (520002260, sold separately).

3W HEATER

Radien / Radien-X

515176786



CTEK BRP 5.0 CHARGER

Radien / Radien-X / REX / REX² / XU

860200997



12-VOLT PLUG FOR LINQ MULTIMOUNT PLATE

Radien-X 500 mm Radien-X 600 mm

860201888



- Standard 12V outlet for the rear of the vehicle.
- Especially for the LinQ Working Light (860201849).

RCA ADAPTOR PLUG KIT

Radien / Radien-X / REX² / XU

515176794



• Y plug power splitter lets you connect 2 heating components or 1 heater and 1 electrical visor.

USB INTELLIGENT POWER OUTLET KIT

Radien Radien²

860202433



- Power all your electronics with this easy to mount USB plug.
- Provides 1 USB A (QC*3.0) and 1 USB C (PD**) plugs.
- Power rate : 36 watts.

- Intelligent USB charger for a quick charge when battery is low.
- Installs inside storage compartment.
- Wiring harness included.
 *QC: quick charge
 **PD: power delivery

USB POWER OUTLET KIT

Radien / Radien-X

860201261



• Includes wiring harness.

POWER OUTLET

Radien / Radien-X

860201423



• Wiring harness included.

ELECTRIC STARTER KIT

Radien (vehicles with 600R and 850 E-TEC engines, without SHOT)

860201282



- \bullet Start your sled with the simple push of a button.
- \bullet Battery cover with support (860201720) also required.

REWIND STARTER KIT

Radien

860201410



12V OUTLET FOR SLEIGH

Radien² / Radien / Radien-X / REX / REX² / XU

860202468

• 12v outlet for sleigh rear- and brake lights

PARTS & PERFORMANCE

219703120 • BR9-ES

415128524 • 600 CARB & 800 P-TEK - BR9-ECS (Gap 0.8 mm)

415130430 • 600 H.O. E-TEC - PZFR6F 415129429 • 1200 4-TEC - CR8EKB 415129484 • 800R E-TEC - PFR7AB 415129670 • 600 ACE - MR7B18 415129944 • 900 ACE - MR8B18

415130154 • 850 E-TEC & 600R E-TEC - ILKR8Q 512059552 • 550F, 600RS - BR9ECS (Gap 0.5 mm)

512060029 • 600 CARB, 800R P-TEK - BR8ECS (Gap 0,8 mm)

NGK[†] SPARK PLUGS



- You'll see a difference with genuine NGK spark plugs.
- Solid steel terminal reduces the chance of arcing in the plug cap, which may interfere the electric component.
- A necessity in today's ignition system

415129406 • 593 HO including SDI 415129405 • 793 HO 415129854 • 800 E-TEC 2011 and prior 415129855 • 800 E-TEC 2012 and up 415129858 • 800R P-TEK and 800R E-TEC 2010 415129541 • 593 415129542 • 552 860202667 • 600R E-TEC

860202666 • 850 E-TEC

PISTON KIT



• Kit includes: piston, rings, piston pin, needle bearing and circlips.

REX, REX², XU 415129624 • 2011 (550F) 2011 to 2018 (600 & 600 E-TEC sea-level)

REX², XU 415129625 • 2012 (1200), 2012 to 2018 (600 E-TEC high altitude)

REX, REX2, XU

415129626 • 2011 to 2018 (800R P-TEK & 800R E-TEC) 415129627 • 2008 to 2010 (800R P-TEK & 800R E-TEC)

415129708 • 2011 and prior (1200), 2011 and prior (600 E-TEC high altitude)





- Includes: 1 Spring Cover Ass'y, 3 Rollers Ass'y, 1 Bushing (Siding Flange),
- 6 Slider Shoes, 6 O-Rings, 1 Circlip, 3 Cotter Pins & 3 Lever Axles

XPS LUBRICANTS AND CARE PRODUCTS

ENGINE OILS



XPS 2T E-TEC SYNTHETIC OIL

9779281 • 1 at / 946 ml 9779282 • 1 US gal / 3.785 L 9779283 • 2.5 US gal / 9.46 L 9779284 • 5 US gal / 18.92 L 9779285 • 55 US gal / 205 L Specifically engineered to meet the unique needs of Rotax.



XPS 2T SNOWMOBILE PREMIUM MINERAL OIL

9779277 • 1 US gal / 3.785 L 9779279 • 5 US gal / 18.92 L Powersport formula with premium antiwear and anti-corrosion additives.



XPS 2T RACING SYNTHETIC OIL

9779229 • 1 US gal / 3.785 L Specially designed for highperformance or racing engines.



SYNTHETIC BLEND OIL

9779649 • 1 US gal / 3.785 L Designed for all oil injection or pre-mix 2-stroke snowmobiles with electronic fuel injection or carburated engines.



XPS 4T OW-20 EXTREME COLD SYNTHETIC OIL

9779294 • 1 qt / 946 ml

9779295 • 1 US gal / 3.785 L 9779147 • 5 US gal / 18.92 L 9779148 • 55 US gal / 205 L EXTREME COLD engine oil is state-of-theart, developed for easier cold starts in the most frigid, harshest winter climates.



XPS 4T 0W-40 SYNTHETIC OIL

9779286 • 1 qt / 946 ml 9779287 • 1 US gal / 3.785 L 9779141 • 5 US gal / 18.92 L 9779142 • 55 US gal / 205 L 9779143 • 265 US gal / 1,003 L 9779144 • 330 US gal / 1,249 L Powersport formula with premium antiwear and anti-corrosion additives.

MAINTENANCE PRODUCTS



OIL FILTER

420956124 900 ACE, 900 ACE Turbo, 600 ACE and 1203 engines.



EXTENDED LIFE PRE-MIXED COOLANT

420956124 Antifreeze/coolant contains the correct dilution and the necessary additives to prevent corrosion and inhibit cavitation in BRP cooling systems. Long-life, 5-year formula specially formulated for BRP vehicles.



DOT 4 BRAKE FLUID 9779207 • 12 fl. oz. / 355 ml

Meets or exceeds all DOT3 and DOT4 brake fluid requirements. High-temperature formula resists fade, and also conditions seals and O-rings in braking systems.



PREMIUM MINERAL CHAINCASE OIL

619590099 • 8.45 fl. oz. / 250 ml Made with high-quality mineral oil stock and contains additives to help lubricate and protect chaincases from . wear and corrosion.



SYNTHETIC CHAINCASE OIL

9779185 • 12 fl. oz. / 355 ml Specially developed for high-performance Lynx models, it represents the best in state-of-the-art chaincase lubrication.



SYNCHROMESH TRANSMISSION SYNTHETIC OIL

9779211 • 24 fl. oz. / 710 ml Uses a unique combination of synthetic base stocks and additives that allow higher loads, superior shear stability and reduced oxidation compared to other synthetics and conventional API GL-5 gear oils.



SYNTHETIC GREASE SUSPENSION

9779226 • 14 oz./ 400 g Designed to work specifically with the components found in Can-Am and Ski-Doo vehicles suspensions



ANTI-CORROSIVE LUBRICANT

619590722 • Canada only • 12 oz./ 340 g Multipurpose lubricant that can also be used to prevent rust, corrosion and moisture intrusion.



FUEL STABILIZER

9779183 • 8 fl. oz. / 236 ml Ethanol-compatible and will stabilize fuel in your tank to keep it from breaking down and causing hard starting, throttle hesitation and poor run quality.



STORAGE OIL

619590094 • 12 oz./ 350 g High-performance fogging oil designed to protect internal engine parts from rust and corrosion.



TRACKS 2024

Item	WxLxH in.	WxLxH mm	Pitch	Profile	Std on MY24 vehicle
504153304	15x128x1,35	381x3251x34	2,86	<u>'</u>	
504153350	15x128x1,75	381x3251x44	2,86		
504154393	16x128x1,6	406x3251x41	2,86	Cobra	Rave Enduro
504153162	16x128x1,75	406x3251x44	2,86		
504154377	15x137x1,25	381x3487x32	2,86	Ripsaw	Adventure LX
504152838	15x137x1,35	381x3489x34	2,86	Cobra	
504154373	15x137x1,25	381x3487x32	2,86	Ice Ripper XT studded	Rave RE (spring model)
504154057	15x137x1,5	381x3487x38	2,86	Studded	,, ,
504153706	15x137x1,6	381x3487x41	2,86	Cobra	
504154394	15x137x1,6	381x3487x41	2,86	Cobra	Rave RE
504154395	15x146x1,6	381x3705x41	2,86	Cobra	Adventure, Adventure SC
504154396	15x146x1,6	381x3705x41	2,86	Cobra studded	Xterrain RE (spring model)
504154656	15x146x2,5	381x3705x64	2,86	PowderMax	Shredder RE 3700
504154685	15x154x2,5	381x3923x64	2,86	PowderMax	Shredder RE 3900, Shredder std 3900 600R
504154496	15x154x2,5	381x3912x64	3,5	PowderMax Light	Silieddel NE 3300, Silieddel 3td 3300 3001
504154686	15x154x3	381x3912x76	3,5	PowderMax X-Light	Shredder RE 3900 (spring model) Shredder DS 3900
504154453	15x154x3	381x3912x76	3,5	PowderMax3 LgtLarge	Siliedadi Be esee
504154684	15x165x3	381x4190x76	3,5	PowderMax X-Light	Shredder DS 4100
504154454	15x165x3	381x4190x76	3,5	PowderMax3 LgtLarge	Siliedadi Be 1100
504152803	16x137x1,75	406x3487x44	2,86	1 Owder laxo Egizarge	
504153293	16x137x2,2	406x3487x56	2,86	PowderMax Flex Edge	
504153103	16x137x2,25	406x3487x57	2,86	1 Owder lax Flex Edge	
504152987	16x146x1,5	406x3705x38	2,86	Deep Snow Glider	
504154399	16x146x2	406x3705x51	2,86	PowderMax	Xterrain 3700
504153198	16x146x2,5	406x3705x64	2,86	PowderMax Flex Edge	Xterrain RE 3700
504153008	16x146x2,5	406x3705x64	2,86	PowderMax	
504153349	16x153x3	406x3886x76	3	PowderMax III	
504154390	16x154x1,5	406x3912x39	2,86	Deep Snow Glider	49 Ranger
504154704	16x154x2	406x3912x51	2,86	PowderMax	49 Ranger ST
504154404	16x154x2,5	406x3912x64	2,86	PowderMax	49 Ranger PRO
				1 oviden lax	To runger Tito
504153199	16x154x2,5	406x3912x64	2,86		
504153791	16x154x2,5	400x3912x64	3,5	PowderMax Light FlexEdge	
504153785	16x154x3	400x3912x76	3,5	PowderMax Light	
504153276	16x163x1,5	406x4141x39	2,86		
504153401	16x163x2,3	406x4141x59	2,86	PowderMax	
504153016	16x163x2,3	406x4141x59	2,86		
504153792	16x163x2,5	406x4120x64	3,5	PowderMax Light	
504153786	16x165x3	406x4120x76	3,5	PowderMax Light	
504152817	20x154x1,25	500x3912x32	2,86		
504153036	20x154x1,25	500x3912x32	2,86	Studded	
605613004	20x154x1,5	500x3912x38	2,86		
504154707	20x154x1,5	500x3912x38	2,86	Cobra Silent Track	59 Ranger 600 EFI
504154708	20x154x1,5	500x3912x38	2,86	Ice Cobra studded	59 Ranger Alpine
504154709	20x154x1,75	500x3912x44	2,86	PowderMax	Commander, Commander Limited, Commander RE, Commander GT, 59 Ranger 600 ACE
504154711	20x154x2,35	500x3912x60	2,86	PowderMax	Xterrain Brutal
504153928	24x156x1,25	600x3968x32	2,52		
504153927	24x156x1,25	600x3968x32	2,52	Studded	
504154712	24x156x1,5	600x3968x38	2,86	Cobra Silent Track	69 Ranger, 69 Ranger Limited 69 Ranger SnowCruiser
504154714	24x156x1,5	600x3968x38	2,86	Ice Cobra studded	69 Ranger Alpine
504153248	24x156x1,75	600x3968x44	2,52	Cobra	- Cogor / lipino



417300551

APPAREL

92 Shell layer comparison chart

94 Stamina

99 Technology guide: Exo Float Assist

100 Technology guide: Sympatex

101 Technology guide: Primaloft

102 Apparel technologies

103 Technology guide: Deep Snow

apparel comparison

104 Quantum

108 Squadron

112 How to layer right

114 Tec Layer

117 Lynx x Svala

120 Racing

122 Active Wear

124 Helmets

133 M-Forge and Fidlock technologies

134 Goggles

136 Handwear

138 Headwear

140 Footwear

141 Bags

142 Sportswear: Premium Collection

143 Sportswear: Signature Collection

146 How to measure





MOUNTAIN & DEEP SNOW QUANTUM





LYNX QUANTUM





ELEMENT PROOF

LIGHTWEIGHT



HIGH AIRFLOW





SHELL MATERIAL

Sympatex 2-Ply Laminated Polyester

DESCRIPTION AND TERRAINS

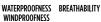
- Flexible and adaptable shell
- · Specially designed for active riding in deep

PERFORMANCE









- 100% windproof and waterproof
- Highly breathable
- · Non insulated

KEY BENEFITS

- Cordura fabric
- · Comfortable fit that allows freedom of movement
- OPS and pants: Primaloft Gold insulation and fleece lining on





LYNX QUANTUM PRO













sympatex® \{

CORDURA

SHELL MATERIAL Sympatex 3-Ply Laminated Polyester

DESCRIPTION AND TERRAINS

- Flexible and top quality adaptable shell.
- Sympatex 3 Layer performance for deep snow riding.





WATERPROOFNESS BREATHABILITY WINDPROOFNESS

- 100% windproof and waterproof.
- Highly breathable
- Non insulated

KEY BENEFITS

- · Cordura fabric
- · Comfortable fit that allows freedom of movement
- OPS and pants: Primaloft Gold insulation and fleece lining on

TRAIL & CROSSOVER & ADVENTURE **STAMINA**





LYNX STAMINA ENDURO RE





ELEMENT PROOF **MULTI USE**





DURABLE HIGH AIRFLOW







ELiNQ

DESCRIPTION AND TERRAINS

- Comfortable ultra high performance suit for riding trail and off trail.
- · Sympatex fabrics and lightweight insulation.

PERFORMANCE







WATERPROOFNESS BREATHABILITY WINDPROOFNESS

- 100% windproof and waterproof
- · Highly breathable
- · Light-weight insulated

KEY BENEFITS:

- No-frills shell
- Max airflow
- Max mobility

LYNX STAMINA ENDURO









MULTI USE

DURABLE HIGH AIRFLOW



CORDURA

ELinq

DESCRIPTION AND TERRAINS

- Comfortable ultra high performance suit for riding trail and off trail.
- · Sympatex fabrics and midweight insulation.

PERFORMANCE







WATERPROOFNESS BREATHABILITY WINDPROOFNESS

• 100% windproof and waterproof

- · Highly breathable
- · Mid-weight insulated

KEY BENEFITS:

- No-frills shell
- Max airflow
- Max mobility

TRAIL & CROSSOVER & ADVENTURE STAMINA



LYNX STAMINA TRAIL









MULTI USE



REFLECTIVE VISIBILITY







DESCRIPTION AND TERRAINS

• Warmly insulated jacket for Trail, Crossover, Adventure & Utility segments

PERFORMANCE









WATERPROOFNESS BREATHABILITY WINDPROOFNESS

- 100% Windproof and waterproof
- Breathable
- 170g of Primaloft® insulation

KEY BENEFITS

- · Windproof
- Reflective
- Fleece lined





LYNX STAMINA FLOAT



















DESCRIPTION AND TERRAINS

- New and optimized style featuring Exofloat System.
- Now a self-floating style.
- Used on trails.

PERFORMANCE







WATERPROOFNESS BREATHABILITY

- WINDPROOFNESS
- Windproof and waterproof 5/5
- Breathable 4/5
- 200g of thermal Loft insulation all over

KEY BENEFITS

- 100% seam sealed
- 200g of Eco Loft Heat Soft®
 - + 60g Exofloat technology

LYNX STAMINA ARCTIC



EXCEPTIONAL







ELEMENT PROOF

sympatex ®



ELINQ

DESCRIPTION AND TERRAINS

- Stamina Arctic, the multifunctional hero jacket for trail, adventure and utility
- The warmest trail outerwear in our collection with modern 3 in 1 Utility Parka jacket.

PERFORMANCE







WATERPROOFNESS BREATHABILITY

- Waterproofness 5/5
- Breathability 5/5
- Warmth 5/5

KEY BENEFITS

- · Element proof
- Max warmth
- High airflow

DS, CROSSOVER & MULTIUSE **SQUADRON**



SQUADRON FLEX



STRETCH



GREAT VALUE



MULTI USE BODY MAPPED



DESCRIPTION AND TERRAINS

Light and multifunctional shell jacket for deep snow riding and winter sports now with new Stretch Shell fabric.

PERFORMANCE







WATERPROOFNESS BREATHABILITY

- Waterproofness 3/5
- Breathability 2/5
- Warmth 2/5

KEY BENEFITS:

- · Light and multifunctional with Stretch Shell fabric.
- Body mapped insulation areas

PUSH HARDER. GO FURTHER. RIDE LONGER.

Stay warm, dry and comfortable even in the harshest conditions.

Arctic winds. Ice. Sub-zero temperatures. Whatever the winter throws at you won't stop you from going all the way: experiencing your longest and wildest adventure yet, or getting the job done. So grab that extra hour on the snow. One more trail. One more mile. First on, last off. All winter.



STAMINA FLOAT

- Integrated ExoFloat System for flotation assistance in the event of ice breakthrough.
- Ideal for active Crossover riding.
- · Self-floating style. Does not require pants with ExoFloat System.





















Experience the most comfortable insulated riding gear for most demanding rides. The original Lynx Stamina provides ultimate protection and ultra high performance for even the harshest riding conditions. With Sympatex fabrics and mid-weight insulation it will keep you warm and dry whether you're carving up trails or exploring the woods.

STAMINA ARCTIC

- The multifunctional hero for trail, adventure and utility
- The warmest trail outerwear in our collection with modern 3 in 1 Utility Parka jacket and highpants.











DURABLE

HIGH AIRFI OW















STAMINA TRAIL

Warmly insulated jacket and pants for Trail. Crossover, Adventure & Utility segments.















STAMINA ENDURO

This crossover suit with Sympatex fabrics keep you warm and dry whether you're carving up trails, exploring the woods or in open space. Most comfortable insulated riding gear for most demanding rides. For Lynx customer who demand technical qualities and workable gear in many environments and conditions.



MULTI USE









WARMTH













HIGH AIRFLOW

CORDURA ELINQ

ARCTIC

WOMEN





Autumn Red (14), Charcoal Grey (07)

Autumn Red (14), Black (90)

NEW

LYNX STAMINA ARCTIC JACKET

Lvnx Stamina Arctic iacket 650155 • S, M, L, XL, 2XL, 3XL Lynx Stamina Arctic jacket W 650156 • XS, S, M, L, XL, 2XL

DESCRIPTION AND TERRAIN:

- · Stamina Arctic, the multifunctional hero jacket for trail, adventure and utility
- The warmest trail outerwear in our collection with modern 3 in 1 Utility Parka jacket

FEATURES AND TECHNOLOGIES:

- 100% windproof, waterproof and highly breathable membrane.
- 170g of PrimaLoft® Gold insulation with a removable lining jacket with 60g of PrimaLoft® Gold.
- Lining jacket can be worn as its own and as additional warmth.
- 2 ply Sympatex membrane technology with lifetime warranty.
- 100% seams and logos sealed.
- Waterproof YKK zippers
- Removable hood.
- · Center front flap for wind protection.
- Fleece inside collar and softhell collar edge
- · Preshaped sleeves and elbows
- E-LinQ system for wire cable.
- Underarm vents.
- 2 Large Chest pockets to carry extra cargo
- 2 spacious hand pockets at front 1 sleeve pocket
- in the chest pocket a microfiber cloth to wipe goggles
- Cell phone pocket and beanie mesh pocket inside • D-ring killer loop at hem right side, adjustable
- hem with elastic and toggle on both side · Reflective taping at sleeves and back yoke.
- · Lynx-logo embroideries at chest pocket, sleeve and hood
- · Adjustable cuffs with thumb hole gaiter
- · Snow gaiter on waist

PERFORMANCE











BREATHABILITY

KEY BENEFITS







ELEMENT PROOF



HIGH AIRFLOW

MEN



WOMEN



Black (90)

Autumn Red (14), Black (90)

NEW

LYNX STAMINA ARCTIC HIGHPANTS

Lynx Stamina Arctic Highpants 651143 • S, M, L, XL, 2XL, 3XL

Lynx Stamina Arctic Highpants W 651144 • XS, S, M, L, XL, 2XL

DESCRIPTION AND TERRAIN:

- · Stamina Arctic, the multifunctional hero styles for trail, adventure and utility.
- The warmest trail outerwear in our collection with modern highpants.

FEATURES AND TECHNOLOGIES:

- 2 ply Sympatex membrane technology with lifetime warranty.
- 133g of PrimaLoft* Gold insulation.
- 100% seams and logos sealed.
- · Cordura reinforcement fabric on high wear areas.
- Waterproof YKK zippers
- · High front and lower back bib for protection
- Polar fleece at seat and crotch for added warmth.
- · Stretch knit material on sides for additional flexibility.
- Preshaped knees with removable EVA foam knee pads
- 2 Thigh pockets with brushed knit fabric inside.
- Flexible storm gaiters with snap system attachment to boots
- Reflective film welding for added safety
- · Logo embroideries

PERFORMANCE







WATERPROOFNESS BREATHABILITY

WARMTH

KEY BENEFITS



MAX WARMTH



BUILT-IN PROTECTION

STAMINA

FLOAT



Black (90), Blue (80), Orange (12)

NEW

LYNX STAMINA FLOAT JACKET

650163 • S, M, L, XL, 2XL, 3XL

DESCRIPTION AND TERRAIN:

- Integrated ExoFloat System for flotation assistance in the event of ice breakthrough.
- · Ideal for active Crossover riding
- Self-floating style. Does not require pants with ExoFloat System.

FEATURES AND TECHNOLOGIES:

- 2-ply Sympatex® membrane with lifetime warranty.
- Color accent on hood and reflective accent on shoulders for optimal visibility.
- · Accessible whistle pocket for safety.
- · Underarm zippered vents.
- D-ring at bottom hem.
- Bonded lycra cuff with thumb hole.
- · Removable hood with hood clip attachment.
- 2-way zipper to improve comfort in sitting position.
- Chest pocket with water resistant zipper.
- 2 hands pocket with water resistant zipper.
- Fully Seam Sealed.
- Removable powder skirt.
- eLinQ cable management system.

PERFORMANCE







WATERPROOFNESS **BREATHABILITY**

WARMTH

KEY BENEFITS





ELEMENT PROOF FLOTATION ASSISTANCE

HIGH AIRFLOW

STAMINA

TRAIL

MEN WOMEN

Black (90), Mixed Color (18) Grey (09), Black (90)

LYNX STAMINA TRAIL JACKET

Lynx Stamina Trail jacket • 650151 S, M, L, XL, 2XL, 3XL Lvnx Stamina Trail

Jacket W650138 XS, S, M, L, XL, 2XL Lynx Stamina Trail Jacket W

DESCRIPTION AND TERRAIN:

· Warmly insulated jacket for Trail, Crossover, Adventure & Utility segments.

FEATURES AND TECHNOLOGIES:

- 100% seams and logos sealed.
- Radiant Core technology to keep warm
- Waterproof, breathable and windproof
- 170g of PrimaLoft * Black insulation (200g insulation on removable collar)
- · Additionnal removable collar to seal air entry.
- 2 hand pockets, 1 napoleon pocket with goggle cloth and 1 inner mesh pocket.
- Reflective details for maximum visibility
- Polar fleece at front body and top arms for added warmth.
- Top center front flap and underflap insulated for heat retention and wind protection.
- eLinQ system for wire cable.
- · Powder skirt.
- Underarm vent
- · Articulated sleeves.
- Adjustable cuffs with thumb hole gaiter.
- YKK zippers throughout and YKK Aqua
Guard at hand pockets and chest pocket
 - · Cell-Phone pocket.

Hi-Vis coloration optimal for Work and Utility users

PERFORMANCE







WATERPROOFNESS

BREATHABILITY



KEY BENEFITS







MEN

WOMEN





Black (90)

NEW

LYNX STAMINA TRAIL PANTS

651139 • S, M, L, XL, 2XL. 3XL Lvnx **Stamina Trail Pants**

651132 · XS, S, M, L, XL. 2XL Lvnx Stamina Trail Pants W

DESCRIPTION AND TERRAIN:

· Warmly insulated, functional pants for Trail, Crossover, Adventure & Utility segments.

FEATURES AND TECHNOLOGIES:

- Waterproof, breathable and windproof
- 170g of Primaloft® Black insulation all over
- RPM Max: 100% seams and logos sealed
- · Polar fleece at seat
- Preshaped and padded knees
- · Reinforcement fabric on high wear areas

PERFORMANCE







KEY BENEFITS







MULTI USE

ENDURO



Black (90), Blue (80)

LYNX STAMINA ENDURO JACKET 650153 · S, M, L, XL, 2XL, 3XL

DESCRIPTION AND TERRAIN:

Ultra high performance suit for riding trail and off trail. This crossover suit with Sympatex fabrics and mid-weight insulation to keep you warm and dry whether you're carving up trails, exploring the woods or in open space. Most comfortable insulated riding gear for most demanding rides. For Lynx customer who demands technical qualities and workable gear in many environments and conditions.

FEATURES AND TECHNOLOGIES:

- Mid weight insulated
- · All seams sealed
- · Water resistant zippers at front opening, pockets and vent
- · Easy acess front and bicep venting for optimal thermoregulation
- Powder skirt
- · Hem, collar and wrist adjustment
- · Inner microfleece cuff
- Silicone grip at shoulder for back pack stabilization
- Optimize visibility with wide reflectives features
- · Reinforcement fabric at elbow and back hem

PERFORMANCE









WATERPROOFNESS

BREATHABILITY

WARMTH

KEY BENEFITS







MAX MOBILITY

NO FRILLS SHELL

Fire Red (06)

NEW

LYNX STAMINA ENDURO JACKET RE

650164 • S, M, L, XL, 2XL, 3XL

DESCRIPTION AND TERRAIN:

- Ultra high performance suit for riding trail and off trail. This crossover suit with Sympatex fabrics and light-weight insulation to keep you warm and dry whether you're carving up trails, exploring the woods or in open space. Most comfortable insulated riding gear for most demanding rides. For Lynx customer who demands technical qualities and workable gear in many environments and conditions.
- Enduro Race Edition jacket is lightly insulated version and with Lynx Racing color and logos.

FEATURES AND TECHNOLOGIES:

- · Light insulation
- Large Racing Back prints
- · All seams sealed
- · Water resistant zippers at front opening, pockets and vents
- · Easy acess front and bicep venting for optimal thermoregulation
- Powder skirt
- Hem, collar and wrist adjustment
- Inner microfleece cuff
- Silicone grip at shoulder for back pack stabilization
- Optimize visibility with wide reflectives features
- · Reinforcement fabric at elbow and back hem

PERFORMANCE







WATERPROOFNESS **BREATHABILITY**



KEY BENEFITS



NO FRILLS SHELL



Black (90), Grey (09)

LYNX STAMINA ENDURO PANTS

651128 • S, M, L, XL, 2XL, 3XL

DESCRIPTION AND TERRAIN:

These crossover highpants with Sympatex fabrics and mid-weight insulation to keep you warm and dry whether you're carving up trails, exploring the woods or in open space. Most comfortable insulated riding gear for most demanding rides. For Lynx customer who demands technical qualities and workable gear in many environments and conditions. Performance lightly insulated pants for riding on and off trail.

FEATURES AND TECHNOLOGIES:

- 100% waterproof, 100% windproof, optimally breathable Sympatex material.
- All seams sealed
- · Cordura reinforcement fabric on high wear areas.
- Primaloft Black Eco insulation Primaloft Black 100 grams
- · Sporty, articulated fitting to give the optimal movement in riding
- · High front and lower back bib.
- Stretch panels at sides and back
- Adjustable suspenders, crossed at back.
- One spacious cargo pocket with gusset
- Preshaped and padded knees with removable knee pads
- · Flexible storm gaiters with snap system attachment to boots
- · Killer loop D-ring at waist
- · Bip pocket
- Full-length water repellent YKK 2-way zippers at front and sides
- Reflective film taping for visibility

PERFORMANCE







WATERPROOFNESS **KEY BENEFITS**







HIGH AIRFLOW

ELEMENT PROOF MULTI USE



Our proprietary ExoFloat System features an exoskeleton that is fully body mapped with hi-tech flotation panels that help assist you in case of a fall. It also has mesh panels at the bottom to evacuate water. For optimal performance, wear the Stamina Float jacket and Stamina pants together or wear the new Stamina Float jacket alone.





KEY TECHNOLOGIES







SELF LEVELING

Strategically placed Exofloat panels help assist you in self leveling to the surface



EXIT ASSIST

Mesh drainage to ensure you are not weighed down by the water that can inhibit exit



FLOAT ASSIST

For more than 30 minutes (*rider must exit within this timeframe to avoid hypothermia)



PERFORMANCE

Re>Think Performance - Dynamic Breathability

In contrast to other membrane technologies, the poreless compact Sympatex membrane is based on a physical and chemical principle. The water-attracting (hydrophilic) part of the membrane absorbs the moisture from the body and emits it to the outside by evaporation. The water vapour molecules are transported outwards along the hydrophilic molecular chains. The molecular structure (hydrophilic components) of the Sympatex membrane swells in moisture and therefore provides space for water vapour transport and fast evaporation.





Nature's Best

Loft

Lightweight

Soft

Packable

Science's Best

Rebels Water

Warm When Wet

Dries Faster





The PrimaLoft® logo is your cue that you're getting the highest performing materials for comfort in any condition.



Warmth without bulk

A high warmth-toweight ratio means you don't need bulk to stay warm



Water-resistant

Absorbs less moisture from the start so you stay drier and warmer



Packable

Packs down easily for stashing in tight spaces



Lightweight

All the warmth you need with little weight



Superior softness

Enjoy unsurpassed softness that feels great on your body and contributes to a flattering fit

DISCOVER MORE AT PRIMALOFT.COM

PrimaLoft® is a registered trademark of PrimaLoft, Inc. ©2021 PrimaLoft, Inc.



HOW TO FIND A PERFECT SUIT FOR YOU

PRO

PREMIUM

CORE

QUANTUM PRO

QUANTUM

SQUADRON







KEY BENEFITS



NO FRILLS SHELL





MAX AIRFLOW

MAX MOBILITY

CORDURA





KEY BENEFITS





LIGHTWEIGHT



HIGH AIRFLOW









KEY BENEFITS







CONQUER THE DEEP SNOW WITH NON-COMPROMISE TECHNICAL GEAR

The original Lynx Quantum riding gear offers you the best lightweight performance for mountain and deep snow riding. High-end shell clothing with Cordura fabrics and Sympatex membrane has been developed to meet every freerider's demands.

QUANTUM PRO

- Lightweight 3-ply jackets, highpants and one-piece suits for deep snow riders.
- windproof, optimally breathable Sympatex material
- Ultra durable Cordura reinforcement fabric on high wear areas
- ensure freedom of movement in every riding position
- No mesh liner
- Water repellent YKK zippers
- D-Rings









MAX AIRFLOW













QUANTUM

- · Lightweight shell jacket is specially designed for active riding in deep snow.
- 100% waterproof & windproof, optimally breathable Sympatex material
- Cordura reinforcement fabric on high wear areas
- Two-way water repellent YKK zippers on front











HIGH AIRFLOW

sympatex® LIGHTWEIGHT

CORDURA' REINFORMENT FABRIC



PRO



Fire Red (06), Deep Purple (42), Black (90)

LYNX QUANTUM PRO JACKET

650144 • S, M, L, XL, 2XL, 3XL

DESCRIPTION AND TERRAIN:

Experience the most durable, light weight, no-compromise technical riding gear in Quantum series. Featuring SYMPATEX Three Layer with no separate liner, which provides a superior layering and mobility experience for riding in deep snow, truly PRO experience.

FEATURES AND TECHNOLOGIES:

- 100% waterproof and 100% windproof.
- Optimally breathable Sympatex material.
- · Cordura reinforcement fabric on high wear areas.
- Articulated fitting to give the optimal movement in riding.
- Two-way water-repellent front zipper.
- · All over water-repellent zippers.
- Backpack friendly shoulders and front venting.
- 2 front vents and 2 back vents.
- 2 spacious hand pockets at front, 1 chest pocket, 1 sleeve pocket.
- Removable hood.
- · Adjustable collar and cuffs.
- · Adjustable bottom hem.
- · Thumbhole.
- D-ring loop at hem right side.
- Reflective elements for maximum visibility.

PERFORMANCE







WATERPROOFNESS



KEY BENEFITS







MAX AIRFLOW



Black (90)

LYNX QUANTUM PRO HIGHPANTS

651135 • S, M, L, XL, 2XL, 3XL

DESCRIPTION AND TERRAIN:

- Flexible and top quality adaptable shell.
- Sympatex 3 Layer performance for deep snow riding.

FEATURES AND TECHNOLOGIES:

- 3 ply Sympatex membrane technologies with lifetime warranty.
- · Cordura reinforcement fabric on high wear areas
- 100% seams and logos sealed.
- Two-way water-repellent front zipper.
- All over water-repellent zippers.
- · Articulated fitting to give the optimal movement in riding.
- Bib pocket & thigh cargo pocket.
- · Waist buckle adjustment.
- · Suspenders with 1 side adjustment.
- Full length side zippers at leg, can be used as vents.
- Stretch fabric at side bib for extra comfort.
- · Zippered Boot gaiter with snap

PERFORMANCE







BREATHABILITY

WARMTH NON-INSULATED

KEY BENEFITS

NO FRILLS SHELL







Black (90), Deep Purple (42), Fire Red (06)

LYNX QUANTUM PRO OPS

650145 • XS, S, M, L, XL, 2XL, 3XL

DESCRIPTION AND TERRAIN:

- Flexible and top quality adaptable shell.
- Sympatex 3 Layer performance for deep snow riding.

FEATURES AND TECHNOLOGIES:

- Primaloft® Gold insulation at seat.
- 100% waterproof and 100% windproof.
- Optimally breathable Sympatex material.
- · Cordura reinforcement fabric on high wear areas.
- Articulated fitting to give the optimal movement in riding.
- Two-way water-repellent front zipper.
- All over water-repellent zippers.
- Backpack friendly shoulders and front venting.
- 2 front vents and 2 back vents.
- · 2 spacious hand pockets at front, 1 chest pocket, 1 sleeve pocket.
- Full side leg zippers.
- · Removable hood.
- Removable suspenders.
- · Waist adjustment.
- Adjustable collar and cuffs.
- · Adjustable bottom hem.
- · Thumbhole.
- Zippered boot gaiter with snap
- D-ring loop at hem right side.
- Reflective elements for maximum visibility.

PERFORMANCE







WATERPROOFNESS **KEY BENEFITS**





NO FRILLS SHELL **ELEMENT PROOF**

MAX AIRFLOW

QUANTUM



Autumn Red (14), Black (90), Charcoal Grey (07), Royal Blue (83)

LYNX QUANTUM JACKET

650141 • XS, S, M, L, XL, 2XL, 3XL

DESCRIPTION AND TERRAIN:

- Flexible and adaptable shell.
- · Specially designed for active riding in deep

FEATURES AND TECHNOLOGIES:

- 2-ply Sympatex membrane technology with lifetime warranty.
- 100% sealed seams and logos.
- Cordura reinforcement fabric on high wear areas
- · Water repellent YKK zippers through out
- Removable hood
- Powder skirt
- Mesh lining
- · Backpack friendly Chest venting
- Two-way water repellent YKK front zipper
- One large chest pocket, Hand pockets
- · Reflective details for optimized visibility

PERFORMANCE







WATERPROOFNESS

BREATHABILITY

WARMTH NON-INSULATED

KEY BENEFITS







LIGHTWEIGHT

HIGH AIRFLOW



Autumn Red (14), Charcoal Grey (07), Black (90)

LYNX QUANTUM PANTS

651134 • XS, S, M, L, XL, 2XL, 3XL

DESCRIPTION AND TERRAIN:

- Flexible and adaptable shell.
- · Specially designed for active riding in deep

FEATURES AND TECHNOLOGIES:

- •100% waterproof, 100% windproof, optimally breathable Sympatex material •Primaloft Gold insulation and fleece lining on seat
- · Cordura reinforcement fabric on high wear areas
- ·High front and back bib
- •Panels with stretch fabric on waist
- •One bib chest pocket, one-sided cargo pockets
- •Shaped, reinforced and padded knees
- Removable knee pads
- •2-way Front and full-length side water repellent YKK zippers
- •Water repellent YKK zippers through out
- •Storm gaiters with boot to lace snap connector
- •Reflective details for optimized visibility

PERFORMANCE







KEY BENEFITS





HIGH AIRFI OW

Autumn Red (14), Black (90), Charcoal Grey (07), Royal Blue (83)

LYNX QUANTUM OPS

650142 • XS, S, M, L, XL, 2XL, 3XL

DESCRIPTION AND TERRAIN:

- Flexible and adaptable shell.
- · Specially designed for active riding in deep

FEATURES AND TECHNOLOGIES:

- 2 ply Sympatex membrane technology with lifetime warranty
- 100% sealed seams and logos
- Water-resistant YKK zippers throughout.
- · Removable hood
- Removable suspenders
- Backpack friendly Chest venting
- Removable hood
- Two-way water repellent YKK front zipper
- · Reflective details for optimized visibility
- · Cargo sized pockets
- Shaped and reinforced knees
- Storm gaiters with boot to lace snap connector

PERFORMANCE







KEY BENEFITS



LIGHTWEIGHT





FOLLOW YOUR TRIBE. CUT YOUR OWN TRAIL.

There are Lynx riders, then there's everyone else.

Our dedication shows in everything we do, right down to the gear we wear to ride. We follow trends but are never slaves to style. We know what looks good and what works. Now all you need to do is zip up and hold on tight. It's play time.

MAKE THE MOST OF YOUR WINTER!

The original Lynx Squadron riding gear offers you the best functional performance for all your winter activities: warmth without bulk, tough fabrics, sealed seams and ventilation. With both practical and trendy options, the Squadron range has you covered for work, mountain riding and day-to-day living.

SQUADRON INSULATED

- · Lynx Squadron OPS is an insulated onepiece suit for men for multiuse with 80gr Primaloft Black insulation.
- Colorful Squadron Kids OPS is developed together with kids. Thermal loft insulation is a perfect choice for riding and playing in the snow.







MULTI USE

GREAT

CROSSOVER



- Light and multifunctional shell jacket for deep snow riding and winter sports now with new Stretch Shell fabric.
- Partly insulated shell highpants for deep snow riders and winter activities now with new Stretch Shell fabric.
- Light and multifunctional shell one-piece suit for deep snow riding and winter sports now with new Stretch Shell fabric.













INSULATED



Teal (74), Whiskey (28) Army Green (77)

NEW

LYNX SQUADRON OPS (INS.)

650165, 650140 • XS, S, M, L, XL, 2XL, 3XL

DESCRIPTION AND TERRAIN:

Insulated onepiece suit for men for multiuse.

FEATURES AND TECHNOLOGIES:

Insulated onepiece with 80gr Primaloft Black insulation RPM Max Shell

All seams sealed Reinforcement fabric on high wear areas

Two-way front zipper

Waterproof YKK zippers Front ventilations on armpit with zipper and mesh Inner adjustable system on waist and removable suspenders inside Lynx Cypher used in Graphics

PERFORMANCE







WATERPROOFNESS BREATHABILITY







MULTI USE



Blue (80), Orange (12)

NEW

SQUADRON KIDS OPS (INS.)

657008 • 4, 6, 8, 10

DESCRIPTION:

Colorful Squadron Kids OPS is developed together with kids. Thermal loft insulation is a perfect choice for riding and playing in the snow.

FEATURES AND TECHNOLOGIES:

Lynx Cypher used in Graphics Thermal loft insulation RPM Max Shell for moisture management All seams sealed Front closure and pockets with waterproof YKK zippers Adjustable waist

KEY BENEFITS





ASUITIUM

SQUADRON

FLEX



Teal (74), Black (90)

SQUADRON FLEX JACKET

Squadron Flex Jacket 650149 · XS, S, M, L, XL, 2XL, 3XL

Squadron Flex Jacket W 650150 • XS, S, M, L, XL. 2XL

DESCRIPTION AND TERRAIN:

• Light and multifunctional shell jacket for deep snow riding and winter sports now with new Stretch Shell fabric.

FEATURES AND TECHNOLOGIES:

- RPM Max shell material
- Insulation on front chest & sleeve top: Primaloft Black 40 grams
- · All seams sealed
- Preshaped sleeves and elbows
- Removable, adjustable hood
- Offset center front opening
- Waterproof YKK zippers
- · 2 front ventilation underarm with mesh
- 2 spacious pockets at front, 1 chest pocket, 1 sleeve pocket
- 1 inner chest pocket; water & vapour proof pocket for cell phone etc.
- 1 inner mesh pocket
- D-ring killer loop at hem right side
- Lynx / Squadron prints

PERFORMANCE











BREATHABILITY

WARMTH

KEY BENEFITS







GREAT VALUE



MULTI USE



Teal (74), Black (90)

SQUADRON FLEX HIGHPANTS

Squadron Flex Squadron Flex Highpants W · 651138 Highpants • **651137** XS, S, M, L, XL, 2XL, 3XL XS, S, M, L, XL, 2XL

DESCRIPTION AND TERRAIN:

· Partly insulated shell highpants for deep snow riders and winter activities now with new Stretch Shell fabric.

FEATURES AND TECHNOLOGIES:

- · Waterproof, windproof, breathable and durable shell material. RPM Max.
- All seams sealed
- Reinforcement fabric on high wear areas.
- Insulation on seating area: Primaloft Black 60 grams
- · Bib construction for extra cover
- Full lenght side zippers
- Elastic construction at back waist for flexibility
- · Adjustable suspenders, crossed at back
- One spacious cargo pocket
- · Preshaped and padded knees with removable knee pads
- Flexible storm gaiters with snap system attachment to boots
- · Killer loop D-ring at waist
- · Bip pocket
- Waterproof YKK zippers
- · Reflective film taping at back lower legs
- 2 color options

PERFORMANCE







WATERPROOFNESS BREATHABILITY

KEY BENEFITS







MULTI USE

MEN WOMEN







Black (90). Teal (74)

SQUADRON FLEX OPS

Squadron Flex OPS 650143 · 2XS, XS, S, M. L. XL. 2XL

Squadron Flex OPS W 650147 • XS, S, M, L, XL. 2XL

DESCRIPTION AND TERRAIN:

• Light and multifunctional shell one-piece suit for deep snow riding and winter sports now with new Stretch Shell fabric.

FEATURES AND TECHNOLOGIES:

- Mesh lining
- Primaloft Black insulation on seat
- RPM MAX for moisture management
- All seams and logos sealed
- YKK zippers

PERFORMANCE







KEY BENEFITS







GREAT VALUE

LAYERING PIONEERS



Wearing properly layered clothing starts with a high-quality base layer.

2

The mid layer helps to regulate the body temperature. 3

Insulated layer.
Add or adjust
the warmth with
insulated layer.
Insulated jacket
protects from the
elements with
additional warmth.

4

Shell layer. Choose the outermost layer based on the temperature, the length of the trip and your riding style.



Enjoying the winter is often just a matter of dressing up. We at Lynx are pioneers in equipping the riders for demanding Nordic conditions.

Using high performance fabrics and insulation, the Lynx Tec-Layer product range offers a combination of moisture management, warmth, packability and protection in changing weather conditions and multiple activities. Keep yourself comfortable even during your toughest snowmobiling adventures!



GEARING UP FOR THE RIDE

JJ There's no bad day, if you're geared up right!

Some people may think that cold weather or lack of daylight is a reason to postpone your ride, but that's not actually true. It's all about gearing up right. Cold is not actually cold if you have right layers.

What I like to have is merino layers, thermo layers and sometimes even fleece, but I never go out without a protection. If you protect your head, remember to also protect your body.

Now that I'm all geared up, I'm ready to ride!

- Emma Kimiläinen, Lynx ambassador

TEC LAYER

NEW

LYNX TECLAYER ALPHA DOWN **JACKET**

659154 · XS, S, M, L, XL, 2XL, 3XL

DESCRIPTION:

- Introducing the new ultra warm Lynx Tec Layer
- Heavyweight Down Packable Jacket.
- Functional, warm outer layer for breaks while snowmobiling and regular winter use.
- Can also be used as a very warm mid-layer on long, subzero journeys.

FEATURES AND TECHNOLOGIES:

- Insulation: Primaloft® down blend Gold.
- Packable design is great for on-the-go and travel!
- Drawcord hem adjustment in pockets.
- Microfleece and Spandex at underarm vents.
- Down-blend insulation with high compression.
- Sold with a stowable bag.
- Ultralight water-repellent fabric.
- Preshaped sleeves and elbows.

- Fixed adjustable hood with laminated brim and flexible polymer peak.
- · Elastic at cuffs.
- YKK® 2-way Vislon® zipper at front opening
- Inverted YKK® 1-way zippers at pockets.
- 2 spacious hand pockets at front.
- Chest pocket with 2 spacious inner lining pockets.
- · Adjustable hem with elastic and toggle on both sides.





Black (90), Navy (89)

PERFORMANCE







WATERPROOFNESS BREATHABILITY

WARMTH

KEY BENEFITS







LYNX PACKABLE DOWN JACKET

Lynx packable down jacket 659138 • XS, S, M, L, XL, 2XL, 3XL

Lynx packable down jacket W 659139 • XS, S, M, L, XL, 2XL

DESCRIPTION:

Use as a light jacket for cool dry weather or as a very warm mid layer.

FEATURES AND TECHNOLOGIES:

Drawcord hem adjustment in pockets. Microfleece and Spandex at underarm vents.

Down-blend insulation with high compression.

Shaped sleeves.

Sold with stowable pocket. Ultralight Water repellent material Insulation: Primaloft down blend Packable design is great for on-the-go and travel!

PERFORMANCE







WATERPROOFNESS BREATHABILITY

WARMTH

KEY BENEFITS









Autumn Red (14), Black (90), Charcoal Grey (07)

WOMEN



Autumn Red (14), Black (90)



Grey (09), Black (90)

QUANTUM SOFTSHELL JACKET

659129 • XS, S, M, L, XL, 2XL, 3XL

DESCRIPTION:

New technical softshell jacket for Quantum series.

FEATURES AND TECHNOLOGIES:

Windproof lightweight softshell with a water resistant membrane.

Use everyday.

Breathable wicking technology. Backed by micro-fleece for a soft feel.



Autumn Red (14), Black (90), Charcoal Grey (07)

LYNX TECLAYER HYBRID JACKET

659180 • XS, S, M, L, XL, 2XL, 3XL

DESCRIPTION:

• Light and versatile mid layer jacket for active riders.

FEATURES AND TECHNOLOGIES:

- 80g Primaloft® Black Insulation.
- Ultralight water repellent material.
- · Strategically placed elastic knit material and panels with insulation.
- YKK® zippers.

PERFORMANCE







KEY BENEFITS







Black (90)

LYNX HYBRID SHORTS

659137 • XS, S, M, L, XL, 2XL, 3XL

DESCRIPTION:

• Light and versatile mid layer shorts for active riders.

FEATURES AND TECHNOLOGIES:

- 80g Primaloft® Black Insulation.
- Ultralight water repellent material
- · Strategically placed elastic knit material and panels with insulation.
- Higher back waist and knee length
- 2-way YKK® zippers.

PERFORMANCE







KEY BENEFITS









Black (90)

LYNX HYBRID OPS

650146 • XS, S, M, L, XL, 2XL, 3XL

DESCRIPTION:

· Light and versatile insulated mid layer onepiece for our riders. This removable liner is a perfect piece to add versatility and warmth for under shell onepiece.

FEATURES AND TECHNOLOGIES:

- Ultralight Water repellent fabric
- Strategically placed elastic knit material and panels with insulation
- Breathable panels
- 80g Primaloft® Black Insulation.
- Zipper drop seat for easy access
- Full-lengt legs
- YKK zippers
- Packable design is great for on-the-go and travel!

PERFORMANCE



WATERPROOFNESS BREATHABILITY



KEY BENEFITS









LYNX ONE PIECE MID LAYER

659126 • XS, S, M, L, XL, 2XL, 3XL

DESCRIPTION:

Ideal under Onepiece suit. Thermal fleece midlayer onepiece for cold riding conditions and after adventures.

- Constructed from super soft stretchy Performance Fleece.
- YKK Two Way Open front zipper with semi-lock sliders.
- · Rear zipper for easy seat opening.
- · Flatlock seams.







LYNX THERMAL BASE SHIRT

Lynx Thermal Base Shirt 659113 S, M, L, XL, 2XL, 3XL Lynx Thermal Base Shirt Ladies **659115** XS, S, M, L, XL, 2XL

DESCRIPTION:

Thermal base shirt made of high-filament polyester enhanced by slight brushing to provide softness and warmth.

FEATURES AND TECHNOLOGIES:

Mesh paneled under arms for better ventilation and accelerated drying. Antimicrobial



Grev (09)

QUANTUM LIGHT BASE SHIRT

659121 • S, M, L, XL, 2XL, 3XL

DESCRIPTION:

Technical performance base layer top.

FEATURES AND TECHNOLOGIES:

Coconut fibers actively promote evaporative cooling and odor absorption, and to filter moisture out while trapping warmth in.



Black (90)

LYNX MERINO BASE SHIRT 2.0

Lynx Merino Base Shirt 2.0 659117

Lynx Merino Base Shirt 2.0 Ladies 659119

S, M, L, XL, 2XL, 3XL XS, S, M, L, XL, 2XL

DESCRIPTION:

Warm and comfortable merino wool base shirt.

FEATURES AND TECHNOLOGIES:

Flatlock stitched seams Permanent anti-odor performance Moisture wicking Body temperature regulator

MEN

WOMEN



Black (90)

LYNX THERMAL BASE PANTS

Lynx Thermal Base Pants 659114 S, M, L, XL, 2XL, 3XL

Lynx Thermal Base Pants Ladies 659116 XS, S, M, L, XL, 2XL

DESCRIPTION:

Thermal base pants made of high-filament polyester enhanced by slight brushing to provide softness and warmth.

FEATURES AND TECHNOLOGIES:

Antimicrobial



Grey (09)

QUANTUM LIGHT BASE PANTS

659122 • S, M, L, XL, 2XL, 3XL

DESCRIPTION:

Technical performance base layer bottom

FEATURES AND TECHNOLOGIES:

Coconut fibers actively promote evaporative cooling and odor absorption, and to filter moisture out while trapping warmth in.

MEN

WOMEN



Black (90)

LYNX MERINO BASE PANTS 2.0

Lynx Merino Base Pants 2.0 659118 S, M, L, XL, 2XL, 3XL Lynx Merino Base Pants 2.0 Ladies 659120 XS, S, M, L, XL, 2XL

DESCRIPTION:

Warm and comfortable merino wool base pants.

FEATURES AND TECHNOLOGIES:

Flatlock stitched seams Permanent anti-odor performance Moisture wicking Body temperature regulator Elastic waist band

LYNX X SVALA



Black (90)

LYNX X SVALA MERINO BASE LAYER TOP

659149 • 2XS, XS, S, M, L, XL, 2XL, 3XL

DESCRIPTION:

The knit has a technical two-layer construction with an inner layer of moisture-wicking polypropylene and an outer layer of SuperWash and moth-protected Merino wool. Inherently antibacterial.

FEATURES AND TECHNOLOGIES:

Unisex Slim-fit Flat seams Round neckline Longer hem at back



Black (90)

LYNX X SVALA MERINO BASE LAYER BOTTOM

659150 • 2XS, XS, S, M, L, XL, 2XL, 3XL

DESCRIPTION:

The knit has a technical two-layer construction with an inner layer of moisture-wicking polypropylene and an outer layer of SuperWash and moth-protected Merino wool. Inherently antibacterial.

FEATURES AND TECHNOLOGIES:

Unisex Slim-fit Flat seams Elastic waistband



Grey (09)

LYNX X SVALA ACTIVE BASE LAYER TOP

659151 • 2XS, XS, S, M, L, XL, 2XL, 3XL

DESCRIPTION:

This Merino and Tencel blend base layer is perfect for both cooler conditions and summer temperatures. Merino Active base layer wicks moisture from the skin while the outer layer of Merino wool warms and stores the heat generated by the body. Inherently antibacterial.

FEATURES AND TECHNOLOGIES:

Unisex Slim-fit Flat seams Round neckline Longer hem at back



Grey (09)

LYNX X SVALA ACTIVE BASE LAYER BOTTOM

659152 • 2XS, XS, S, M, L, XL, 2XL, 3XL

DESCRIPTION:

This Merino and Tencel blend base layer is perfect for both cooler conditions and summer temperatures. Merino Active base layer wicks moisture from the skin while the outer layer of Merino wool warms and stores the heat generated by the body. Inherently antibacterial.

FEATURES AND TECHNOLOGIES:

Unisex Slim-fit Flat seams Elastic waistband



Grey (09), Black (90)

LYNX X SVALA LIGHT MERINO T-SHIRT

662098 • 2XS, XS, S, M, L, XL, 2XL, 3XL

DESCRIPTION:

This Merino and Tencel blend T-Shirt is perfect for a base layer in both cooler conditions and summer temperatures. It can be used as a work shirt for home chores or activities.

FEATURES AND TECHNOLOGIES:

Unisex Slim-fit Flat seams Fitted sleeves Round neckline Longer hem at back



Grey (09), Black (90)

LYNX X SVALA MERINO T-SHIRT

662099 • 2XS, XS, S, M, L, XL, 2XL, 3XL

DESCRIPTION:

The Merino T-Shirt is perfect for a base layer in both cooler conditions and summer temperatures. It can be used as a work shirt for home chores or activities. This Merino T-shirt wicks moisture from the skin while the outer layer of Merino wool warms and stores the heat generated by the body.

FEATURES AND TECHNOLOGIES:

Unisex Slim-fit Flat seams Fitted sleeves Round neckline Longer hem at back



Black (90)

LYNX X SVALA POWERSTRETCH PRO **JACKET**

659143 • 2XS, XS, S, M, L, XL, 2XL, 3XL

DESCRIPTION:

An elastic and warm Fleece jacket for work and leisure. This jacket is made of highquality Polartec Power Stretch Pro with a moisture-wicking fleece on the inside and a wear-resistant lint-free polyester on the

FEATURES AND TECHNOLOGIES:

Unisex Slim-fit Front zipper Chest pocket Two Front pockets Flat seams Thumb loops



Black (90)

LYNX X SVALA MERINO LOUNGE **PANTS**

659146 • 2XS, XS, S, M, L, XL, 2XL, 3XL

DESCRIPTION:

Elastic and cosy Merino pants for leisure. They are actually so Trendy that you want to wear them at town and everywhere. These pants are made of 100% high-quality Merino wool knit.

FEATURES AND TECHNOLOGIES:

Elastic waistband Unisex Slim-fit Flat seams Side pockets



Black (90)

LYNX X SVALA MERINO HYBRID **JACKET**

659144 · 2XS, XS, S, M, L, XL, 2XL, 3XL

DESCRIPTION:

Comfortable Hybrid jacket for multiuse. This jacket is made of high-quality Extra warm merino knit and added windproofness with panels in colla, neck, chest and front sleeves.

FEATURES AND TECHNOLOGIES:

Merino knit and windproof panels Unisex Slim-fit Front zipper

Two Front pockets with zipper Flat seams Thumb loops



Black (90)

LYNX X SVALA MESH BASE LAYER **PRO TOP**

659147 • 2XS, XS, S, M, L, XL, 2XL, 3XL

DESCRIPTION:

Worn against the skin, the moisture-wicking antibacterial mesh knit stores air in its loops, which means that the product has a heatbalancing effect regardless of the level of activity. This means that it stays cool in the heat and provides warmth in the cold. This garment performs superbly as a base layer during heavy exercise, even if temperatures drop as low as -15°C. can be worn underneath a thermal layer in which case it wicks moisture to the external clothing layer, airs and creates a warming air layer on top of your skin.

FEATURES AND TECHNOLOGIES:

Unisex Slim-fit Flat seams Round neckline Longer hem at back



Black (90)

LYNX X SVALA MERINO HOODIE

659145 • 2XS, XS, S, M, L, XL, 2XL, 3XL

DESCRIPTION:

Elastic and cosy Merino hoodie for leisure. It's actually so Trendy that you want to wear it at town and everywhere. This hoodie is made of 100% high-quality Merino wool knit.

FEATURES AND TECHNOLOGIES:

Unisex Slim-fit Front zipper Chest pocket

Two Front pockets Flat seams Thumb loops



Black (90)

LYNX X SVALA MESH BASE LAYER **PRO BOTTOM**

659148 • 2XS, XS, S, M, L, XL, 2XL, 3XL

DESCRIPTION:

Worn against the skin, the moisture-wicking antibacterial mesh knit stores air in its loops, which means that the product has a heatbalancing effect regardless of the level of activity. This means that it stays cool in the heat and provides warmth in the cold. This garment performs superbly as a base layer during heavy exercise, even if temperatures drop as low as -15°C. can be worn underneath a thermal layer in which case it wicks moisture to the external clothing layer, airs and creates a warming air layer on top of your skin.

FEATURES AND TECHNOLOGIES:

Unisex Flat seams Slim-fit Elastic waistband



Black (90)

LYNX X SVALA POWERSTRETCH PROBEANIE

665306 · S, M, L

DESCRIPTION:

-The Power Stretch Pro hat will warm you up even when your activity levels are low. -A warm and snug fit headwear made of high quality Polartec Power Stretch Pro. The inside is made of moisture-wicking fleece and the outside is lint-free polyester.

FEATURES AND TECHNOLOGIES:

- Flat seams



Black (90)

LYNX X SVALA MERINO SOCKS

667116 • S, M, L, XL

DESCRIPTION:

Technical warm merino socks especially for colder conditions.

FEATURES AND TECHNOLOGIES:

Long elastic cuff keeps socks in place. The inner surface with comfortable merino terry keeps the feet dry and warm. Socks stay dry, odorless and fresh for longer.



Black (90), Grey (09)

LYNX X SVALA MERINO BEANIE

665307 · S, M, L

DESCRIPTION:

Double layer merino beanie for winter use. The knitted fabric has a double layer structure with an inner layer of polypropylene that efficiently wicks moisture from your skin and an external heat-binding layer of merino wool that has gone through SuperWash and anti-moth treatments.

FEATURES AND TECHNOLOGIES:

- Flat seams



Black (90)

LYNX X SVALA MERINO ACTIVE SOCKS

667117 • S, M, L, XL

DESCRIPTION:

Warm Merino Socks for Active riding and varying conditions.

The soft Merino knit keeps the feet dry and warm. Socks stay odorless and fresh for longer

FEATURES AND TECHNOLOGIES:

Elastic structure of cuff keeps socks in place. Seamless foot prevents abrasion



Grey (09), Red (30)

LYNX X SVALA MERINO URBAN BEANIE

665308 • S, M, L

DESCRIPTION:

Extra fine Merino beanie, equally at home in the city, the forest or whatever the temperature or time of year. There is no prickliness or itching under this beanie there is no hair itching thanks to the natural properties of Merino wool.

FEATURES AND TECHNOLOGIES:

- Fold over cuff







Autumn Red (14), Fire Red (06)

NEW

LYNX RACE SNOWCROSS JACKET

650154 • XS, S, M, L, XL, 2XL

DESCRIPTION:

Racing look shell.

FEATURES AND TECHNOLOGIES:

- Watertight zippers throughout.
- 2 large pockets at front.
- Front and rear zippered vent

PERFORMANCE







WATERPROOFNESS

BREATHABILITY WARMTH NON-INSULATED





Autumn Red (14), Fire Red (06)

LYNX RACE JERSEY

660051 • S, M, L, XL, 2XL, 3XL

DESCRIPTION:

• Semi-fitted V-neck jersey.

FEATURES AND TECHNOLOGIES:

- 100% Polyester.
- · Quick-dry fabric.
- · Antibacterial, moisturewicking fabric.
- · Sublimated print.
- Rib at collar and cuffs.
- Underarm gusset for ease of movements.
- · Jersey longer at back to easily enter it in riding pants.





Autumn Red (14), Fire Red (06)

NEW

LYNX RACE SNOWCROSS PANTS

651142 • XS, S, M, L, XL, 2XL

DESCRIPTION:

• Shell pants with a LYNX racing look.

FEATURES AND TECHNOLOGIES:

- 85% Polyester, 13% Nylon, 2% aramid fiber
- · Reinforcement fabric at inseam and high wear areas.
- Higher back and lower front shape for optimal comfort.
- Pre-shaped knees.
- Extra grip stripes added to seating area.
- D-rings at crotch and at waist.

PERFORMANCE







WATERPROOFNESS

BREATHABILITY WARMTH NON-INSULATED



Mixed Color (18)

LYNX WARM-UP JACKET

652020 • Onesize

DESCRIPTION:

- Warm coat to wear over.
- Use by the Lynx racing team members.

- One size
- Fixed hood and spacious pockets on both sides.
- Lynx Racing spirited design



The original Lynx Active range sees you through off-season, dialing up the technical details that keep your engine running all year round. You will stay comfortable and protected from the top of

the mountain down to the trails and in different activities. From jerseys to keep you dry and prevent overheating to lightweight, breathable and waterproof outerwear, you are ready to go!

ACTIVE



NEW

LYNX ACTIVE PERFORMANCE LS

660052 • S, M, L, XL, 2XL, 3XL

DESCRIPTION:

• Durable long sleeves Performance T-Shirt.

- 86% Coconut Polyester, 16% Spandex.
- Relax fit.
- · Raglan sleeve.
- Moisture-wicking, to stay dry and comfortable.
- Naturally anti-odor.
- · Antimicrobial.
- UV protection.
- Thumb hole at sleeves.
- Heat transfer Lynx Active logo



Black (90), Grey (09)

LYNX ACTIVE JACKET

650148 • XS, S, M, L, XL, 2XL, 3XL

DESCRIPTION AND TERRAIN:

• Lynx Active jacket is lightweight, waterproopf and breathable jacket for all-purpose use, for example cycling, hiking and trail running.

FEATURES AND TECHNOLOGIES:

- •Long-lasting weather protection
- •Waterproof & breathable
- •Cycling specific fit
- •Back and underarm ventilation with mesh inserts
- •Hand pocket for easy access (jacket can be packed into pocket)
- •Reflective prints for visibility



Red (30), Blue (80)

LYNX ACTIVE JERSEY LS

660032 • XS, S, M, L, XL, 2XL, 3XL

DESCRIPTION:

Lynx Active Jersey long sleeve shirt will keep you comfortable and protected from the top of the mountain down to the trails and in different activities. Comfortable, technical fabric keeps you dry and prevents from overheating.

FEATURES AND TECHNOLOGIES:

Comfortable, technical fabric Perfect riding fit Technical collar construction Mesh provides high ventilation Longer back for perfect coverage



Black (90), Grey (09)

LYNX ACTIVE PANTS

651136 • XS, S, M, L, XL, 2XL, 3XL

DESCRIPTION AND TERRAIN:

Lynx Active pants for all-purpose use, for example cycling, hiking and trail running. These performance pants provide comfort when pedalling with light weight stretch fabric and many technical features. Pants for ultimate comfort when riding downhill and trail.

FEATURES AND TECHNOLOGIES:

- •Dirt and water-repellent, breathable
- •Strech softshell fabric with elastic panels
- •Pre-shaped fit for optimal ride comfort and use with knee pads
- Tapered fitting
- Hand pockets with zippers
- •Zipped security pocket on leg
- •Full lenght side zippers to be used for ventilation also
- ·Lynx logo details



Red (30), Blue (80)

LYNX ACTIVE JERSEY T-SHIRT

660036 • XS, S, M, L, XL, 2XL, 3XL

DESCRIPTION:

Lynx Active Jersey T- shirt will keep you comfortable and protected from the top of the mountain down to the trails and in different activities. Comfortable, technical fabric keeps you dry and prevents from overheating.

FEATURES AND TECHNOLOGIES:

Comfotable, technical fabric Perfect riding fit Technical collar construction Mesh provides high ventilation Longer back for perfect coverage



Army Green (77), Grey (09)

LYNX ACTIVE OPS

650133 • XS, S, M, L, XL, 2XL, 3XL

Extremely light multiuse riding suit which is workable in many outdoor activities, environments and conditions. Modify the onepiece with unique bottom leg zip offs, adjustable to biking shorts!

FEATURES AND TECHNOLOGIES:

- 100% waterproof & windproof, optimally breathable Sympatex material.
- Cordura reinforcement fabric on high wear areas; seat, inside leg and hem
- · All seams sealed
- · Waterproof YKK zippers
- Detachable bottom legs with zippers (can be adjusted to biking shorts)
- Preshaped knees and elbows
- Adjustable cuffs with velcro tab
- Front and back ventilation openings with mesh
- Thigh ventilation
- · Reflective weldings
- Adjustable bottom legs & waist velcro system
- Stretch fabric panel at lower back to ease the movement



Grey (09)

LYNX ACTIVE CAP

665287 • Onesize

DESCRIPTION:

Light weight cap for off-season activities.

FEATURES AND TECHNOLOGIES:

-

ADVEX HELMET

KEY BENEFITS



HEATED AND NON HEATED



HIGH AIRFLOW



DOT AND ECE CERTIFIED

USAGE

ACTIVE TRAIL RIDERS

VARYING WEATHER

PRODUCT PERFORMANCE



WARMTH



AIRFLOW



LIGHTWEIGHT

GRAPHICS

BRP Branded



Lynx Branded





Full electric

Standard



ADVEX HELMET KEY TECHNOLOGIES



WHY CHOOSE THE ADVEX?

Think of the convenience of a modular helmet with all the features of a full face Helmet. A perfect helmet for more active trail riders, you can control your air intake, and always ride fog free due to the hot air exhaust. Not only does this helmet have noise cancelling pads, back light a heated sun visor garage and removable peak but it ALSO comes comms ready and flashlight ready!



NEW

Fire Red (06)

LYNX ADVEX SPORT RADIANT HELMET (DOT/ECE)

664071 • XS, S, M, L, XL, 2XL, 3XL

DESCRIPTION:

Lynx ADVEX Sport Radiant Helmet (DOT/ECE) with M-FORGE Composite shell.

FEATURES AND TECHNOLOGIES:

- 4-year limited warranty.
- Lightweight M-FORGE® Composite shell
- Innovative and safe full face access opening
- Adjustable and easily removable peak
- Amplified heated visor visor with pivot contact system with integrated adjustable vent
- Sun visor heated chamber.
- eLinQ rear magnet connector.
- Lightweight battery-less rear LED light for added rider safety.
- Retractable amber sun visor for best vision in snow conditions.
- Prescription eyeglasses friendly.
- Adjustable humidity extractor vents.

NEW

Black (90), Orange (12), White (01)

ADVEX SPORT RADIANT HELMET 929081, 929126, 929130 • XS, S, M, L, XL, 2XL, 3XL

DESCRIPTION:

ADVEX Sport Radiant Helmet (DOT/ECE) with M-FORGE Composite shell.

- Optional VIBE Mesh made for winter integrated communication system, with never lose power feature when plugged in
- Neck skirt to reduce air intrusion.
- Humidity control with breathguard mask system
- Operate all features with gloved hands.
- 2 shell sizes and 4 EPS size for better fit and comfort.
- Ratcheting quick-release chin strap.
- Recyclable helmet shell for minimal environmental impact.
- · Aerodynamic shape to reduce neck fatigue.
- 1895 g ± for size large.
- 1965 g ± for size large with peak
- D.O.T. and ECE 2206 certified





NEW

Autumn Red (14)

LYNX ADVEX SPORT HELMET (DOT/ECE)

664070 • XS, S, M, L, XL, 2XL, 3XL

DESCRIPTION:

Lynx ADVEX Sport Helmet (DOT/ECE) with M-FORGE Composite shell

FEATURES AND TECHNOLOGIES:

- 4-year limited warranty.
- Lightweight M-FORGE® Composite shell
- Innovative and safe full facae acces opening
- Adjustable and easily removeable peak
- Dual lens anti-fog visor with integrated adjustable vent
- Retractable amber sun visor for best vision in snow conditions.
- Prescription eyeglasses friendly.
- Adjustable humidity extractor vents.
- NCS System: Reduces noise
- Optional side LED utility light.
- Optional VIBE Mesh made for winter integrated communication system

NEW

Black (90), Orange (12), White (01)

ADVEX SPORT HELMET929079 929125 929129 • XS, S, M, L, XL, 2XL, 3XL

DESCRIPTION:

Advex Sport Helmet (DOT/ECE) with M-FORGE Composite shell.

- Neck skirt to reduce air intrusion.
- Humidity control with breathguard mask system
- Operate all features with gloved hands.
- 2 shell sizes and 4 EPS size for better fit and comfort.
- Ratcheting quick-release chin strap.
- Recyclable helmet shell for minimal environmental impact.
- Aerodynamic shape to reduce neck fatigue.
- 1825 g ± for size large.
- ullet 1895 g \pm for size large with peak
- D.O.T. and ECE 2206 certified



NEW COMMUNICATION SYSTEM VIBE BY BRP!

NEW COMMUNICATION SYSTEM BUILT TO INTEGRATE SEAMLESSLY INTO THE ADVEX HELMET.



An extension of the vehicle, our comm system built in partnership with Sena for BRP. It fully integrates into the new Advex AND you can ride worry free as the system is fueled by the eLinQ system so, no matter how cold it is... you can chat, listen and ride all day long in comfort. Choose to ride without an electric Advex? Not a problem with twice the standard comm system battery size you can ride up to 8hr in -18C.

VIBE COMMUNICATION SYSTEM KEY TECHNOLOGIES



ONE-CLICK-TO-CONNECT SIMPLICITY

COMM INTEGRATION

MAGNET EASY INSTALL

UNLIMITED TALK TIME THROUGH ELINQ

RAPID CHARGING, BATTERY LIFE 8HRS @ -18C

SOUND BY HARMAN KARDON

AN EXTENSION OF YOUR SLED

The comm system is now connected to the latest BRP hub handle bar system. Control the volume, skip through songs, and check out key info like battery status and mesh channel.



OPEN MESH INTERCOM: LIMITLESS



INTERCOM 2 KM / 1 MI



BLUETOOTH 5.1



MULTI-LANGUAGE VOICE COMMAND



GROUP MESH INTERCOM:



ADVANCED NOISE CONTROL™



NEW Matte Black (93)

VIBE COMMUNICATION SYSTEM BY BRP

929086 • Onesize

- VIBE Bluetooth Comm System with superior audio quality for the Advex helmet.
- Sound by harman/kardon®
- Mesh 2.0: Robust reliability compatible with all Sena Mesh devices.
- One-Click-to-Connect simplicity.
- Mesh Intercom[™] features superior audio quality.
- 2 antennas for 3km line of sigh range
- Multi-channel protocol in Open Mesh allows users to switch between 9 comm channels.
- Bluetooth® 5 enabled.
- Convenience of voice-activated digital assistant access ("Hey Google"/"Hey Siri").
- 30% faster Rapid-Charging.
- Glove-friendly interface.
- Compatible with all Advex helmets.
- Never run out of power when installed in Advex Radiant helmet version.

PYRA HELMET (DOT/ECE)

KEY BENEFITS



LIGHTWEIGHT AFFORDABLE





DOT AND ECE CERTIFIED

USAGE

DEEP SNOW, RACING

PRODUCT PERFORMANCE







WARMTH AI

AIRFLOW LIGHTWEIGHT



Energy reduction technology helps absorb the shock in the case of a fall from both direct and rotational impacts.





929041 • XS, S, M, L, XL, 2XL, 3XL

DESCRIPTION:

 Pyra Helmet (DOT/ECE) with plastic Composite shell.

FEATURES AND TECHNOLOGIES:

- 4-year limited warranty.
- Advanced plastic composite shell with rotational impact absorbing system (ERT).
- Adjustable peak system.
- Removable wind deflector
- Front and rear hi-max air vent system to maximize cooling.
- Removable, washable and replaceable moisture-wicking liner.
- Lightweight double-D chin strap.
- Weight: ±1310 grams for size Large
- DOT/ECE 2206 certified.



929041 Yellow (10)



929041 Red (30)



929041 Indigo Blue (82)



929041 Charcoal Grey (07)



929041 Grey (09)

OXYGEN CARBON HELMET (DOT)

929028 • XS, S, M, L, XL, 2XL, 3XL

DESCRIPTION:

Oxygen Carbon Helmet with M-FORGE carbon composite shell.

- 4-year limited warranty.
- Lightweight CARBON M-FORGE® Composite shell
- Sun visor heated chamber.
- Amplified heated visor with pivot contact system.
- Retractable amber sun visor.
- Prescription eyeglasses friendly.
- Adjustable humidity extractor vents.

- Unobstructed panoramic field of vision for an incredible mask-less riding experience.
- Durable anti-fog and antiscratch coatings
- NCS System: Reduces noise
- Robust detents allow precise opening adjustments for airflow.
- Optional front LED utility light.
- Large neck skirt with vent.
- Rear removeable curtain
- Lightweight battery-less rear LED light for added rider safety.
- eLinQ rear magnet connector.
- Unique remote control with visor heat indicators.

- Offered with amber sun visor for best vision in snow conditions.
- Ready to receive communication system.
- Operate all features with gloved hands.
- 2 shell sizes for better fit and comfort.
- Ratcheting quickrelease chin strap.
- Recyclable helmet shell for minimal environmental impact.
- Aerodynamic shape to reduce neck fatigue.
- 1750 g ± for size large.
- D.O.T. certified



EXOME HELMET

KEY BENEFITS







FOG FREE



CERTIFIED DOT

USAGE

TRAIL

PRODUCT PERFORMANCE







WARMTH

AIRFI OW

V LIGHTWEIGHT

EXOME HELMET (DOT)

929035 • XS, S, M, L, XL, 2XL, 3XL **929074** • XS, S, M, L, XL, 2XL, 3XL

DESCRIPTION:

• Exome Helmet (DOT) with plastic Composite shell.

FEATURES AND TECHNOLOGIES:

- · 4-year limited warranty.
- · Advanced plastic composite shell
- Modular helmet
- Breath Evac fog-resistant mask system.
- Dual lens anti-fog visor.
- Offered with amber sun visor for best vision in snow conditions.
- 2 shell sizes for better fit and comfort.
- · Quick-release chin strap.
- · Eyeglasses ready.
- Includes 5 absorbent pads for the breath Evac mask
- D.O.T. certified

EXOME SPORT HELMET (DOT)

929036 • XS, S, M, L, XL, 2XL, 3XL

DESCRIPTION.

• Exome Sport Helmet (DOT) with plastic Composite shell.

FEATURES AND TECHNOLOGIES:

- · 4-year limited warranty.
- Advanced plastic composite shell
- Modular helmet
- Breath Evac fog-resistant mask system.
- · Removeable peak
- Dual lens anti-fog visor.
- Offered with amber sun visor for best vision in snow conditions.
- 2 shell sizes for better fit and comfort.
- · Quick-release chin strap.
- · Eyeglasses ready.
- Includes 5 absorbent pads for the breath Evac mask
- · D.O.T. certified

EXOME SPORT RADIANT HELMET (DOT)

929037 • XS, S, M, L, XL, 2XL, 3XL

DESCRIPTION:

• Exome Sport Radiant Helmet (DOT) with plastic Composite shell.

FEATURES AND TECHNOLOGIES:

- · 4-year limited warranty.
- · Advanced plastic composite shell
- Modular helmet
- Breath Evac fog-resistant mask system.
- Removeable peak
- Dual lens Radiant electric heated anti-fog visor.
- Offered with amber sun visor for best vision in snow conditions.
- 2 shell sizes for better fit and comfort.
- · Quick-release chin strap.
- Eyeglasses ready.
- Includes 5 absorbent pads for the breath Evac mask
- D.O.T. certified

EXOME HELMET (DOT)



929035 Black (90)



929074 White (01)

AIRFLOW

The optimized mask system sucks out the moisture within your helmet for a fog free experience. The vents also allow for you to customize the air intake easily.

MODULARITY

This modular helmet makes it easy for you to talk, eat and ride without taking your helmet off! Open the visor, the chin and the interior mask to adapt to your ride.



EXOME SPORT HELMET (DOT)



929036 Yellow (10)



929036 Red (30)



929036 Indigo Blue (82)



929036 Charcoal Grey (07)



929036 Grey (09)

EXOME SPORT RADIANT HELMET (DOT)



929037 Yellow (10)



929037 Red (30)



929037 Indigo Blue (82)



929037 Charcoal Grey (07)



929037 Grey (09)







Black with Graphics (94)

LYNX RADIEN 2.0 RACE EDITION (DOT/ECE)

664056 • XS, S, M, L, XL, 2XL

DESCRIPTION:

The Lynx Radien snocross-style helmet delivers protection beyond typical helmet performance thanks to its advanced M-FORGE* Composite technology construction.

FEATURES AND TECHNOLOGIES:

- The ultimate helmet for lightweight protection and superior rider comfort.
- Double-D closure.
- Face Mask included.
- Soft interior lining material.

Red (30), Black (90), Royal Blue (83)

RADIEN 2.0 CROSS HELMET (DOT/ECE)

664055 • XS, S, M, L, XL, 2XL

DESCRIPTION:

The Lynx Radien snocross-style helmet delivers protection beyond typical helmet performance thanks to its advanced M-FORGE* Composite technology construction.

FEATURES AND TECHNOLOGIES:

- The ultimate helmet for lightweight protection and superior rider comfort.
- Fidlock closure system.
- Face Mask included.
- Soft interior lining material.



Black (90), Black with Graphics (94), Red (30), Royal Blue (83)

LYNX RADIEN CROSS HELMET PEAK

669165 · onesize

DESCRIPTION:

Replacement part.

FEATURES AND TECHNOLOGIES:



Grey (09)

LYNX RADIEN CHIN CURTAIN

669167 • Onesize

DESCRIPTION:

Soft interior lining material.

FEATURES AND TECHNOLOGIES:



Black (90)

LYNX RADIEN HELMET TEC MASK

669156 • M, L

DESCRIPTION:

FEATURES AND TECHNOLOGIES:

Replacement part.



Black (90)

LYNX RADIEN HELMET SPARE SCREW

KIT

669148 • Onesize

DESCRIPTION:

FEATURES AND TECHNOLOGIES:



Grey (09)

LYNX RADIEN CHEEK PADS

669166 • XS, S, M, L, XL, 2XL

DESCRIPTION:

Soft interior lining material.

www.m-forge.com



THE MATERIAL OF CHOICE FOR PREMIUM HELMETS

LIGHT. STRONG. SUSTAINABLE.



Lightweight



Excellent impact performance



Eco-friendly



As snowmobilers, we love the freedom our sleds bring us. It's addictive. And that's why we continue to add ways to find more of it in every ride.

eLinQ is an innovative solution that connects your heated gear and accessories to your snowmobile without adding more corded connections.

eLinQ combines your Lynx DESS tether into both a tether and a 12-volt accessory connection in one cord. A magnetic connector mounts to the sled next to the DESS post to provide the electric connection necessary to power any 12-volt accessory like heated shields, gloves, boots, and more.







FIDLOCK SYSTEM

with single-handed use and comfort, even with gloves, for innovative head protection. The magnetic, automatic closing mechanism makes fastening a helmet as easy as possible for users. The single handed use allows our helmet buckles for sports, work and other activities to be opened quickly and intuitively.



Black (90), Pink (36), Red (30), Charcoal Grey (07)

RADIEN 2.0 GOGGLES

669162 · onesize

DESCRIPTION:

Interchangeable lens technology gives you the option to change lenses out on your goggles. Having the option to easily swap lenses if the weather takes a turn means the option to customize your goggle for the most optimal visual experience!

Innovative magnetic quick-change lens system with 8 connection points. Anti-fog and anti-smudge coating and wide field of view, both horizontal and vertical. All radien lenses are UVA/UVB protected

FEATURES AND TECHNOLOGIES:

Double cylindrical mirror or grey lens placed in a nano-frame. Additional cylindrical clear lens for low light conditions and goggle pouch included in the package.
Lynx cypher Graphic design on the strap
One piece lens concept: noseguard integrated to the lens Innovative magnetic quickchange lens system 8 connection points, 16 magnets (placed in frame and lens)

- Wide field of view, both horizontal and vertical
- Anti-fog and anti-smudge coating



Clear (00), Fire Red (06), Gold (11), Green (70), Pink (36), Smoke (57), Yellow (10), Blue (80)

LYNX RADIEN 2.0 BLACK SPARE LENS (NOSEGUARD)

669152 • Onesize

DESCRIPTION:

Interchangeable lens technology gives you the option to change lenses out on your goggles. Having the option to easily swap lenses if the weather takes a turn means the option to customize your goggle for the most optimal visual experience

FEATURES AND TECHNOLOGIES:

Spare lenses with black frame (noseguard) for Lynx Radien 2.0 goggles. Available on different lens color. All radien lenses are UVA/UVB protected



Royal Blue (83), Mixed Color (18), Chrome (99), Gold (11)

RADIEN 2.0 SPECIAL EDITION GOGGLES

669160 • onesize

DESCRIPTION:

Interchangeable lens technology gives you the option to change lenses out on your goggles. Having the option to easily swap lenses if the weather takes a turn means the option to customize your goggle for the most optimal visual experience!

Innovative magnetic quick-change lens system with 8 connection points. Anti-fog and anti-smudge coating and wide field of view, both horizontal and vertical. All radien lenses are UVA/UVB protected

FEATURES AND TECHNOLOGIES:

Double cylindrical mirror or grey lens placed in a nano-frame. Additional cylindrical clear lens for low light conditions and goggle pouch included in the package. Lynx cypher Graphic design on the strap One piece lens concept: noseguard integrated to the lens Innovative magnetic quickchange lens system 8 connection points, 16 magnets (placed in frame and lens)

- Wide field of view, both horizontal and vertical
- Anti-fog and anti-smudge coating



Clear (00), Yellow (10)

RADIEN GOGGLES SPARE LENS (BLACK FRAME)

669142 • Onesize

DESCRIPTION:

Interchangeable lens technology gives you the option to change lenses out on your goggles. Having the option to easily swap lenses if the weather takes a turn means the option to customize your goggle for the most optimal visual experience

FEATURES AND TECHNOLOGIES:

Spare lenses with black frame (without noseguard) for Lynx Radien 2.0 goggles. Available on different lens color. All radien lenses are UVA/UVB protected

RADIEN INTERCHANGEABLE LENSES CUSTOMIZE YOUR GOGGLE EXPERIENCE!

Interchangeable lens technology gives you the option to change lenses out on your goggles. Having the option to easily swap lenses if the weather takes a turn means the option to customize your goggle for the most optimal visual experience!

HOW TO CHOOSE LENS COLORS?

On brighter days, a darker or mirror lens will help to protect your eyes more from the harsh reflections of the sun on the snow. Flat light conditions require a lens that will allow more light through so you can use all the available light to your advantage. Medium tint lenses are made to be adaptable to a variety of

conditions. Lightly tinted lenses allows as much light in as possible and provides you with enhanced contrast throughout those darker days and snowfall. Clear lenses also for snowfall and dark conditions.

All Radien lenses are UV (UVA/UVB) protected.



HANDWEAR



NEW

Black (90), Fire Red (06)

STAMINA EXPEDITION GLOVES

669051 • XS, S, M, L, XL, 2XL, 3XL

DESCRIPTION AND TERRAIN:

- Extra warm gloves for comfort in all riding conditions.
- Use for trail and deep snow riding.

FEATURES AND TECHNOLOGIES:

- Top hand: 200 g PrimaLoft® Gold Palm: 133g PrimaLoft® Gold.
- · Waterproof, windproof and breathable glove insert.
- Naturally moisture-wicking and antimicrobial wool blend lining.
- Leather palm and fingers with grip reinforcement.
- · Touch screen index finger.
- Nose wipe on thumb.



LYNX QUANTUM LITE GLOVES

666041 • XS, S, M, L, XL, 2XL, 3XL

DESCRIPTION:

Gloves for high-activity riding in warm conditions. Lightweight, windproof warmth, and ultimate breathability.

FEATURES AND TECHNOLOGIES:

- Genuine Goat leather palm with grip reinforcement
- Waterguard membrane.
- Adjustable Velcro tab at wrist.
- Reflective detailing.



Black (90), Fire Red (06)

STAMINA CLAW MITT

669052 • XS, S, M, L, XL, 2XL, 3XL

DESCRIPTION AND TERRAIN:

- Extra warm claw mitts for comfort in all riding conditions.
- Use for trail, crossover and adventure

FEATURES AND TECHNOLOGIES:

- · Waterproof, windproof and breathable glove insert.
- · Naturally moisture-wicking and antimicrobial wool blend lining.
- Leather palm and fingers with grip reinforcement.
- Touch screen index finger.
- Nose wipe on thumb.



Black (90)

LYNX QUANTUM 2.0 GLOVES STX

666044 • XS, S, M, L, XL, 2XL

DESCRIPTION AND TERRAIN:

Light and warm gloves for Deep snow riding.

FEATURES AND TECHNOLOGIES:

Sympatex insert with 100% waterproof, windproof and breathability. Full leather fingers and palm for perfect fit and feel.

2 layer Shell fabric with Sympatex insert. Thinsulate (40g) insulation. Micro Active lining.

Full leather fingers.

Powder Cuff, Wristband, Stopper system. Pull and penetrate loop.



Black with Graphics (94)

LYNX ACTIVE GLOVES

660047 • S, M, L, XL, 2XL, 3XL

DESCRIPTION:

A lightweight glove without insulation for warm weather riding or for hand protection during short stops. Perfect also for off-season activities.

FEATURES AND TECHNOLOGIES:



Black (90)

LYNX STAMINA 2.0 GLOVES

666045 · XS, S, M, L, XL, 2XL

DESCRIPTION AND TERRAIN:

Warm performance gloves for riding trail and off trail. These gloves with Sympatex insert and mid-weight insulation to keep you warm and dry in varying conditions.

FEATURES AND TECHNOLOGIES:

Waterproof and breathable gloves with durable shell material. Warm Primaloft insulation Pre-curved shape for optimal fit. Long, adjustable gauntlet. Hanging loops.





Black (90)

LYNX STAMINA MITTEN 666042 • XS, S, M, L, XL, 2XL

DESCRIPTION:

Classic Mitts for very cold conditions.

FEATURES AND TECHNOLOGIES:

- Leather palm with grip reinforcement.
- Waterproof, windproof and breathable glove insert.
- Antibacterial, stay-dry moisture
- management lining.
 Down-insulated on back of hand for superior warmth



Black (90)

LYNX SQUADRON MITTEN KIDS

666043 • 6-8, 10-12, 14-16

DESCRIPTION:

Classic kids Mitts for cold conditions.

- Waterproof and breathable membrane.
- Drawstring closure.
- Adjustable hook and loop web strap with slip keep.
- Micropolyester lining with Microban antimicrobial product protection.
 - Heat pack pocket built into inner mitt lining.
- Shell: Nylon, Polyurethane, Stretch Polyester
- Insulation: Top hand: 240 g Thermal Loft
- Palm: 140 g Thermal Loft

HEADWEAR



Black (90)

LYNX X SVALA HYBRID BALACLAVA

665304 • 2XS, XS, S, M, L, XL

DESCRIPTION:

Highly versatile Balaclava, that is ideal for winter use and variety of conditions and functions.

FEATURES AND TECHNOLOGIES:

- Hinged hood effectively protects the face from the cold.
- -Hood can be easily pull down out of the way, the head area folded back or pulled under the chin.
- The seam placement has been refined
- Constructed with comibination of materials all in the name of comfort.



Black (90)

LYNX X SVALA RACE BALACLAVA

665303 • 2XS, XS, S, M, L, XL

DESCRIPTION:

This shaped wind-protective helmet hood is ideal for racing and active riding.

FEATURES AND TECHNOLOGIES:

- Hood is windproof and breathable.
- Coolmax fabric breathes and transfers moisture away from the skin.
- Keeps its shape perfectly
- All seams are flat sewn for the comfort.



Black (90)

LYNX X SVALA BASE BALACLAVA

665305 • 2XS, XS, S, M, L, XL

DESCRIPTION:

This shaped wind-protective helmet hood is ideal for snowmobiling, whenever you're going. The forehead, ears, chin, neck and neck are all protected with our special windproof fabric that is both breathable and moisture-wicking. Coolmax fabric is used around the head and forehead to allow the skin to breath and wick moisture away.

FEATURES AND TECHNOLOGIES:

- Longer collar part protects neck/chin well.
- The balaclava keeps its shape and sits firmly in place without slipping down.



Black (90)

LYNX X SVALA TUNDRA BALACLAVA

665302 • 2XS, XS, S, M, L, XL

DESCRIPTION

The most protective hood in Windproof hood range, which allows you to get active even in the coldest conditions.

FEATURES AND TECHNOLOGIES:

- Coolmax fabric on top of head breathes and transports moisture.
- Wind and waterproof double layer special knit with warm fleece on the inside, neck and
- Longer collar part protects neck/chin well.
- All seams are flat sewn for comfortable to wear









NEW

Black (90), Fire Red (06), Heather Grey (27), Teal (74)

LYNX LANDING HAT

665309 • onesize

DESCRIPTION:

· Lifestyle hat with the Lynx logo.

FEATURES AND TECHNOLOGIES:

- 95% Acrylic, 4% Nylon, 1% Spandex.
- Foldover cuff





HEM

Blue (80), Orange (12)

LYNX KIDS BEANIE

665330 • onesize

DESCRIPTION:

Lifestyle hat for kids with Pom-Pom and woven Lynx logo.

FEATURES AND TECHNOLOGIES:

Knitted hat with micro fleece lining.



Coral (13), Heather Grey (27), Black (90)

LYNX SIGNATURE BEANIE

665301 · Onesize

DESCRIPTION:

Lifestyle hat with Pom-Pom and woven Lynx logo.

FEATURES AND TECHNOLOGIES:

Knitted hat with micro fleece lining.



Black (90), Autumn Red (14), Royal Blue (83)

LYNX REVERSIBLE BEANIE

665300 • Onesize

DESCRIPTION:

2 in 1 reversible beanie.

FEATURES AND TECHNOLOGIES:

Knit in Lynx logos.



Black (90)

NEW

LYNX STAMINA FUR HAT 665340 • S/M, L/XL

DESCRIPTION:

• Insulated hat for optimized warmth.

FEATURES AND TECHNOLOGIES:

- 4 way stretch softshell.
- Windproof fabric.
- Lined with frosted fake fur.
- Lynx synthetic patch.



NEW

Black (90), Fire Red (06)

LYNX PREMIUM FLAT CAP

665045 • onesize

DESCRIPTION:

- Flat cap with an embroidery at front.
- Perfect to wear everyday.

FEATURES AND TECHNOLOGIES:

- Black and Indigo Blue: 100% Cotton.
- White: 60% Cotton, 40% Polyester.
- Adjustable twill cap.
- Lynx Camo design



Red (30), Black (90)

LYNX SIGNATURE CAP

665297 • Onesize

DESCRIPTION:

Trendy Cap with Lynx Signature graphics.

FEATURES AND TECHNOLOGIES:



Black (90), Burgundy (35)

LYNX SIGNATURE CAP

665313 • onesize

DESCRIPTION:

- Cap with signature logo
- Perfect to wear everyday.

FEATURES AND TECHNOLOGIES:

- 100% Cotton.
- Plastic adjustment at back.
- Lynx embroidery logo at front.



Black (90)

"LIMITED EDITION" LYNX RIDER CAP

665298 • Onesize

DESCRIPTION:

Trendy Cap with Lynx limited edition graphics.

FEATURES AND TECHNOLOGIES:



Fire Red (06), Black (90)

LYNX RE CAP

665296 • Onesize

DESCRIPTION:

Cap with Lynx Racing spirit.



Black (90)

TEC+ ULTRA BOOTS 444258 • 5, 6, 7, 8, 9, 10, 11, 12, 13

DESCRIPTION:

 Tec + Ultra Boots with Tough abrasion resistant outer material and performant liner.

FEATURES AND TECHNOLOGIES:

- Tough abrasion resistant leather outer and textile.
- Sympatex breathable waterproof membrane.
- Performance liner that will provide warmth and added comfort by shaping to your foot.
- Limit of comfort temperature range: *TBD*-40°F to -58°F or -40°C to -50°C*.
- Rugged ultra-grip outsole design.
- Removable/inner liner.



Black (90)

TEC+ BOOTS

444253 • 5, 6, 7, 8, 9, 10, 11, 12, 13

DESCRIPTION:

• Tec + Boots with moisturewicking inner liner material.

FEATURES AND TECHNOLOGIES:

- Improved comfort and flex
- Removable insole.
- Unisex, smaller sizes added for ladies.
- Kevlar reinforced laces.
- 600 g PrimaLoft ECO FOOTWEAR insulation for maximum comfort.
- Leather outer layer incorporates HydroGuard[†] waterproof membrane.
- Tapered rear shape for better achilles and ankle support.
- Abrasion and impact resistant ice breaker toe piece.
- Aggressive, durable anti-slip outsole for running board traction.



Black (90)

TEC+ REC BOOTS

444240 • 5, 6, 7, 8, 9, 10, 11, 12, 13

DESCRIPTION

• Tec + Rec Boots with Tough abrasion resistant leather outer.

FEATURES AND TECHNOLOGIES:

- Tough abrasion resistant leather outer.
- Breathable waterproof membrane.
- Limit of comfort temperature range: -40°F to -58°F or -40°C to -50°C*.
- Rugged ultra-grip outsole design.
- Removable/inner liner.



Black (90)

LYNX JUNIOR BOOTS

667111 • 1, 2, 3, 4, 5, 6

DESCRIPTION:

Warm boots for kids and juniors

FEATURES AND TECHNOLOGIES:

- Unisex boots
- Waterproof
- Rubber outline
- 6mm thick removable liner
- Height: 12" (30.5 cm)
- Comfort-rated to -61°F (-52 °C)



Black (90)

LADIES' TEC+ REC BOOTS

444241 • 6, 7, 8, 9, 10

DECODIDEION

• Ladies' Tec + Rec boots with Tough abrasion resistant leather outer.

- Tough abrasion resistant leather outer.
- Breathable waterproof membrane.
- Limit of comfort temperature range: -40°F to -58°F or -40°C to -50°C*.
- Rugged ultra-grip outsole design.
- Removable/inner liner.

BY OGIO



Black (90)

LYNX ROLLER GEAR BAG BY OGIO

668116 • Onesize

FEATURES AND TECHNOLOGIES:

- Top zippered wet/dry pocket
- Large main compartment with easy access opening to all gear
- Large end boot pocket
- Fold out changing mat
- Telescoping pull handle
- Heavy duty SKID chassis with easy glide wheels
- Lynx and Ogio branded



LYNX DUFFLE BACKPACK BY OGIO

668119 • Onesize

- Large main compartment with U-shaped zipper for easy access
- 2 side pockets (Shoe storage and wet/dry area)
- 1 front pocket with mesh organizer areas
- Shoulder harness with built in grab handles
- Mesh water bottle holder

PREMIUM



Camo (37), Smoke (57)

NEW

LYNX PREMIUM PULLOVER HOODIE 659171 • S, M, L, XL, 2XL, 3XL

DESCRIPTION:

• Comfortable Premium Pullover hoodie.

FEATURES AND TECHNOLOGIES:

- 72% Cotton, 23% Polyester, 5% Spandex.
- One side brushed fleece.
- Handwarmer kangaroo pocket.
- 3D heat transfer Lynx logo.
- Rib at cuff and hem.
- Lynx Camo design



Beige (02), Smoke (57)

NEW

LYNX PREMIUM PULLOVER HOODIE W

659172 • XS, S, M, L, XL, 2XL, 3XL

DESCRIPTION:

• Comfortable Premium Pullover hoodie.

FEATURES AND TECHNOLOGIES:

- 72% Cotton, 23% Polyester, 5% Spandex.
- One side brushed fleece.
- Handwarmer kangaroo pocket.
- 3D embossed artwork at left chest.
- Rib at cuff and hem.
- Lynx Camo design



Black (90), Heather Grey (27)

NEW

LYNX PREMIUM ZIP-UP HOODIE

659170 • S, M, L, XL, 2XL, 3XL

DESCRIPTION:

• Semi-fitted hooded sweatshirt with zip-up.

FEATURES AND TECHNOLOGIES:

- 72% Cotton, 23% Polyester, 5% Spandex.
- One side brushed fleece.
- Handwarmer kangaroo pocket.
- Lynx artwork.
- 3D heat transfe Lynx logo at left chest.
- Rib at cuff and hem.



Charcoal Grey (07), Dark Navy (16)

NEW

LYNX PREMIUM SOLID FLANNEL SHIRT

660050 • S, M, L, XL, 2XL, 3XL

DESCRIPTION:

• Warm and comfortable Flannel shirt.

FEATURES AND TECHNOLOGIES:

- 4-hole plastic side engraved button.
- Corduroy inside stand collar.



Black (90), Heather Grey (27)

NEW

LYNX PREMIUM UNISEX T-SHIRT

662122 • XS, S, M, L, XL, 2XL

DESCRIPTION

• Technical, premium T-Shirt designed for everyday use.

- 90% Polyester, 10% Wool.
- Heat transferred Lynx symbol logo at front and Lynx slogan at center back.
- Lynx fold up label on bottom.

SPORTSWEAR

SIGNATURE



Charcoal Grey (07)

NEW

LYNX SIGNATURE TEDDY FLEECE JACKET

659160 • S, M, L, XL, 2XL, 3XL

DESCRIPTION AND TERRAIN:

- Sweatshirt.
- Use everyday and as a mid layer on trails.

FEATURES AND TECHNOLOGIES:

- 100% Polyester with anti-microbial.
- Heavy weight fleece for maximum warmth.
- · Adjusted fit.
- Lynx embroidery logo at front chest.
- Handwarmer kangaroo pockets.



Beige (02)

NEW

LYNX SIGNATURE TEDDY FLEECE JACKET W

659161 • XS, S, M, L, XL, 2XL

DESCRIPTION AND TERRAIN:

- Semi-fitted sweatshirt.
- Use everyday and as a mid layer on trails.

FEATURES AND TECHNOLOGIES:

- 100% Polyester with anti-microbial.
- Heavy weight fleece for maximum warmth.
- Adjusted fit.
- Lynx embroidery logo at front chest.
- Handwarmer kangaroo pockets.



Black (90), Navy (89)

NEW

LYNX SIGNATURE LS SHIRT

660055 • XS, S, M, L, XL, 2XL, 3XL

DESCRIPTION:

Long sleeve t-shirt with classic Lynx print.

FEATURES AND TECHNOLOGIES:

Crew neck long sleeves T-Shirt Lynx Graphic at Back



Deep Purple (42), Navy (89)

NEW

LYNX SIGNATURE LS SHIRT W

660056 • XS, S, M, L, 2XL

DESCRIPTION:

• Crew neck long sleeves T-Shirt.

FEATURES AND TECHNOLOGIES:

• Lynx Graphic at back



Navy (89), Smoke (57)

NEW

LYNX SIGNATURE ZIP-UP HOODIE

659164 • S, M, L, XL, 2XL, 3XL

DESCRIPTION:

• Semi-fitted hooded sweatshirt.

FEATURES AND TECHNOLOGIES:

- 60% Cotton, 40% Polyester.
- Lynx print at chest.
- Dropped sleeves.
- Rib on cuffs and hem.
- Drawstring hood.
- Handwarmer kangaroo pocket.



Deep Purple (42), Heather Grey (27)

NEW

LYNX SIGNATURE ZIP-UP HOODIE W

659165 • XS, S, M, L, XL, 2XL, 3XL

DESCRIPTION:

• Semi-fitted hooded sweatshirt.

- 60% Cotton, 40% Polyester,.
- Full zip.
- Split, inset kangaroo hand pocket.
- Rib on cuffs and hem.
- Drawstring hood.



Black (90), Heather Charcoal (29)

NEW

LYNX SIGNATURE CREW SWEATSHIRT 659173 • S, M, L, XL, 2XL, 3XL

DESCRIPTION:

• Signature sweatshirt with Lynx logo.

FEATURES AND TECHNOLOGIES:

- 60% Cotton, 40% Polyester.
- · Relaxed fit.
- Dropped, set-in sleeves.
- Rib on collar, cuffs and hem.
- Printed Lynx logo



Black (90), Smoke (57)

NEW

LYNX SIGNATURE "GRAPHICS" **T-SHIRT**

662121 • S, M, L, XL, 2XL, 3XL

DESCRIPTION:

• Casual T-Shirt for everyday wear.

FEATURES AND TECHNOLOGIES:

- 100% Cotton.
- Squared artwork at center front.



Black (90), Dark Navy (16), Smoke (57)

NEW

LYNX SIGNATURE T-SHIRT

662120 • S, M, L, XL, 2XL, 3XL

DESCRIPTION:

• Casual T-Shirt for everyday wear.

FEATURES AND TECHNOLOGIES:

- 100% Cotton.
- Lynx artwork at center front.



Black (90)

LYNX SIGNATURE KNIT

660039 • S, M, L, XL, 2XL, 3XL

DESCRIPTION:

Lynx heritage spirited knit for casual days.

FEATURES AND TECHNOLOGIES:

Round neckline Rib hem and cuffs Lynx heritage patch on chest



Black (90), Heather Charcoal (29)

LYNX SIGNATURE LS SHIRT

660038 • XS, S, M, L, XL, 2XL, 3XL

DESCRIPTION:

Long sleeve t-shirt with classic Lynx print.

FEATURES AND TECHNOLOGIES:

Crew neck long sleeves T-Shirt Graphic at front



Black (90), Heather Charcoal (29)

LYNX SIGNATURE LS SHIRT W

660037 • XS, S, M, L, XL, 2XL

DESCRIPTION:

Long sleeve t-shirt for ladies with classic Lynx print.

FEATURES AND TECHNOLOGIES:

Crew neck long sleeves T-Shirt Graphic at front



Fire Red (06), Heather Charcoal (29), Indigo Blue (82)

NEW

LYNX RE MICRO-FLEECE

659163 • S, M, L, XL, 2XL, 3XL

DESCRIPTION

• Mid weight microfleece excellent for warmth as a second layer.

FEATURES AND TECHNOLOGIES:

- Moisture-wicking fabric.
- Zippered hand pockets.
- Lynx Racing graphics and logos



Black (90), Charcoal Grey (07), Fire Red (06)

NEW

LYNX RE ZIP-UP

659162 • S, M, L, XL, 2XL, 3XL

DESCRIPTION:

• Heavy weight fleece for maximum warmth.

FEATURES AND TECHNOLOGIES:

- 96% Polyester, 4% Spandex.
- · Adjusted fit.
- 2 side pockets.
- Thumb hole.
- Lynx Racing logos



Fire Red (06), Indigo Blue (82)

NEW

LYNX RE FLEECE JACKET JUNIOR

661020 • 5-6, 7-8, 10-12, 14-16

DESCRIPTION:

• Mid weight microfleece excellent for warmth as a second layer.

FEATURES AND TECHNOLOGIES:

- Moisture-wicking fabric
- 2 hand pockets
- Lynx Racing graphics and logos



Black (90), Smoke (57)

NEW

LYNX RE T-SHIRT

662123 • S, M, L, XL, 2XL, 3XL

DESCRIPTION:

• Casual T-Shirt for everyday wear.

FEATURES AND TECHNOLOGIES:

- 100% Cotton.
- Lynx artwork at center front.



Black (90), Charcoal Grey (07)

LYNX RE FLEECE JACKET

659142 • XS, S, M, L, XL, 2XL, 3XL

DESCRIPTION:

Mid weight microfleece excellent for warmth as a second layer.

FEATURES AND TECHNOLOGIES:

Moisture-wicking fabric. 2 zippered hand pockets. Large sponsors' logo prints on sleeves and shoulders.



"LIMITED EDITION" LYNX BEAST T-SHIRT

662097 • XS, S, M, L, XL, 2XL, 3XL

DESCRIPTION:

Trendy T-shirt with Lynx limited edition graphics.

FEATURES AND TECHNOLOGIES:



Black (90)

"LIMITED EDITION" LYNX RIDER T-SHIRT

662095 • XS, S, M, L, XL, 2XL, 3XL

DESCRIPTION:

Trendy T-shirt with Lynx limited edition graphics.

FEATURES AND TECHNOLOGIES:

_

HOW TO MEASURE

SIZING CHART

HEIGHT: without shoes, standing with heels and back against a wall.

HEAD: around your head, from the center of the forehead, above the ears and over the natural bump at the back of the head.

ARM LENGTH: let the hands hang down on the side in a slightly bent position. Measure from the center of the back of your neck, along the length of your arm, to the wrist.

CHEST: measure under your arm, around the fullest part of your chest.

WAIST: immediately below the lowest rib.

HIPS: across the fullest part of the seat.

INSEAM: without shoes, from crotch to the floor.

GLOVES: Measure palm width.

BOOTS: Foot lenght from heel to toe.

- For best results, have someone else take measurements.
- Measure body in underwear.
- Tape must be snug but not tight.
- If measurements fall between two sizes, order the larger size.

MEN'S										
	xxs	xs	S	М	L	XL	2XL	3XL	4XL	5XL
Chest		84 - 89	89 - 94	94 - 102	102 - 112	112 - 122	122 - 132	132 - 142	142 - 150	150 - 160
Waist		69 - 74	74 - 79	79 - 86	86 - 97	97 - 107	107 - 117	117 - 127	127 - 135	135 - 158
Hips (Seat)		84 - 89	89 - 94	94 - 102	102 - 112	112 - 122	122 - 132	132 - 142	142 - 150	150 - 173
Arm Length		76 - 79	79 - 81	81 - 84	84 - 86	86 - 89	89	89 - 91	91	91
Inseam		79 - 81	81	81	81	81	81	81 - 83	83 - 84	84

LADIES'								
	XXS	xs	s	М	L	XL	2XL	3XL
Chest		81 - 86	86 - 91	91 - 97	97 - 107	107 - 114	114 - 124	124 - 134
Waist		61 - 66	66 - 71	71 - 76	76 - 86	86 - 94	94 - 104	104 - 114
Hips (Seat)		86 - 91	91 - 97	97 - 102	102 - 112	112 - 119	119 - 132	132 - 140
Arm Length		79	79 - 81	81	81 - 84	84	84 - 86	86
Inseam		76	76	76	76	76	76	76

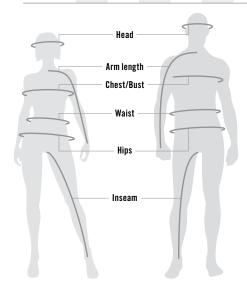
KIDS & T	KIDS & TEEN										
	2	3	4	5	6	7	8	10	12	14	16
Height	0.92	1	1	1.16	1.24	1.28	1.37	1.46	1.56	1.58	1.68
Chest	53	56	58	61	64	66	69	72	76	80	84
Waist	51	52	53	55	56	57	58	61	64	66	69
Hips (Seat)	53	56	58	61	64	66	69	72	76	80	84
Arm Length	39	43	47	51	55	58	62	72	76	80	84
Inseam	34	39	44	50	53	58	62	67	71	75	79

HELMET	HELMETS											
	xs	S	М	L	XL	2XL	3XL					
Men & Ladies												
Hat Size	65/8 - 63/4	6 ⁷ /8 - 7	71/8 - 71/4	73/8 - 71/2	75/8 - 73/4	77/8 - 8	81/8 - 81/4					
Head (cm)	53 - 54	55 - 56	57 - 58	59 - 60	61 - 62	63 - 64	65 - 66					
Junior		49 - 50	51 - 52	53 - 54								

GLOVES	Measure Palm Width									
	xs	s	М	L	XL	2XL	3XL			
Men										
cm	71/2	8	9	10	111/2	13	14			
Ladies										
cm	6	7	8	9	10	111/2	-			

SOCKS					
М	en	La	adies	Ki	ds
M	L	s	M	S/M	L/XL
6-91/2	10-13	4-8	81/2-12	91/2-121/2	13-3

воотѕ																				
	Men					Ladies					Kids									
	5	6	7	8	9	10	11	12	13	6	7	8	9	10	1	2	3	4	5	6
EU-Unisex Shoes Size	37	38	39.5	41	42	43	44.5	46	47	35.5	37	38	39.5	41	32	33	34	35.5	37	38
Foot (cm)	23	24	24.5	25.5	26.5	27	28	29	29.5	22	23	24	24.5	25.5	19.5	20.5	21.5	22	23	24



WHAT CODE REPRESENTS YOUR SIZE?

- 1 Find your size.
- 2 The corresponding code is
 THE CODE you use to complete
 the part number on your order.
 Example: 440 227_____90
 Size: M = code "**06**", Therefore
 440 227 **06** 90

SIZE	CODE	SIZE	CODE	SIZE	CODE
One Size	00	1	20	13	33
XXS	01	2	21	14	34
XS	02	3	22	16	35
S	04	4	23	3-4	79
М	06	5	24	5-6	52
L	09	6	25	6-8	48
XL	12	7	27	7-8	54
2XL	14	8	28	10-12	49
3XL	16	9	29	14-16	50
4XL	18	10	30	S/M	72
		11	31	M/L	91
		12	32	L/XL	73









CONTINUE THE JOURNEY AT BRPLYNX.COM



